

BOARD OF DIRECTORS REGULAR MEETING AGENDA AUGUST 13, 2010 (Second Friday of Each Month) *SANTA CRUZ CONFERENCE ROOM* *110 VERNON STREET* SANTA CRUZ, CALIFORNIA 9:30 A.M. — 11:00 A.M.

THE AGENDA PACKET FOR THE BOARD OF DIRECTORS MEETING CAN BE FOUND ONLINE AT <u>WWW.SCMTD.COM</u> OR AT SANTA CRUZ METRO'S ADMINISTRATIVE OFFICES LOCATED AT 110 VERNON STREET, IN SANTA CRUZ, CALIFORNIA

NOTE: THE BOARD CHAIR MAY TAKE ITEMS OUT OF ORDER

SECTION I: OPEN SESSION - 9:30 A.M.

- 1. ROLL CALL
- 2. ORAL AND WRITTEN COMMUNICATION TO THE BOARD OF DIRECTORS
- 3. LABOR ORGANIZATION COMMUNICATIONS
- 4. ADDITIONAL DOCUMENTATION TO SUPPORT EXISTING AGENDA ITEMS

CONSENT AGENDA

- 5-1. APPROVE PRELIMINARILY APPROVED CLAIMS FOR THE MONTH OF MAY 2010
- 5-2. ACCEPT AND FILE MONTHLY BUDGET STATUS REPORT FOR MAY 2010
- 5-3. CONSIDERATION OF TORT CLAIMS: REJECT THE CLAIM OF NESLY PACHECO, #10-0019; REJECT THE CLAIM OF JOE BLAIR, #10-0020; REJECT THE CLAIM OF JOSE NIETO JUAREZ, #10-0021; REJECT THE CLAIM OF MARIO DE LA GARZA, #10-0023
- 5-4. ACCEPT AND FILE THE METRO ADVISORY COMMITTEE (MAC) MINUTES OF FEBRUARY 17, 2010
- 5-5. ACCEPT AND FILE RIDERSHIP AND PERFORMANCE REPORT FOR MAY 2010
- 5-6. ACCEPT AND FILE HIGHWAY 17 STATUS REPORT FOR MAY 2010
- 5-7. ACCEPT AND FILE UNIVERSITY OF CALIFORNIA, SANTA CRUZ MONTHLY SERVICE REPORT FOR THE MONTH OF MAY 2010

- 5-8. ACCEPT AND FILE METROBASE PROJECT STATUS REPORT
- 5-9. APPROVE REGULAR BOARD MEETING MINUTES OF JUNE 11 AND 25, 2010
- 5-10. ACCEPT AND FILE MINUTES REFLECTING VOTING RESULTS FROM APPOINTEES TO THE SANTA CRUZ COUNTY REGIONAL TRANSPORTATION COMMISSION FOR THE MAY 2010 MEETING(S)
- 5-11. CONSIDER APPROVAL OF RECLASSIFICATION OF MECHANIC SERIES OF CLASS SPECIFICATIONS
- 5-12. CONSIDERATION OF AN AMENDMENT TO THE CONTRACT WITH MAINTSTAR INC. FOR ADDITIONAL PROGRAMMING REQUIREMENTS, ADDITIONAL ON-SITE TRAINING, AND ONSITE TECHNICAL SUPPORT DURING SYSTEM STARTUP FOR AN AMOUNT NOT TO EXCEED \$21,176
- 5-13. CONSIDERATION OF A RESOLUTION AUTHORIZING SUBMITTAL OF A REVISED TRANSPORTATION DEVELOPMENT ACT (TDA)/STATE TRANSIT ASSISTANCE (STA) CLAIM FOR FY11 STA FUNDS
- 5-14. CONSIDERATION OF DISPOSAL OF ASSETS
- 5-15. RATIFY PAYMENT MADE FOR ANNUAL RENEWAL OF PROPERTY INSURANCE COVERAGE FOR FY11
- 5-16. CONSIDERATION OF DESIGNATING METRO'S HUMAN RESOURCES MANAGER AS METRO'S OFFICIAL REPRESENTATIVE TO THE CALIFORNIA STATE ASSOCIATION OF COUNTIES (CSAC) EXCESS INSURANCE AUTHORITY (EIA), THE AUTHORITY
- 5-17. NOTICE OF ACTION TAKEN IN CLOSED SESSION: CLAIM OF KEENAN & ASSOCIATES, #10-0010; CLAIMS OF PHYLLIS DIAS, #10-0008 AND #10-0009
- 5-18. CONSIDERATION OF REVIEW OF METRO'S CONFLICT OF INTEREST CODE TO DETERMINE IF ANY PROPOSED AMENDMENTS ARE NECESSARY
- 5-19. CONSIDERATION OF AN AMENDMENT TO THE CONTRACT WITH WEST BAY BUILDERS, INC. EXTENDING THE CONTRACT EXPIRATION DATE FOR THE METROBASE MAINTENANCE BUILDING TO DECEMBER 31, 2010, WHILE MAINTAINING THE CONSTRUCTION COMPLETION DATE OF AUGUST 30, 2009
- 5-20. CONSIDERATION OF AN AMENDMENT TO THE CONTRACT OF RNL DESIGN, INC. IN THE AMOUNT OF \$12,228.00 FOR ENGINEERING SERVICES REQUESTED BY WEST BAY BUILDERS AND A DEDUCTIVE CHANGE ORDER TO WESTBAY BUILDERS CONTRACT IN THE AMOUNT OF \$12,228.00 FOR THE MAINTENANCE BUILDING COMPONENT OF THE METROBASE PROJECT

Regular Board Meeting Agenda August 13, 2010 Page 3

5-21. CONSIDERATION OF AMENDING CONTRACTS WITH CREATIVE BUS SALES, INC. FOR PURCHASE OF TWENTY-TWO RAISED-TOP PARATRANSIT VANS AND FIVE PARATRANSIT MINI-VANS TO ADD A FIRE TRACE AUTOMATIC FIRE SUPPRESSION SYSTEM, SYNERGY SEAT COVERS AND A TDSS UNDER SEAT TIE DOWN RETRACTOR SYSTEM FOR A TOTAL ADDITIONAL AMOUNT NOT TO EXCEED \$122,540

REGULAR AGENDA

- 6. PRESENTATION OF EMPLOYEE LONGEVITY AWARDS Presented by: Vice Chair Robinson
- 7. CONSIDERATION OF ADOPTING METRO'S PROPOSED DISADVANTAGED BUSINESS ENTERPRISE (DBE) GOAL OF 2.12% FOR FEDERAL FISCAL YEAR 2011 (FFY11) AND THE METHODOLOGY USED TO SET THE GOAL Presented by: Margaret Gallagher, District Counsel
- 8. CONSIDERATION OF AUTHORIZING THE GENERAL MANAGER TO EXECUTE A CONTRACT FOR TRANSIT SERVICES WITH THE UNIVERSITY OF CALIFORNIA SANTA CRUZ

Presented by: Leslie R. White, General Manager

9. CONSIDERATION OF AUTHORIZING THE GENERAL MANAGER TO EXECUTE AN AMENDMENT TO EXTEND THE CURRENT CONTRACT FOR TRANSIT SERVICES WITH CABRILLO COLLEGE

Presented by: Leslie R. White, General Manager

10. ORAL ANNOUNCEMENT: THE NEXT REGULARLY SCHEDULED BOARD MEETING WILL BE HELD FRIDAY, AUGUST 27, 2010 AT 9:00 A.M. AT THE WATSONVILLE CITY COUNCIL CHAMBERS, 275 MAIN STREET, 4TH FLOOR, IN WATSONVILLE

Presented by: Vice Chair Robinson

- 11. REVIEW OF ITEMS TO BE DISCUSSED IN CLOSED SESSION: District Counsel
- ORAL AND WRITTEN COMMUNICATIONS REGARDING CLOSED SESSION

SECTION II: CLOSED SESSION

- CONFERENCE WITH LEGAL COUNSEL EXISTING LITIGATION (Pursuant to Government Code Section 54956.9)
 - a. Name of Case: Claim of Juana Raya
 - b. Name of Case: Carol Moore v. Santa Cruz Metropolitan Transit District

(Before the Workers' Compensation Appeals Board)

Regular Board Meeting Agenda August 13, 2010 Page 4

2. CONFERENCE WITH REAL PROPERTY NEGOTIATORS (Pursuant to Government Code Section 54956.8)

a. Property: 425 Front Street, Santa Cruz, CA

Negotiating parties: Leslie R. White, Tony Condotti

Suzanne Varco for Greyhound/Transportation Realty Income Partners L.P., Owner of 425 Front

Street

Under Negotiation: Price and Terms of Payment

3. CONFERENCE WITH LABOR NEGOTIATORS (Pursuant to Government Code Section 54957.6)

a. Agency Negotiators: Robyn Slater, Human Resources Manager,

Chief Spokesperson

Angela Aitken, Finance Manager & Acting Assistant

General Manager

1. Employee Organization: United Transportation Union (UTU), Local

23, Fixed Route Division

SECTION III: RECONVENE TO OPEN SESSION

13. REPORT OF CLOSED SESSION

ADJOURN

NOTICE TO PUBLIC

Members of the public may address the Board of Directors on a topic not on the agenda but within the jurisdiction of the Board of Directors or on the consent agenda by approaching the Board during consideration of Agenda Item #2 "Oral and Written Communications", under Section I. Presentations will be limited in time in accordance with District Resolution 69-2-1.

When addressing the Board, the individual may, but is not required to, provide his/her name and address in an audible tone for the record.

Members of the public may address the Board of Directors on a topic on the agenda by approaching the Board immediately after presentation of the staff report but before the Board of Directors' deliberation on the topic to be addressed. Presentations will be limited in time in accordance with District Resolution 69-2-1.

Santa Cruz METRO does not discriminate on the basis of disability. The Santa Cruz Conference Room is located in an accessible facility. Any person who requires an accommodation or an auxiliary aid or service to participate in the meeting, please contact Tony Tapiz at 831-426-6080 as soon as possible in advance of the Board of Directors meeting. Hearing impaired individuals should call 711 for assistance in contacting Santa Cruz METRO regarding special requirements to participate in the Board meeting.

:35
07
/10
/08
90
DATE

SANTA CRUZ METROPOLITAN TRANSIT DISTRICT CHECK JOURNAL DETAIL BY CHECK NUMBER ALL CHECKS FOR ACCOUNTS PAYABLE

PAGE

WINDOWS CORREST CORPUS				ALL CHECKS FOR ACCOUNTS PAYABLE	'S PAYAE	田田田田田田田田田田田田田田田田田田田田田田田田田田田田田田田田田田田田田田田	DATE:	05/01/10 THRU 05/31/10
951 05/03/10 0686.00 0020896 AA AUTO COLLISION CENTER 35544 OUT FRR REV VEH PARTY CALL STRONG	CHECK NUMBER		1 1	VENDOR	VENDOR TYPE	TRANS. NUMBER	TRANSACTION DESCRIPTION	1 1
991 05/03/10 10.00 00.00	5915	5/03/1	86.00 00287	AA AUTO COLLISION CENTER ADVANCED MECHANICAL SERVICES	7	33544 33491	OUT RPR REV VEH/PT BACKFLOW TEST	686.00
992 05 (05 (03) 10	5917 5918	5/03/1 5/03/1	0.81 00282 0.46 294	ALLIED ELECIRONICS ANDY'S AUTO SUPPLY	0	33496		30.81 10.46
9520 05/03/10 656.00 002189 BUSY & ROUINNENT 7 35548 FTA AREA WORKEROLD 59520 05/03/10 656.00 002189 BUSY & ROUINNENT 7 35548 APR 10 BOD WITGS 9523 05/03/10 124.51 002899 BUSY & ROUINNENT 7 35543 APR 10 BOD WITGS 9523 05/03/10 130.31 172 00000 BUSY CHILLY INC. 35459 APR 10 BOD WITGS 9524 05/03/10 130.31 172 00000 BUSY CHILLY INC. 35450 APR 10 BOD WITGS 9524 05/03/10 124.51 0000 BALTHLER BUSSS WARKTOWN INC. 35450 APR 10 BOD WITGS 9524 05/03/10 124.51 0000 BALTHLER BUSSS WARKTOWN INC. 35450 APR 10 BOD WITGS 9524 05/03/10 124.51 0000 BALTHLER BUSSS WARKTOWN INC. 35450 APR 10 BENTAL APPRICATION INC. 35450 APR 11 APR 1	5919	5/03/1	,547.50 247	AUTOMATIC DOOR SYSTEMS, INC.		33526	INSTALL AUTO DOOR/VN	4,547.50
992 05/03/10 100.00 80.08 BHUSTHELL DENER TO 100.00 80.08 CENTRAL WINCE PATENTY THE	5920	5/03/1	28.89 E64	BEATTY, TOVE		33548	CAL ACT CONFERENCE FTA/ARRA WORKSHOP	103.71
29.2 05/03/10 10.0 08.10 08.0 08.0 08.0 08.0 08.0 0	5921	5/03/1	5.08 00218	BUS & EQUIPMENT	ı	33459	REV VEH PARTS/PT	636.08
9524 05/03/10 130.7172 CENTRAL WELDER'S SUPPLY, INC. 33421 IACH VOHE PARTS/FLT 75282 05/03/10 10.00 8014 CITY OF SCOTTS VALLEY 33421 IACH 1/11-3/16/10 SYTC 5926 05/03/10 16.627.c1 001124 CITEM PRINGES N. AMERICA INC. 33442 IACH 10 BOD MYGS 5928 05/03/10 35.39 001000 DAILALER BURGES N. AMERICA INC. 33449 IACH 10 BOD MYGS 5928 05/03/10 35.08 10.00 DAILALER BURGES N. AMERICA INC. 33446 MAY 10 DBITTAL PLAN 335.00 05/03/10 7.544.37 085 DECAM & SON TIRE, INC. 33446 MAY 10 DBITTAL PLAN 33466 MAY 10 DBITTAL PLAN 33466 MAY 10 DBITTAL PLAN 5928 05/03/10 1.436.40 001329 DDC AUTO LLC 33483 APR TIRES & TUBES/FLT 33483 APR TIRES & TUBES/FLT 33484 APR T	5922 5923	5/03/1 5/03/1	0.00 B018 4.51 00289	BUSTICHI, DENE CEB		33514 33563	10 BOD MTGS IVIL WRIT 4TH	100.00 124.51
9925 05/03/10 100.00 00.0	5924	5/03/1	0.87 172	AL WELDER'S SUPPLY,		33471		130.87
592 05/03/10 18,627.61 001124 CLEAN ENERGY 3448 LNC 3448 LNC 4/14/10 18/02/10 18,627.61 001124 CLEAN ENERGY 3448 LNC 4/14/10 18/18/10 18/02/10 18/0	5925 5926	5/03/1 5/03/1	0 / 0	OF SCOTTS		33421 33523	1/15-3/15/10 SVTC APR 10 BOD MTGS	50.70 100.00
993 05/03/10 36.188.02 DAIMLER BUSES N. AMERICA INC. 33429 LAG 1711/10 DEPETTAL PLAM 33546 MAY 10 DEPTTAL PLAM 33541 OF JOB DAIMLER BUSES N. AMERICA INC. 33476 APR TIRES & TUBES/PT 33470 AUTOBRA/PT 334	5927	5/03/1	8,627.61 00112	EN		33432	LNG 4/14/10	9,630.71
9520 05/03/10 36,138 02 000316 DELTRA DENTAL PLAN 93540 05/03/10 7,544.37 085 DELTRA DENTAL PLAN 93541 O5/03/10 7,544.37 085 DELTRA DENTAL PLAN 93540 05/03/10 7,544.37 085 DELTRA DENTAL PLAN 93540 O5/03/10 7,544.37 085 DELTRA DENTAL PLAN 93540 OFF TIRES & TUBES /PT 93470 APR TIRES & TUBES /PT 93480 APR TIRES & TUBES /PT 93490 AUT TRES & TUBES /PT	700B	5/03/1	7 39 0010	AMERICA		33489	LNG 4/11/10 REV VEH BARTS/FI.T	8, 996.90 35.30
5931 05/03/10 7,544.37 085 DIXON & SON TIRE, INC. 33476 APR TIRES & TUBES/PT 3447 APR TIRES & TUBES/PT 3447 APR TIRES & TUBES/PT 3448 APR TIRES & TU	5929	5/03/1	6,188.02 800	TO TOTAL		33546	MAY 10 DENTAL	36,188.02
5931 05/03/10 7,544.37 085 DIXON & SON TIME, INC. 33477 ARY THESE & TUBES/PT 33440 ARY THE ATTER THESE & TUBES/PT 33440 ARY THE ATTER THE ATTE	5930	5/03/1	29.32 001	OIL		33541	LUBE/FLT	29.32
33478 APR TIRES & TUBES/PT 34480 APR TIRES & TUBES/FT 34480 APR TIRES & TUB	593L	7/03/T	,544.37 U	& SON TIRE,		33476	TIRES &	16.00 242 87
33479 APR TIRES & TUBES/PT 3481 APR TIRES & TUBES/PT 3481 APR TIRES & TUBES/FT 3481 APR TIRES &						33478	TIRES &	1,212.17
33481 APR TIRES & TUBES/FL 33481 APR TIRES & TUBES/FL 33482 APR TIRES & TUBES/FL 33484 APR TIRES & TUBES/FL 33485 APR TIRES & TUBES/FL 33486 APR TIRES & TUBES/FL 33484 APR TIRES & TUBES/FL 33486 APR TIRES & TUBES/FL 33460 OUT RRR REV VEH/PT 33456 OUT RRR REV VEH/PT 33454 OUT RRR REV VEH/PT 33455 OUT RRR REV VEH/PT 33456 OUT						33479	TIRES &	226.87
3348 APR TIRES & TUBES/FL. 33481 APR TIRES & TUBES/FL. 33483 APR TIRES & TUBES/FL. 33484 APR TIRES & TUBES/FL. 33486 APR TIRES & TUBES/FL. 334						33480	TIRES &	1,338.60
33481 APR TIRES & TUBES/FL 33486 APR TIRES & TUB						33482	TIRES &	1,32,±
3484 APR TIRES & TUBES/FL 3486 APR TIRES TUBES/FL 3486 APR TIRES TUBES/FL 3486 APR TIRES TUBES/F						33483	TIRES &	362.82
5932 05/03/10						33484	TIRES &	33.00
5932 05/03/10						33485	TIRES &	612.41
5932 05/03/10						33486	TIRES &	7.34.18 958 87
33450 OUT RPR REV VEH/PT 33451 OUT RPR REV VEH/PT 33452 OUT RPR REV VEH/PT 33453 OUT RPR REV VEH/PT 33453 OUT RPR REV VEH/PT 33554 EMPLOY EXAMS 33556 EMPLOY EXAMS 33556 EMPLOY EXAMS 33559 EMPLOY EXAMS 33550 EMPLOY EXAMS 33	5932	5/03/1	,436.40	DOC AUTO LLC		33449	RPR REV	274.20
33451 OUT RPR REV VEH/PT 33452 OUT RPR REV VEH/PT 33452 OUT RPR REV VEH/PT 33452 OUT RPR REV VEH/PT 33554 EMPLOY EXAMS 33556 EMPLOY EXAMS 33557 EMPLOY EXAMS 33557 EMPLOY EXAMS 33558 EMPLOY EXAMS 33559 EMPLOY EXAMS 33559 EMPLOY EXAMS 33559 EMPLOY EXAMS 33550 EM						33450	RPR REV	71.57
33452 OUT RPR REV VEH/PT 33453 OUT RPR REV VEH/PT 33554 EMPLOY EXAMS 33556 EMPLOY EXAMS 33556 EMPLOY EXAMS 33559 EMPLOY EXAMS 33550 EMPLOY EXAMS 33551 EMPLOY EXAMS 33551 EMPLOY EXAMS 33551 EMPLOY EXAMS 33552 EMPLOY EXAMS 33551 EMPLOY EXAMS 3						33451	RPR REV	46.75
5933 05/03/10 285.00 916 DOCTORS ON DUTY . 3359 EMPLOY EXAMS 33556 EMPLOY EXAMS 33556 EMPLOY EXAMS 33557 EMPLOY EXAMS 33557 EMPLOY EXAMS 33559 EMPLOY EXAMS 33559 EMPLOY EXAMS 33559 EMPLOY EXAMS 33550 EMPLOY EXAMS 33551 EMPLOY EXAMS						33452	RPR REV	864.72
33555 EMPLOY EXAMS 33556 EMPLOY EXAMS 33557 EMPLOY EXAMS 33559 EMPLOY EXAMS 33561 EMPLOY EXAMS 33561 EMPLOY EXAMS 33561 EMPLOY EXAMS 33562 EMPLOY EXAMS 33562 EMPLOY EXAMS 33562 EMPLOY EXAMS 33563 EMPLOY EXAMS 33454 OUT RPR REV VEH/PT 33455 OUT RPR REV VEH/PT 33456 OUT RPR REV VEH/PT	5933	5/03/1	85.00 91	DOCTORS ON DITTY		33554		30.00
33556 EMPLOY EXAMS 33557 EMPLOY EXAMS 33558 EMPLOY EXAMS 33559 EMPLOY EXAMS 33559 EMPLOY EXAMS 33550 EMPLOY EXAMS 33451 OUT RPR REV VEH/PT 33455 OUT RPR REV VEH/PT 33455 OUT RPR REV VEH/PT 33455 DEPOSITION TRANSCRPT						33555		35.00
33557 EMPLOY EXAMS 33559 EMPLOY EXAMS 33559 EMPLOY EXAMS 33550 EMPLOY EXAMS 33561 EMPLOY EXAMS 33561 EMPLOY EXAMS 33562 EMPLOY EXAMS 33562 EMPLOY EXAMS 33431 OUT RPR REV VEH/PT 33454 OUT RPR REV VEH/PT 33455 OUT RPR REV VEH/PT						33556		30.00
33558 EMPLOY EXAMS 33569 EMPLOY EXAMS 33561 EMPLOY EXAMS 33561 EMPLOY EXAMS 33562 EMPLOY EXAMS 33562 EMPLOY EXAMS 33431 OUT RPR REV VEH/PT 33454 OUT RPR REV VEH/PT 33455 OUT RPR REV VEH/PT 33456 OUT RPR REV VEH/PT						33557		30.00
5934 05/03/10 337.00 002388 DOGHERRA'S 7 33454 DUT RPR REV VEH/PT 33454 OUT RPR REV VEH/PT 33455 OUT RPR REV VEH/PT 33552 DEPOSITION TRANSCRPT						33558		30.00
33561 EMPLOY EXAMS 33562 EMPLOY EXAMS 33562 EMPLOY EXAMS 33431 OUT RPR REV VEH/PT 33454 OUT RPR REV VEH/PT 33455 OUT RPR REV VEH/PT						33560		30.00
33562 EMPLOY EXAMS 5934 05/03/10 337.00 002388 DOGHERRA'S 7 33431 OUT RPR REV VEH/PT 33451 OUT RPR REV VEH/PT 33454 OUT RPR REV VEH/PT 33455 DEPOSITION TRANSCRPT						33561		30.00
5934 US/U3/10 33/.00 UUZ388 DUGHEKKA'S / 33430 OUT RPR KEV VEH/PT 33454 OUT RPR REV VEH/PT 33455 OUT RPR REV VEH/PT 33456 OUT RPR REV VEH/PT 33552 DEPOSITION TRANSCRPT	, ,	, ,	0		1	33562		35.00
3.3454 OUT REW VEH/PT 3.3455 OUT RPR REV VEH/PT 3.3456 OUT RPR REV VEH/PT 3.3456 OUT RPR REV VEH/PT 3.3552 DEPOSITION TRANSCRPT	5 % 5 4 4	1/60/6	3/.00 002	DOGHERRA S	_	33431	RPR REV	87.00
33456 OUT RPR REV VEH/PT 5935 05/03/10 758.10 R570 ESQUIRE 33552 DEPOSITION TRANSCRPT 7						33455	RPR REV	35.00
	5935	05/03/10	758.10 R570	ESQUIRE		33456 33552	OUT RPR REV VEH/PT DEPOSITION TRANSCRPT	61.00 758.10

Ë	BY
SANTA CRUZ METROPOLITAN	DETAIL
A CRUZ ME	CHECK JOURNAL
SANT	CHECK

07:35		SANTA CRUZ METROPOLITAN TRANSIT DISTRICT CHECK JOURNAL DETAIL BY CHECK NUMBER ALL CHECKS FOR ACCOUNTS PAYABLE	T DISTRICT NUMBER		Ωı
CHECK AMOUNT	 ECK VENDOR UNT	VENDOR VENDOR TYPE	OOR TRANS.	DAIE: CONTRACTION DESCRIPTION	05/01/10 THKU 05/31/10
930 150 1,112	.00 432 .00 002295 .83 117	EXPRESS EMPLOYMENT PROS FIRST ALARM GILLIG LLC	33512 33418 33470 33493	TEMP/FLT W/E 4/11 MAR 10 DISPATCH/PT REV VEH PARTS/FLT REV VEH PARTS/FLT	930.00 150.00 906.61 2.74
7 7 7 7 7 7 7 7 7 7 7 7 7 7 7 7 7 7 7 7	.74 001 .82 546 .00 B02	II REMOVAL, INC. EROCK COMPANY , RON	33494 33472 33441 33515	REV VEH PARTS/FLT REV VEH PARTS/FLT RPRS & MAINT/FAC APR 10 BOD MTGS	203.48 796.74 46.82 100.00
78,45 4	.00.00 B021 :53.30 001035 43.06 510A 50.00 B006 !55.99 215	HAGEN, DONALD N. HARRIS & ASSOCIATES HASLER, INC. HINKLE, MICHELLE IKON OFFICE SOLUTIONS	33516 33528 33423 33517	APR 10 BOD WTGS PROF SVCS 3/31 MB 5/1-5/31 RENTAL/PT APR 10 BOD WTGS 1/1-3/31/PT	78,453.30 43.06 43.06 50.00
œ	06.40 878	KELLY SERVICES, INC.	33429 33429 33460	S/13-4/10 MAINI/ADM TEMP/PT W/E 3/28 TEMP/PT W/E 4/4	143.30 89.60 716.80
12 10 4 4 k	84.38 167 24.00 852 200.00 001303 50.00 8025 51.00 8025 51.00 8025 51.01 8 01342	KEYSTON BROTHERS KINSLOW, DEBBIE LAW OFFICES OF MARIE F. SANG 7 MAINTSTAR MARTINEZ, EMILIO MCW ASSOCIATES, INC. MISSION INTRORM	33468 33547 33507 33417 33418 33420	PART 30D N 4P FI 2/10 30D N RPR,	184.38 235.82 124.00 15,000.00 50.00 428.14
(*	14 ΩΩ	MONITIES VALINES TO ANOTH	33501 33502 33502 33504 33506 33506	d A R R R R R R	0.81 8.19 3.27 176.19 69.85 67.85
ω , κ	5.00.0 5.00.0 5.00.0	NOMER OF THE STATE	3350 3350 3342 33435 33437	DMV (VT) FEE REV VEH PARTS/FLT REV VEH PARTS/FLT REV VEH PARTS/FLT REV VEH PARTS/FLT REV VEH PARTS/FLT	2,387.12 2,454.96 2,454.36
2,9	51.28 002721	NEXTEL COMMUNICATIONS	33415 3415 3416	-4/3/ -3/3/	1,493.07 1,458.21
m	75.45 043	PALACE ART & OFFICE SUPPLY	33460 33460 33460 334663 33464	OFFICE SUPPLY/IT OFFICE SUPPLY/FLT OFFICE SUPPLY/CS OFFICE SUPPLY/CS OFFICE SUPPLY/CS	141.75 13.75 3.16 4 4 4.87
L 4 L	00.00 B024 67.00 001149 55.15 001345		33466 33467 33533 33534 33519 33492 33490	CR OFFICE SUPPLY/CS CR OFFICE SUPPLY/ADM OFFICE SUPPLY/ADM APR 10 BOD MTGS EMERG RPR/WTC REV VEH PARTS/FLT	-7.22 -4.87 70.22 4.37 100.00 467.00 255.15
	.61 8	PRINT SHOP SANTA CRUZ	33527	RETURN ADD/VERNON	64.61

DATE: 05/01/10 THRU 05/31/10

TRANSACTION COMMENT 30.79 31.26 1.25.00 1.25.00 1.26.12 1.26.12 1.26.12 1.00.00 1.150.17 2,938.80 35.00 1,326.60 215.38 70.00 APR 10 BOD MTGS
APR 10 BOD MTGS
HAZ WASTE DISP
HAZ WASTE DISP
REV VEH PARTS/FLT
HEALTH PERM/1200B RV RPRS & MAINT/FAC RPRS & MAINT/FAC CR RPRS & MAINT/FAC OUT RPR REV VEH/PT FEB 10 A&E SVCS/VERN APR 10 LEG SVCS
OUT RPR REV VEH/PT
OUT RPR REV VEH/PT PUB MTG 4/23 SP INT FET OUT/FLT
REV VEH PARTS/FLT
MT BIEWLASKI
PC CARDS/ADMIN EMPLOY INCENTIVE EMPLOY EXAM/PT EMPLOY EXAM/PT EMPLOY EXAM/PT SVCS THRU 2/28 MB SVCS THRU 2/28 MB TEMP/FIN W/E 4/9 MCAFEE VIRUS SCAN REV VEH PARTS/FLT APR 10 BOD MTGS TEMP/RR W/E 4/9 3/16-4/13 GOLF 3/16-4/13 GOLF MAY MAINT/FLT SCCBA & WLSCC OIL/LUBE/FLT EMPLOY EXAM TRANSACTION DESCRIPTION MAY PAGERS TRANS. NUMBER 33474 3447 VENDOR TYPE 0 WESTERN STATES OIL CO., INC. WOMEN LAWYERS OF SANTA CRUZ CO ADVANCED NETWORK SYSTEMS AMERICAN MESSAGING SVCS, LLC SANTA CRUZ COUNTY
SANTA CRUZ MUNICIPAL UTILITIES ROBERT HALF MANAGMENT RESOURCE WALD, RUHNKE & DOST ARCHITECTS SALINAS VALLEY FORD SALES SANTA CRUZ AUTO PARTS, INC. SHAW / YODER / ANTWIH, INC UNITED PARCEL SERVICE VALLEY POWER SYSTEMS, INC ROBINSON, LYNN MARIE ROTKIN, MIKE TELEPATH CORPORATION TERRYBERRY CO., LLC SPECIALIZED AUTO AND VISION SERVICE PLAN VERIZON CALIFORNIA VERIZON WIRELESS RAY'S UPHOLSTERY RICON CORPORATION THANH N. VU MD VEST, DOUGLAS WEISS, AMY L. SAFETY-KLEEN STONE, MARK RNL DESIGN PROBUILD VENDOR B022 B015 001379 002805 001040 001165 001043 001239 682 001506 1,871.00 002700 1,314.84 079 120.00 001269 205.00 002094 32,330.82 904 2,500.00 002267 2,468.21 001232 28.48 007 1,619.78 002829 CHECK VENDOR 3,833.05 001098 002861 E072 37.05 107A 018 100.00 1 100.00 1 1,416.59 100.00 E 2,707.41 C 124.41 C 225.00 C 54.62 90.02 90.02 85.00 11,302.50 65,000.00 65 2,938.80 35.00 1,326.60 215.38 1,056.06 280.44 70.00 TNUOMA 05/03/10 35982 05/03/10 35983 05/03/10 35974 05/03/10 35975 05/03/10 35976 05/03/10 35977 05/03/10 35964 05/03/10 35968 05/03/10 CHECK DATE 35965 35966 35967 35969 35970 35971 35972 35973 35979 35980 35981 35978 NUMBER CHECK

DATE 06/08/10 07:35

PAGE

					DATE:	05/01/10 THRU 05/31/10
CHECK NUMBER	CHECK DATE	CHECK VENDOR AMOUNT	VENDOR NAME	VENDOR TRANS. TYPE NUMBER	TRANSACTION DESCRIPTION	TRANSACTION COMMENT AMOUNT
35994 35995	05/10/10 05/10/10	17,834.06 941 1,724.24 001D	ASSURANT EMPLOYEE BENEFITS AT&T	33625 33574 23574	MAY 10 LTD 3/19-4/18 PHONES 3/19-4/18 AMMIN FAY	17,834.06 1,708.26
35996	05/10/10	50,185.51 001276	BANK OF MARIN	33661 33661	CONST MB THRU 2/28	35,018.52
35997	05/10/10	160.00 E642	BEATTY, TOVE	33681 33681 33681		160.00 VOIDED -160.00 **WOTD
5998	05/10/10	000.	- w	7 33619	MAINT	774.00
((() () () () () () () () () ()	L		33621		774.00
35999	05/10/10 05/10/10	3,825.00 002627 425.00 841A	±		DISKEEPER ZOLO MAINI PUBLIC MEETING	3,825.00 425.00
6001	05/10/10	250.00 001113	CLARKE, SUSAN	7 33645 33646	4/15-4/21 BUS AUDIT 4/22-4/27 BUS AUDIT	125.00
36002	05/10/10	6,997.58 909	CLASSIC GRAPHICS	33564		6,997.58 10 551 85
		11		33598	LNG 4/20/10	8,808.87
6004 6005	05/10/10	. 51	COMERICA BANK	33647	WORK COMP FUND	43,125.51 56.79
36006	05/10/10	426.59 504	S WEST, INC.	33613	REV VEH PARTS/FLT	426.59
/ 009	07/07/50	58.93	DAIMLER BUSES N. AMERICA INC	33605	KEV VEH PARTS/FLT REV VEH PARTS/FLT	153.83
				33652	VEH PARTS/	264.90
36008	05/10/10	9,841,33,085	THE HALL SON THE	33653	REV VEH PARTS CR/FLT ADR TIRES & TIBES/FI.	-35.39 679 44
) 			33588	TIRES &	471.28
				33589	TIRES &	725.63
				33590	APR TIRES & TUBES/FL	1,885.11
				33592	TIRES &	1,769.52
				33593	TIRES &	1,464.58
				33594 33594	APR TIRES & TUBES/FL APR TIRES & THRES/FT.	958.87 435.63
36009	05/10/10	430.84 001329	DOC AUTO LLC	33585	RPR REV	107.46
6010	05/10/10	00 43	SOAG TWENSO, TOME SSEARCE	33586	OUT RPR REV VEH/PT TRMP/FLT W/F 4/18	323.38
	05/10/10	2,334.86 647	, 뜬	33610	REV VEH PARTS/FLT	2,334.86
6012	05/10/10	10.08 11	GILLIG LLC	33599	REV VEH PARTS/FLT	188.82 221.26
36013	5/10	70.33	GOVDELIVERY, INC.	33658	APR 10 EMAIL SUBSCRP	670.33
36014	05/10/10	.11 282	GRAINGER	33607	SAFETY SUPPLY/FLT	1,146.05
				33609	KFKS & MAINI/FAC SAFETY/REV VEH/FLT	468.36
36015	05/10/10	3,722.44 001745	HARTFORD LIFE AND ACCIDENT IN	INS 33624	MAY 10 LIFE/AD&D	3,722.44
6017	05/10/10	ι ω	SERVI	33643 33643 34343	DPS G	1,140.00
36018	05/10/10	1,494.71 167	KEYSTON BROTHERS	33622	REV VEH PARTS/FLT	593.50
36019	05/10/10	102.15 039	KINKO'S INC.	33656	REV VEH PARIS/FLI BIKES ON BUSES BROCH	102.15

Ŋ

05/31/10	COMMENT								
05/01/10 THRU (TRANSACTION (250.00 699.21 11,079.60 118.70 176.19	69.85 31.02 717.92 2.67 49.58	2,7.0 2,7.0 2,7.0 1,804.9 2,184.9 3,252.6 2,0	14,842.00 14,842.00 1,181.25 923.67 14.24	92.93 4,144.40 3,344.65 127.09 541.86 2,483.95	1,208.70 19,650.09 13.88 49.00 49.00 69.99	23.53 23.53 75.00 278.00 713.12 170.11 84.78	213.26 104.16 49.00 1,000.23 5,840.31 27.21 615.20 18,948.47 315,167.11
DATE:	TRANSACTION DESCRIPTION	V E E E E E E E E E E E E E E E E E E E	UNIF & LAUNDRY/FLT UNIF & LAUNDRY/PT REV VEH PARTS/FLT REV VEH PARTS/FLT REV VEH PARTS/FLT	VEH & M & M RPR/	APRIL MAINT/FAC 3/30-4/27 1200 RVR 3/30-4/27 1110 UB 3/30-4/27 1115 DUB 3/30-4/27 115 DUB 3/30-4/28 115 DUB	3/30-4/28 115 DUB 3/30-4/27 110 VERNON 3/30-4/27 1122 RVR 3/31-4/27 1122 RVR OFFICE SUPPLY/OPS TEMP/FIN W/E 4/16	TEMP/RR W/E 4/16 DIESEL 4/17/10 REV VEH PARTS/FLT DMV/VTT FEES REV VEH PARTS/FLT REV VEH PARTS/FLT REV VEH PARTS/FLT	VEH LIC M LIC SE LG RP L4/7 RPR	OUT RPR REV VEH/PT REV VEH PARTS/FLT DMV/VTT FEES REV VEH PARTS/FLT REV VEH PARTS/FLT FRT OUT/FLT REV VEH PARTS/FLT SOIL SURVEY 425 FRON CONST MB THRU 2/28
BLE	TRANS. NUMBER	33682 33612 33628 33581 33565	33567 33567 336168 33616 33616	338655 338655 33877 33877	3 3 3 3 3 3 3 3 3 3 3 3 3 3 3 3 3 3 3	33636 33637 336337 33642 33642	33631 33596 33650 33560 33570 33570	33333333333333333333333333333333333333	333684 333611 333611 333611 33603 33603 33603
JNTS PAYA	VENDOR TYPE	_	Q			JRCE	0	ES E	Ę
ALL CHECKS FOR ACCOUNTS PAYABLE	VENDOR NAME	LA GANGA PUBLICATION LUMINATOR HOLDING LP MCMILLAN & SHUREEN LLP MID VALLEY SUPPLY MISSION UNIFORM	NEW FLYER INDUSTRIES LIMITED	NEW PIG CORPORATION NORTHSTAR, INC.	PACIFIC GAS & ELECTRIC	PALACE ART & OFFICE SUPPLY ROBERT HALF MANAGMENT RESOURCE	S.C. FUELS SALINAS VALLEY FORD SALES SANCHEZ, ASCENCION SANTA CRUZ AUTO PARTS, INC.	SANTA CRUZ COUNTY PARKS DEPT SANTA CRUZ RECORDS MNGMT INC SCHINDLER ELEVATOR CORP. SCOTTS VALLEY WATER DISTRICT SPECIALIZED AUTO AND	SPORTWORKS NORTHWEST, INC. TORRES, MARIO TWINVISION NA INC. UNITED PARCEL SERVICE VEHICLE MAINTENANCE PROGRAM WEBER, HAYES & ASSOCIATES WEST BAY BUILDERS, INC.
	CHECK VENDOR AMOUNT	250.00 994 699.21 511 11,079.60 001305 118.70 001052 326.57 041	1,047.15 001063	1,804.42 001627 24,961.77 001176	9,836.62 009	541.86 043	19,650.09 966 13.88 018 49.00 E223 174.47 135	75.00 001351 278.00 001292 713.12 001340 170.14 002459 482.52 001232	104.16 001976 49.00 E400 6,840.54 001038 27.21 007 615.20 221 18,948.47 676 451,670.02 002887
	CHECK DATE	05/10/10 05/10/10 05/10/10 05/10/10	05/10/10)5/10/10)5/10/10)5/10/10)5/10/10)5/10/10	05/10/10 05/10/10 05/10/10 05/10/10	05/10/10 05/10/10 05/10/10 05/10/10	05/10/10 05/10/10 05/10/10 05/10/10 05/10/10 05/10/10
	CHECK NUMBER	36020 36021 36022 36022 36023 36023	36025 0	36026 0 36027 0	36028 0	36029 36039 0	36031 36031 36032 36033 034	36035 36035 36037 36038 36038 36038	36040 36041 36042 36043 36043 36044 36045 36046

9

1	WORKIN.COM, INC. ZEE MEDICAL SERVICE CO. ANDREWS INTERNATIONAL INC. ANDY'S AUTO SUPPLY		NUMBER 33662 33629 33686 33686	DESCRIPTION DESCRIPTION CONST MB THRU 3/31 JOB PLACEMENT/GA SAFETY SUPPLY/FAC 3/29-4/25 SECURITY REV VEH PARTS/FLT	TRANSACTION COMMENT AMOUNT
189.10 001F 80.00 E271 765.54 001287	OVERTJ FRANK HIELD		3738 3738 3720	2009 SVC CHRGES MAY YELLOW PAGES CSTI DISASTER PLAN JUNE 10 COBRA	10.93 189.10 80.00 382.77
,440.00 002137 ,000.00 001324 ,644.00 001341 7.68 001346 125.00 001113	BOYD, T. CONSTRUCTION CAPITALEDGE ADVOCACY, LLC CDX WIRELESS, INC. CITY OF SANTA CRUZ CLARKE, SUSAN CLEAN ENERGY	L	3721 38667 3732 3732 3732	JUNE 10 COBRA OUT RPK/HANDRAIL MAY 10 LEG SVCS CONSLT SVCS/RADIO UP APRIL LANDFILL 4/29-5/5 BUS AUDIT LNG 4/23/10	382.77 1,440.00 5,000.00 6,644.00 7.68 125.00
70.00 0 75.20 0 65.86 5 73.04 0	x z	7	33.718 37.27 36.67 36.65 36.65		1,034.57 1,470.00 1,470.00 16.23 449.63
6 0 0 0 0 0 0 0 0 0 0 0 0 0 0 0 0 0 0 0	DIXON & SON TIRE, INC. DMC CONSTRUCTION INC.	7 7 7 7 7 7 7 7 7 7	333888 333698 3370992 3410992 541099	RPRS & MAINT/FAC APR TIRES & TUBES/PT APR TIRES & TUBES/PT APR TIRES & TUBES/FL CONST THRU 11/30 MB	0,400.34 126.25 546.44 517.07 38,811.56
500.00 00286 930.00 432 288.74 00129 32.84 E323 228.42 117 505.60 282	ECOLOGICAL CONCERNS INC. EXPRESS EMPLOYMENT PROS FIRST NATIONAL BANK GALE, TERRY GILLIG LLC GRAINGER		33707 33726 3735 3735 3676 3703	OUT RER NEW VEHIFT OUT RER NEW VEHIFT WATER DRAIN/APR MB TEMP/FLT W/E 4/25 CONST THRU 11/30 MB SQL SWR 2005 CONSULT REV VEH PARTS/FLT RPRS & MAINT/FAC	2,288.74 2,288.74 228.84 471.83
548.37 001097 72.27 510A 80.00 E322 89.48 166 3,690.00 002914 1,140.00 878 2,338.56 039 1,286.50 852	GREENWASTE RECOVERY, INC. HASLER, INC. HICKEY, MARK HOSE SHOP, THE IXP CORPORATION KELLY SERVICES, INC. KINKO'S INC. LAW OFFICES OF MARIE F. SANG	7	333704 333744 333741 333741 333743 337755 337755 337717 33717 337887 33685	RPRS & MAINT/FAC APR GARB/SVTC APR GARB/GRN VALLEY APR GARB/MT HERMON APR GARB/RES PARK JUN 10 POSTAGE RNTL CSTI DISASTER PLAN REV VEH PARTS/FLT 3/27-4/23 SVCS TEMP/OPS W/E 4/25 PRINT FOR POSTERS WORK COMP FEES	33.77 227.94 17.78 88.90 213.75 72.27 89.00 1,140.00 2,338.56

DATE: 05/01/10 THRU 05/31/10 TRANSACTION COMMENT PAGE 50.00 47.85 69.85 1,77.52 1,835.82 1,11.47 1,860 1,860 1,96.92 2,96.33 8,737.75 1,202 1,203 1, REV VEH/SUPPLY/FLT
REV VEH PARTS/FLT
REV VEH PARTS/FLT 6/1-8/31 1200B RVR 6/1-6/30 1200 RVR 6/1-6/30 RNGS VILL 6/1-6/30 PACIFIC 6/1-6/30 138 GOLF 6/1-6/30 RODRIGUEZ 6/1-6/30 RODRIGUEZ 6/1-6/30 111 DUBOIS FINAL PROJECT PMNT FRT OUT/FLT REV VEH PARTS/FLT APR INFO CHARGES OUT RPR #9837 OUT RPR #9807 UNIF & LAUNDRY/FLT UNIF & LAUNDRY/FLT UNIF & LAUNDRY/FLT DIESEL 4/27/10 OUT RPR #2406 REV VEH PARTS/FLT REV VEH PARTS/FLT REV VEH PARTS/PT REV VEH PARTS/FLT CONTRACT EXECUTION 3/30-4/27 1217 RVR 4/2-4/30 PACIFIC UNIF & LAUNDRY/FAC UNIF & LAUNDRY/FLT 3/16-4/13 1217 RVR UNIF & LAUNDRY/FLT APR ACCESS CHARGES RPRS & MAINT/FAC RPRS & MAINT/FAC RPRS & MAINT/FAC EMPLOY MEDICAL EMPLOY MEDICAL DMV/VTT FEES TRANSACTION DESCRIPTION HAZ WASTE SANTA CRUZ METROPOLITAN TRANSIT DISTRICT CHECK JOURNAL DETAIL BY CHECK NUMBER ALL CHECKS FOR ACCOUNTS PAYABLE $\begin{array}{c} 3.33 \\ 3.$ TRANS. NUMBER 33705 33708 33709 VENDOR TYPE I 0 SANTA CRUZ MUNICIPAL UTILITIES SANTA CRUZ OCCUPATIONAL MED CT NEW FLYER INDUSTRIES LIMITED UNITED PARCEL SERVICE
VALLEY POWER SYSTEMS, INC.
WEST PAYMENT CENTER
ABBOTT STREET RADIATOR, INC. NORTH BAY FORD LINC-MERCURY PACIFIC GAS & ELECTRIC STATE BOARD OF EQUALIZATION THERMO KING OF SALINAS, INC TRAPEZE SOFTWARE GROUP, INC S.C. FUELS SANTA CRUZ AUTO TECH, INC. SANTA CRUZ AUTO PARTS, INC. ADT SECURITY SERVICES INC RENTERIA, JAIME MISSION UNIFORM LEXISNEXIS PROBUILD VENDOR E426 966 002713 135 080F 001800 475 436 001263 6,973.22 001063 CHECK VENDOR 120.09 079 432.34 001354 002829 49.16 107A 50.00 880 361.35 041 56.79 004 2,025.53 009 901.31 020 49.00 E 19,493.25 9 788.33 0 183.54 1 3,876.04 1,224.16 32,527.88 27.39 889.22 307.79 962.26 TNUOMA DATE 06/08/10 07:35 05/17/10 05/17/10 05/17/10 05/17/10 05/17/10 05/17/10 05/17/10 05/17/10 05/17/10 05/17/10 05/24/10 36082 05/17/10 36083 05/17/10 36084 05/17/10 36085 05/17/10 36086 05/17/10 36087 05/17/10 36092 05/17/10 36093 05/17/10 36101 05/24/10 CHECK DATE 36088 (36089 (36091 (36094 36095 36096 36097 36098 36099 36100 NUMBER CHECK

SANTA CRU	I. YOHHU
7:35	
07	

AGE 8 05/31/10	COMMENT	
PAGE 05/01/10 THRU 05/	TRANSACTION C AMOUNT	220.50 2420.50 2420.50 2420.50 2420.50 2420.60
DATE:	TRANSACTION DESCRIPTION	MT. BIEWLASKI REPEATERS/OPS 5/5-6/4 OPS DISPATCH EXP 422 JUNE 10 RET SUPP SOLL SRYX 425 FRONT MAR 10 FUEL/PT REV VEH/PT OUT RPR REV VEH/PT EMPLOY EXAMS
DISTRICT NUMBER BLE	TRANS. NUMBER	33388662 33388662 3338856 3338866 3338866 3338866 3338866 3338866 3338866 3338866 3338866 3338866 3338866 3338866
SANTA CRUZ METROPOLITAN TRANSIT DISTRICT CHECK JOURNAL DETAIL BY CHECK NUMBER ALL CHECKS FOR ACCOUNTS PAYABLE	VENDOR VENDOR TYPE	ATERE TOXICOLOGY SERVICES, INC. ATER ATCHISON, BARISONE, CONDOTTI & 7 BAILEY, NEIL BICKMORE RISK SERVICES BRADFORD, THOMAS BRADFORD, THOMAS BROGDON, ROY CA PUBLIC EMPLOYEES' CAPELLA, KATHLEEN CARR, DALE CENTER, DOUG CITY OF WATSONVILLE UTILITIES CLEAN ENERGY CLEAN ENERGY CLEAN ENERGY CLEAN ENERGY CLEAN ENERGY CLEAN ENERGY DEPT OF TOXIC SUBSTANCES CTRL DEVCO OIL DIGITAL RECORDERS DOC AUTO LLC DOCTORS ON DUTY
	CHECK VENDOR AMOUNT	175.50 876 57.73 M033 1,900.00 926 75.05 M077 31.12 M078 31.12 M078 57.73 M022 57.73 M022 28.87 M080 28.87 M080 28.87 M039 1,004.16 130 1,004.16 130 455.02 002624 4,239.36 001329
DATE 06/08/10 07:35	CHECK CHECK NUMBER DATE	36102 05/24/10 36103 05/24/10 36106 05/24/10 36106 05/24/10 36107 05/24/10 36109 05/24/10 36110 05/24/10 36110 05/24/10 36111 05/24/10 36117 05/24/10 36118 05/24/10 36119 05/24/10 36120 05/24/10 36121 05/24/10 36122 05/24/10

TRANS	CHE
	BY
CRUZ METROPOLITAN	DETAIL
METR	JOURNAL
CRUZ	CK JO
SANTA	CHE(

CHECK CHECK CHECK CHECK CHECK VENDOR WINDOW WINDOW WINDOW CHECK	DATE 06	06/08/10 07:35		SANTA CRUZ METROPOLITAN TRANSIT DISTRICT CHECK JOURNAL DETAIL BY CHECK NUMBER ALL CHECKS FOR ACCOUNTS PAYABLE	VANSIT DISTRICT CHECK NUMBER FS PAYABLE		Д
124 05/24/10 55.00 00238 DOGHERAY.S 13865 BRADON EXAMS 13865 BRADON EX	CHECK NUMBER	CHECK DATE	1	VENDOR NAME	1	DATE	
Column C	 				338888	1	3 3 3 3 0 0 0 0 0 0 0 0 0 0 0 0 0 0 0 0
1990 1990	612 612 612 612	05/24/1 05/24/1 05/24/1 05/24/1	55.00 00238 28.87 M096 57.73 M099 91.14 959	RA'S JUDITH LOUIS ADVANTAGE		Y EXAMS Y EXAMS 320 10 RET Y EXAMS	335.00 30.00 57.00 57.73 84.23
STACE STAC					3337776 33377776 33377776 333777776 333777777 3337780	闰	29.34 112.47 125.00 53.79 39.12 73.35 150.00 88.02 63.57 4.89
6131 05/24/10 28.87 M040 GARBEZ, LINDA 28.87 M101 CGES, ALAN 28.87 M102 CGES, ALAN 28.87 M103 CGES, ALAN 28.87 M103 CGES, ALAN 28.87 M104 CGES, ALAN 28.87	612 613 613	05/24/1 05/24/1 05/24/1	0.00 00229 1.54 M074 3.78 E323			₽°° 2	73.35 34.23 90.00 51.54 43.78
6134 05/24/10 57.73 M041 GOUVEIA, ROBERT 0 33882 JUNE 10 RET SUPP 6135 05/24/10 67,518.00 001035 HARLIS & ASSOCIATES 33918 PROF SVCS 4/30 MB 644	613 613 613	05/24/1 05/24/1 05/24/1	8.87 M04 8.87 M10 8.87 M10	GARBEZ, LINDA GARCIA, HELEN GOES, ALAN		10 RET S 10 RET S 10 RET S	28.87 28.87 28.87
6137 05/24/10	613 613 613	05/24/1 05/24/1 05/24/1	57.73 M041 75.11 M081 7,518.00 00103	GOUVEIA, ROBERT HALL, JAMES HARRIS & ASSOCIATES		10 RE 10 RE SVCS	4.0
6141 05/24/10 262.50 133 JOBS AVAILABLE 28.87 M104 JUSSEL, PETE 0 33905 JUNE 10 RET SUPP 28.87 M104 JUSSEL, PETE 0 33905 JUNE 10 RET SUPP 291.85 M061 KAMEDA, TERRY 0 33893 JUNE 10 RET SUPP 291.85 M061 KELLY SERVICES, INC. 33794 TEMP/PT W/E 4/11 1,164 90.44 05/24/10 25.00 001123 LAW OFFICES OF GERALD R. MCKAY 7 33924 PROF SERVICES 251.65 MCW ASSOCIATES, INC. 33910 APR OUT RPR/PT 216.75 001342 MCW ASSOCIATES, INC. 33910 APR OUT RPR/PT 216.216.216.216.216.216.216.216.216.216.	613 613 613 614	05/24/1 05/24/1 05/24/1 05/24/1	43.06 510A 558.40 00211 75.05 M043 ,230.73 215	IJ H H		PROF SVCS 4/30 MB 6/1-6/30 RENTAL/PT REIMBURSE UTIL JUNE 10 RET SUPP 2/18-5/17/0PS MAINT 9/21-12/23	3,450.00 43.06 558.40 1,248.30 490.95
33/95 TEMP/PT W/E 4/25 921 33852 TEMP/OPS W/E 5/2 684 6145 05/24/10 216.75 001342 MCW ASSOCIATES, INC. 33910 APR OUT RPR/PT 216	6 6 1 4 4 4 4 4 4	05/24/1 05/24/1 05/24/1 05/24/1	262.50 133 28.87 M10 291.85 M06 ,674.40 878	E K E		12/24-3/2 HASING AGENT 10 RET SUPP 10 RET SUPP 10 RET SUPP 17 W/E 4/11 17 W/E 4/18	42 21, 282,400
	614 614	05/24/1 05/24/1	.00 0011 .75 0013	OFFICES OF GERALD R. ASSOCIATES, INC.	7	/PT W/E /OPS W/E SERVICE	921.20 684.00 25.00 216.75

PAGE 10	COMMENT	
P 05/01/10 THRU	TRANSACTION AMOUNT	1,020.87 2,660.688 1,928.87 1,928.87 1,928.87 2,28.87 2,21.20 887.00 1,208.70 1,208.70 1,109.25 1,109.25 1,109.25 1,109.25 1,109.25 1,109.25 1,109.25 1,109.25 1,109.25 1,208.70
DATE:	TRANSACTION	CLEAN SUPPLY/FAC 4/4-5/3/PC JUNE 10 RET SUPP 4/8-5/6 SVTC 3/3-5/6 SVTC OFFICE SUPPLY/FLT OFFICE SUPPLY/FLT OFFICE SUPPLY/FLT OFFICE SUPPLY/FLN OFFICE SUPPLY/FRN MAY MAINT APR PEST CONTROL APR PARTS/FL APR PUBLIC COMMENT APR PUBLIC COMMENT APR PUBLIC COMMENT APR PUBLIC COMMENT APR PUBLIC SUPP JUNE 10 PT SUPP JUNE 10 RET SUPP JU
DISTRICT NUMBER ABLE	TRANS. NUMBER	33388888888888888888888888888888888888
RANSIT D CHECK N TS PAYAE	VENDOR TYPE	ID 0 0 0 0 1 1 1 1 1 1 1 1 1 1 1 1 1 1 1
SANTA CRUZ METROPOLITAN TRANSIT DISTRICT CHECK JOURNAL DETAIL BY CHECK NUMBER ALL CHECKS FOR ACCOUNTS PAYABLE	VENDOR	MID VALLEY SUPPLY NEW FIVER IMDUSTRIES LIMITED NEXTEL COMMUNICATIONS O'MARA, KATHLEEN PACIFIC GAS & ELECTRIC PALACE ART & OFFICE SUPPLY PARADISE LANDSCAPE INC PARHAM, WALLACE PEREZ, CHERYL PETERS, TERRIE PICARELLA, FRANCIS PIED PIPER EXTERMINATORS, INC. RAY'S UPHOLSTERY REPUBLIC ELEYATOR COMPANY ROBERT HALF MANAGMENT RESOURCE ROWE, RUBY SANTA CRUZ AUTO PARTS, INC. SANTA CRUZ COUNTY LAW LIBRARY SANTA CRUZ PAUDINGS, INC. SHOWT, SLOAN SILVA, EDWARDO SLOAN, FRANCIS STATE BOARD OF EQUALIZATION THANH N. VU MD
	CHECK VENDOR AMOUNT	1,020.87 001052 2,477.86 002721 28.87 M050 1,971.94 009 115.75 043 1,071.94 009 115.75 043 1,013.23 950 258.43 M064 28.87 M070 644.00 481 319.71 M057 258.43 M064 28.87 M070 644.00 001153 6,693.65 001098 57.73 M085 509.68 135 10.00 001944 554.28 149 10.856.08 977 10.856.08 977 2,500.00 002267 3,02.74 M010 2,500.00 002267 3,02.74 M010 2,500.00 002267 332.74 M010 2,500.00 002267 338.77 M054 338.00 000 1165
DATE 06/08/10 07:35	CHECK CHECK NUMBER DATE	36147 05/24/10 36149 05/24/10 36150 05/24/10 36151 05/24/10 36152 05/24/10 36152 05/24/10 36154 05/24/10 36155 05/24/10 36156 05/24/10 36156 05/24/10 36157 05/24/10 36158 05/24/10 36167 05/24/10 36167 05/24/10 36167 05/24/10 36167 05/24/10 36167 05/24/10 36167 05/24/10 36167 05/24/10 36171 05/24/10 36172 05/24/10 36172 05/24/10 36173 05/24/10 36174 05/24/10 36175 05/24/10 36175 05/24/10 36177 05/24/10 36177 05/24/10

			ALL CHECKS FOR ACCOONIS PAYABLE	5 РАХАВЬБ	DATE: (05/01/10 THRU 05/31/10
CHECK NUMBER	CHECK	CHECK VENDOR AMOUNT	VENDOR NAME	VENDOR TRANS. TYPE NUMBER	TRANSACTION DESCRIPTION	TRANSACTION COMMENT AMOUNT
36178 36179 36180	3 05/24/10 9 05/24/10 0 05/24/10	28.87 M086 75.00 001190 4,079.09 057	TOLINE, DONALD TRANSIT TALENT.COM LLC U.S. BANK	33890 33757 33927 33928	JUNE 10 RET SUPP PURCHASING AGENT AD 4246044555645971 4246044555645971	28.87 75.00 1,333.94 183.95 2.561.20
618 618 618 618	05/24/1 05/24/1 05/24/1 05/24/1	7.43 007 0.96 946 3.18 00282 1.85 M076	UNITED PARCEL SERVICE UNITED SITE SERVICES VALLEY POWER SYSTEMS, INC. VONWAL, YVETTE	0		27.43 10.96 3,763.18 291.85
36185 36186 36188 36188 36188 36188	05/2 05/2 05/2 05/3	94.95 31.12 28.87 70.79 90.31 48.79	WATSONVILLE TRANSPORTATION, INC WILLIAMS, CHRIS YAGI, RANDY ZEE MEDICAL SERVICE CO. AA GLASS SHOP	33789 0 33908 0 33891 33771 7 34023 33946	APR PT SERVICE JUNE 10 RET SUPE JUNE 10 RET SUPE SAFETY SUPELY RPR/METRO CTR 4/13-5/12 TI LIN	8,994.95 31.12 28.87 70.79 290.31
6619 619 619	05/31/1 05/31/1 05/31/1 05/31/1	372.36 00 576.92 00 350.00 00	BROADLUX, INC. BUS & EQUIPMENT CALPELRA CLARKE, SUSAN	33947 33949 34008 33930 7 34008 7		370.83 2,372.36 1,576.92 125.00 2,760.30
300 300 300 300 300 300 300 300 300 300	0000000	184 188 198 198 198 198 198 198 198 198 198		34002 34002 34002 33905 33905 33905 33905 33905 33905		38 184.00 188.53 2,401.49 288.53 308.66 1444.01
36201 36202 36202	1 05/31/10 2 05/31/10 3 05/31/10	2,333.72 001329 1,898.18 R570 1,860.00 432	DOC AUTO LLC ESQUIRE EXPRESS EMPLOYMENT PROS	2	MAY TIRES & OUT RPR REV DEPOSITION THE MAY TIRES & OUT RP REV DEPOSITION THE MAY THE MAY TIRES & OUT R TR REV DEPOSITION THE MAY THE MAY THE MAY THE MAY THE MAY THE MA	1,742.50 1,814.09 1,885.11 1,327.14 2,333.72 1,898.18
36204 36205 36206 36206	1 05/31/10 5 05/31/10 5 05/31/10 7 05/31/10	12.00 372 10.00 E454 427.44 117 17,955.40 002123	FEDERAL EXPRESS GARCIA, JULIO GILLIG LLC GIRO, INC.	33970 34033 33979 34018 34019 33985		930.00 12.00 10.00 114.21 313.23 16,583.40
36208 36209 36210	05/		GRAINGER HOSE SHOP, THE IKON FINANCIAL SERVICES	33986 33971 33972 33973 34020 33967		1,372.00 435.36 13.37 133.37 8.50 1,173.93

12

SANTA CRUZ METROPOLITAN TRANSIT DISTRICT CHECK JOURNAL DETAIL BY CHECK NUMBER ALL CHECKS FOR ACCOUNTS PAYABLE

DATE: 05/01/10 THRU 05/31/10 TRANSACTION COMMENT 750.40 725.20 1,140.00 796.43 570.35 1,685.95 6,788.20 6,788.14 6,788.14 20.00 31.08 1,055.05 956.85 1,056 127.55 8.06 75.00 558.40 133.60 1,146.39 80.00 2,554.53 11.41 12.96 19,832.04 3/1-5/31 SUPPORT/IT 4/13-5/11 RES PARK OFFICE SUPPLY/IT SWITCH 4210 26FT SWITCH 4210 26FT MGD 6/1-5/31/11 EQ MAINT 6/1-5/31/11 PLATFORM SAFETY SUPPLY/FLT RPRS & MAINT/FAC RPRS & MAINT/FAC BRRS & MAINT/FAC UNIF & LAUNDRY/PT UNIF & LAUNDRY/FLT UNIF & LAUNDRY/FAC UNIF & LAUNDRY/FLT UNIF & LAUNDRY/FLT UNIF & LAUNDRY/FLT APR LEGAL SVCS/RISK OUT RPR REV VEH/PT UNIF & LAUNDRY/PT 4/18-5/19 MAINT/ADM INK CARTRIDGE/ADM
REV VEH PARTS/FLT
OUT RPR EQUIP/FAC 4/14-5/12 BINS 4/14-5/12 GOLF 4/14-5/12 GOLF 4/14-5/12 PACIFIC 4/14-5/12 PACIFIC CAPITOLA MALL RENT CUSTODIAL SERVICES REV VEH PARTS/FLT REV VEH PARTS/FLT REV VEH PARTS/PT REV VEH PARTS/FLT TEMP/OPS W/E 5/9 111 DUBOIS RENT 115 DUBOIS RENT TEMP/PT W/E 5/2 TEMP/PT W/E 5/9 PUBLIC MEETING WORK COMP FEE JUNE 10 EAP TRANSACTION DESCRIPTION TRANS. NUMBER VENDOR TYPE 0 CRUZ MUNICIPAL UTILITIES SANG NEW FLYER INDUSTRIES LIMITED SANTA CRUZ COUNTY PARKS DEPT NORTH BAY FORD LINC-MERCURY NORTHSTAR, INC.
ORACLE CORPORATION
PACIFIC GAS & ELECTRIC
PALACE ART & OFFICE SUPPLY
PC CONNECTION SALES CORP JESSICA GROCERY STORE, INC. S.C. FUELS SANTA CRUZ AUTO PARTS, INC LAW OFFICES OF MARIE F. S. MACERICH PARTNERSHIP LP MANAGED HEALTH NETWORK MCMILLAN & SHUREEN LLP MERCURY METALS MISSION UNIFORM PRO-PAK INDUSTRIES, INC IKON OFFICE SOLUTIONS KELLY SERVICES, INC. PITNEY BOWES INC KIMBALL MIDWEST NEOPOST, INC PROBUILD IULIANO VENDOR SANTA NAME 852 001119 001145 001305 764 001176 001002 001120 107A 244.12 887 1,692.23 001063 166.35 215 16,240.47 002117 CHECK VENDOR 1,366.78 001233 001343 75.00 001351 9,145.42 079 009 2,905.16 110 2,615.60 878 19,832.04 966 135.61 135 85.18 004 176.70 050 1,685.95 798.20 6,788.14 650.00 938.03 2,418.21 20.92 1,052.43 130.21 952.12 60.48 1,468.41 AMOUNT 05/31/10 05/31/10 05/31/10 05/31/10 05/31/10 05/31/10 05/31/10 05/31/10 05/31/10 05/31/10 05/31/10 05/31/10 05/31/10 05/31/10 05/31/10 05/31/10 05/31/10 36213 05/31/10 36214 05/31/10 36222 05/31/10 36223 05/31/10 36233 05/31/10 36234 05/31/10 36215 05/31/10 36224 05/31/10 36230 05/31/10 CHECK DATE 36216 36217 36217 36219 36220 36220 36211 36212 36225 36226 36227 36228 36228 36231 36232 36235 36236 NUMBER CHECK

PAGE 13	5/31/10	COMMENT																						
PA	DATE: 05/01/10 THRU 05/31/10	TRANSACTION C	 	438.71	2,805.88	49.79	874.15	95.03	408.94	131.00	12,266.42	455.09	625.71	391.62	182.22	184.85	44.48	2,000.00	1,883.19	90.02	11,357.50	279.53	794.67	2,116,053.96
	DATE:	TRANSACTION		4/14-5/12 VERNON	4/14-5/12 1200A RVR	4/14-5/12 VERNON	4/14-5/12 1200B RVR	4/14-5/12 111 DUBOIS	4/14-5/12 111 DUBOIS	PETTY CASH/CS	RES PARK RENT	OUT RPR REV VEH/PT	OUT RPR REV VEH/PT	OUT RPR REV VEH/PT	OUT RPR REV VEH/PT	OUT RPR REV VEH/PT	FRT OUT/FLT	POSTAGE/PT	REV VEH PARTS/FLT	PC CARDS/ADMIN	JUNE 10 VSP	CLEAN SUPPLY/FAC	REV VEH PARTS/FLT	TOTAL CHECKS 332
OISTRICT NUMBER SLE		TRANS. NUMBER	 	33938	33939	33940	33941	33942	33943	33978	33984	33951	33952	33953	33954	33955	33945	33977	34014	33948	34028	34005	34006	
RANSIT I CHECK I		VENDOR	 								7									0				
SANTA CRUZ METROPOLITAN TRANSIT DISTRICT CHECK JOURNAL DETAIL BY CHECK NUMBER ALL CHECKS FOR ACCOUNTS PAYABLE		VENDOR NAME								SCMTD PETTY CASH - CUST SVC	SOQUEL III ASSOCIATES	SPECIALIZED AUTO AND					UNITED PARCEL SERVICE	USPS-HASLER	VEHICLE MAINTENANCE PROGRAM	VERIZON WIRELESS	VISION SERVICE PLAN	ZEP MANUFACTURING COMPANY		ACCOUNTS PAYABLE
		CHECK VENDOR AMOUNT								131.00 570	12,266.42 001075	1,839.49 001232					44.48 007	2,000.00 002873	1,883.19 221	90.02 434	11,357.50 001043	1,074.20 148		2,116,053.96
DATE 06/08/10 07:35		CHECK CHECK NUMBER DATE	 							6237 05/31/10	36238 05/31/10	6239 05/31/10					6240 05/31/10	6241 05/31/10	6242 05/31/10	6243 05/31/10	36244 05/31/10	6245 05/31/10		
DAT		CHECK	 							ĸ	æ	ĸ					ĸ	e	ĸ	e	æ	ĸ		TOTAL

SANTA CRUZ METROPOLITAN TRANSIT DISTRICT

DATE: August 13, 2010

TO: Board of Directors

FROM: Angela Aitken, Finance Manager and Acting Assistant General Manager

SUBJECT: MONTHLY BUDGET STATUS REPORTS FOR MAY 2010

I. RECOMMENDED ACTION

That the Board of Directors accept and file the monthly budget status reports for May 2010.

II. SUMMARY OF ISSUES

- **Operating Revenues** for the month of May 2010 were \$86K or 3 % over the amount of revenue expected for May 2010.
- Consolidated Operating Expenses for the month of May 2010 were \$756K or 23 % under budget for the month of May 2010.
- Capital Budget spending year to date through May 2010 was \$5,277K or 27 % of the Capital budget.

III. DISCUSSION

An analysis of Santa Cruz METRO's budget status is prepared monthly in order to apprise the Board of Directors of Santa Cruz METRO's actual revenues, expenses and capital in relation to the adopted operating and capital budgets for the fiscal year. The attached monthly revenue, expense and capital reports represent the status of Santa Cruz METRO's FY10 operating and capital budgets versus actual expenditures for the month.

The fiscal year has elapsed 92%.

Board of Directors Board Meeting of August 13, 2010 Page 2

A. Operating Revenue

For the month of April 2010 Operating Revenues were \$86K or 3 % over the amount of revenue expected for May 2010. Revenue variances are explained in the notes at the end of the revenue report.

B. Operating Expense by Department

Total Operating Expenses by Department for the month of May 2010 were \$756K or 23 % under budget; 2 % over where we were in FY09. The majority of the variance is due to lower than anticipated Personnel, Fuel & Lube Rev Vehicles and Rev Vehicle Parts expenses.

C. Consolidated Operating Expenses

Consolidated Operating Expenses for the month of May 2010 were \$756K or 23 % under budget. Personnel Expenses, Fuels & Lube Rev Vehicles, and Rev Vehicle Parts all contributed to the variance. Further explanation of these accounts is contained in the notes following the report.

D. <u>Capital Budget</u>

Capital Budget spending year to date through May 2010 was \$5,277K or 27 % of the Capital budget. Of this, \$2,471K or 59 % has been spent on the MetroBase Maintenance Facility project and \$2,076K or 86 % has been spent on the Purchase & Renovation of Vernon Bldg.

IV. FINANCIAL CONSIDERATIONS

Due to the severe economic downturn and the resulting significant decline in revenue, staff is implementing cost - cutting strategies and diligently looking at different scenarios and options in order to close the projected budget gap.

Attachment A: FY10 Operating Revenue for the month ending -05/31/10

FY10 Operating Expenses by Department for the month ending -05/31/10

FY10 Consolidated Operating Expenses for the month ending -05/31/10

FY10 Capital Budget Reports for the month ending – 05/31/10

Prepared by: Kristina Mihaylova, Financial Analyst

Date Prepared: July 14, 2010

Attachment A

FY10 Operating Revenue For the month ending - May 31, 2010

Percent of Year Elapsed -	95%	Current Derive	_				Vear to Date	4			y CEY	VTD Voor Over Veer Comparison	omosricon	
			_					<u> </u>			Actual		ollipalisoli	
Revenue Source	<u>Actual</u>	Budget	\$ Var	% Var	Notes	Actual	Budget	\$ Var	% Var	FY10		<u>FY09</u>	\$ Var	% Var
Passenger Fares	253,361	301,465	(48,104)	-16%		2,915,633	3,110,789	$\overline{}$	%9-	7			(167,224)	-2%
Paratransit Fares	19,616	23,025	(3,409)	-15%		218,311	306,258		-59%				(83,146)	-28%
Special Transit Fares	379,953	395,112	(15,159)	-4%		3,273,062	3,495,752	<u>6</u>	%9-	က်			(135,382)	-4%
Highway 17 Fares Highway 17 Payments	\$ 99,188 S	\$ 84,815 \$ \$ 37,552 \$	14,3/3	1 <i>/</i> % -19%		\$ 993,323	388 030	(1,865) (1,852)	% % O O	50 K	993,323 \$	397,853 \$	31,470	3% -2%
ָר :	100,00	100,10	(5,11.5)	2 2		1 1000	000,000	Ĺ	2,5	1		447 477	(0,000)	1,01
Subioial Passeriger Reveriue	4 /82,491	\$ 641,969 \$	(29,478)	% /-	-	\$ 7,780,508	\$ 6,290,017	(60c,60c) ¢	%0-	0,10 0	, / 80,508 \$	6,147,457	(360,949)	-4%
Commissions	1.058	459	299	131%		5.073	5.041	\$	%		5.073 \$	4.555 \$	518	11%
Advertising Income	11,608	\$ 4,018 \$	7,590	189%	7	221,142	145,980	\$ 75,162	51%		221,142 \$	152,037 \$	69,105	45%
Rent Income - SC Pacific Station	7,520	7,714	(194)	-3%		83,820	84,058		%0				1,030	1%
Rent Income - Watsonville TC	2,910	2,675	235	%6		31,826	31,725	\$ 101	%0				(2,035)	%9-
Rent Income - General	•	•		%0		•	1		%0				(12,659)	-100%
Interest Income	13,849	3,918	9,931	253%		177,119	46,214	5	283%				(195,184)	-52%
Other Non-Transp Revenue	101	486	(382)	%62-		7,289	5,337		37%		ഗ •		1,625	29%
Sales Tax Revenue		\$ 1,084,462 \$	115,538	11%	ო •			\$ (2,046,857)	-14%	\$ 12,909	↔ •	14,359,999 \$	(1,454,505)	-10%
ransp Dev Act (TDA) - Op Asst	\$ 1,195,027	1,387,805	(192,778)	-14%	4	5,001,737	5,551,220		-10%		٠ (12%
Subtotal Other Revenue	\$ 2,432,073	\$ 2,491,537 \$	(28,404)	%7-		\$ 18,433,500	\$ 20,821,920	\$ (2,388,420)	%11-	\$ 18,433,500	Ð	4 017,700,81	(1,074,216)	%Q-
FTA Sec 5307 - On Asst			ı	%0		3 645 442	3 645 442	· 6	%0		3 645 442 \$	3 426 293 \$	219 149	%9
ETA Sec 5300 - APPA Optical	205 000	ı	ı	100%	Ľ	205,000		\$ 20K 000	100%	ĵ	205,000		205,000	100%
Repay FTA Advance	500,000			% %0	ז	500,000		, , , , , , , , , , , , , , , , , , ,	° %			· ·	200,000	%001
ETA Sec 5311 - Bural On Asst	•	,		%0		170 894	170 894	, • 4	%0		170 897 \$	161 615 6	0700	%9
Sec 5303 - MBAG Flinding				%0		7 351	160,0	7 351	100%				9,27.9	%92-
FTA Sec 5317 - Op Assistance		· ·		%0				÷,	%0 '20'	∍ ↔	9 9 - - +	÷ + + + + + + + + + + + + + + + + + + +	(545,51)	%0'-
	£ 000		000	,000		4 0001	000		à		Ι.		140	,001
Subtotal Grant Revenue	\$ 205,000	∨	205,000	100%		\$ 4,025,687	\$ 3,816,336	\$ 209,351	2%	\$ 4,02	4,025,687 \$	3,605,802 \$	419,885	12%
Subtotal Operating Revenue	\$ 3,419,564	\$ 3,333,506 \$	86,058	3%		\$ 30,245,696	\$ 32,934,279	\$ (2,688,583)	%8-	\$ 30,245,695	\$	31,260,975 \$	(1,015,280)	-3%
Total Operating Expenses	\$ 2,598,939					\$ 32,099,687				\$ 32,099,687	8	31,487,648		
Variance	\$ 820,625					\$ (1,853,991)				\$ (1,85;	(1,853,992) \$	(226,673)		
One-Time Revenue														
Transfer (to)/from Capital Reserves				%0				· \$	%0	s	⇔ '	\$	1	%0
Transfer (to)/from Cash Flow Res		ı	ı	%0		ı			%0	s	\$		ı	%0
Transfer (to)/from W/C Reserve	· ·	· ·		%0		· •	· ·	· •	%0	↔ .	↔	⇔ ·		%0
Transfer (to)/from Liab Ins Res		•	1	%0		•			%0	∨				%0
Carryover from Previous Year	1	1		%0		1	1		%0	↔	\$			%0
Subtotal One-Time Revenue	- \$	\$ -		%0		- \$	-	- &	%0	\$	\$	↔ '		%0
Total Revenue	\$ 3,419,564	\$ 3,333,506 \$	86,058	3%		\$ 30,245,696	\$ 32,934,279	\$ (2,688,583)	%8-	\$ 30,245,695	S	31,260,975 \$	(1,015,280)	-3%
Total Operating Expenses	\$ 2,598,939					\$ 32,099,687				\$ 32,099,687	⇔	31,487,648		
Variance	\$ 820,625					(1,853,991)				(1,853,992)	3,992) \$	(226,673)		

BOD Rev F10

METRO

Percent of Year Elapsed -

Revenue Source

Operating Revenue For the month ending - May 31, 2010

92% Current Period Year to Date

FY10 % Var \$ Var Budget Actual Notes % Var Budget Actual

YTD Year Over Year Comparison

Actual

Current Period Notes:

1) Passenger Revenue is under budget due to decreased ridership.

2) Advertising Income is over budget due to more advertising than expected.

3) Sales Tax Revenue is over budget for the month due to higher than anticipated receipts in May 2010.

4) Transp Dev Act (TDA) - Op Assist is under budget due to a budget revision adopted by the RTC in February 2010 equal to 9.9% or \$549K.

5) FTA Sec 5309 - ARRA Oprtg is the first of two disbursements of the \$475,000 ARRA (American Reinvestment & Recovery Act of 2009) operating grant.

Attachment B

Operating Expenses by Department For the month ending - May 31, 2010

ME	METR(uo.	Current Period	5					Year to Date				YTD Yes	YTD Year Over Year Comparison	mparison	
				į.									Actual			
		Actual	Budget	↔	\$ Var	% Var Notes		Actual	Budget	\$ Var	% Var		<u>FY10</u>	FY09	\$ Var	% Var
Departmental Personnel Expenses	es															
700 - SCCIC	s	٠	1	s		%0	8	·	ن ا	ı	%0	s	·	ده ۱	ı	%0
1100 - Administration	↔	40,161 \$	53,237	s	(13,076)	-25%	8	618,045 \$	676,819 \$	(58,774)	%6-	↔	618,045 \$	790,014 \$	(171,969)	-22%
1200 - Finance	s	90,281	97,142	s	(6,861)	-1%	s	969,334 \$	1,068,562 \$	(99,228)	%6-	↔	969,334 \$	\$ 999,608	165,668	21%
1300 - Customer Service	s	28,130 \$	39,070	s	(10,940)	-28%	8	341,780 \$	429,770 \$	(87,990)	-20%	↔	341,780 \$	399,813 \$	(58,033)	-15%
1400 - Human Resources	s	41,097 \$	20,597	s	(9,200)	-19%	s	472,572 \$	556,568 \$	(83,996)	-15%	↔	472,572 \$	489,964 \$	(17,392)	-4%
1500 - Information Technology	s	41,302 \$	44,061	↔	(2,759)	%9-	8	475,723 \$	484,670 \$	(8,947)	-5%	↔	475,723 \$	451,388 \$	24,335	2%
1700 - District Counsel	s	36,755 \$	39,205	\$	(2,450)	%9-	8	437,860 \$	468,753 \$	(30,894)	-1%	ઝ	437,860 \$	388,490 \$	49,370	13%
1800 - Risk Management	s	↔	•	s		%0	s	⊹	⇔		%0	ઝ	\$	⇔	•	%0
2200 - Facilities Maintenance	s	75,341 \$	87,177	s	(11,836)	-14%	8	\$ 028,828	958,945 \$	(100,375)	-10%	ઝ	\$ 028,828	864,757 \$	(6,187)	-1%
3100 - Paratransit Program	↔	238,877 \$	307,169	s	(68,292)	-22%	8	2,859,464 \$	3,378,853 \$	(519,389)	-15%	↔	2,859,464 \$	2,751,785 \$	107,679	4%
3200 - Operations	s	158,831 \$	172,015	s	(13,184)	-8%	8	1,859,062 \$	1,914,649 \$	(55,587)	-3%	↔	1,859,062 \$	1,768,584 \$	90,478	2%
3300 - Bus Operators	s	834,474 \$	1,195,056	\$	360,582)	-30%	s	12,229,427 \$	13,130,110 \$	(900,683)	-1%	↔	12,229,427 \$	12,060,722 \$	168,705	1%
4100 - Fleet Maintenance	\$	286,936	324,747	s	(37,811)	-12%	\$	3,262,427 \$	3,572,206 \$	(309,780)	%6-	↔	3,262,427 \$	3,375,309 \$	(112,882)	-3%
9001 - Cobra Benefits	s	\$ 209	,	s	209	100%	8	6,288 \$	⇔	6,288	100%	↔	6,288 \$	3,888 \$	2,400	62%
9005 - Retired Employee Benefits	↔	155,646 \$	180,037	s	(24,391)	-14%	8	1,514,660 \$	1,980,409 \$	(465,749)	-24%	↔	1,514,660 \$	1,475,594 \$	39,066	3%
9014 - Operating Grants	↔	↔ '	•	s		%0	8	⊹	⇔		%0	↔	\$	٠	•	%0
110020 - Operating Grants	↔	↔	,	↔		%0	s	⊹	⇔ '	•	%0	↔	\$	⇔	ı	%0
100 - New Flyer Parts Credit	↔	⇔ -		\$		%0	\$	⇔	\$ -		%0	↔	⇔ -	\$		%0
Subtotal Personnel Expenses	\$	2,028,438 \$	2,589,513	3)	(561,075)	-22%	\$	25,905,210 \$	28,620,314 \$	(2,715,103)	%6-	\$	25,905,210 \$	25,623,974 \$	281,236	1%

%9	330,795	5,863,679 \$	6,194,474 \$	\$	-30%	(2.650.749)	\$	8.845.224	\$	6.194.474	\$	-25%	(195.145)	765.645 \$	\$ 005.075	\$ S	Subtotal Non-Personnel Expenses
-100%	(0)	\$ 0	\$	\$	%0	•	\$	•	\$	•	\$	%0	•	\$	\$	\$	100 - New Flyer Parts Credit
%0		⇔	⇔ '	↔	%0		↔	•	↔	•	↔	%0		⇔ '	\$	↔	110020 - Operating Grants
-100%	(20,142)	20,142 \$	⇔ '	↔	%0		↔	•	↔	•	↔	%0		⇔ '	\$	↔	9014 - Operating Grants
%0	•	⇔	⇔ '	↔	-100%	(3)	\$	က	8	•	↔	%0	•	⇔ '	\$	\$	9005 - Retired Employee Benefits
100%	(4,935)	⇔	(4,935) \$	↔	100%	(4,935)	↔	•	\$	(4,935)	↔	%0	•	⇔ '	\$	↔	9001 - Cobra Benefits
4%	89,128	2,072,229 \$	2,161,357 \$	↔	-49%	(2,093,858)	\$	4,255,216	8	2,161,357	↔	-45%	(175,576)	389,366 \$	213,790 \$	↔	4100 - Fleet Maintenance
10%	409	4,165 \$	4,574 \$	↔	-35%	(2,440)		7,014	↔	4,574	↔	-100%	(637)	8 28	⇔	↔	3300 - Bus Operators
%6-	(46,319)	495,089 \$	448,770 \$	↔	%/-	(36, 138)		484,908	↔	448,770	↔	%2-	(2,804)	42,438 \$	39,634 \$	↔	3200 - Operations
18%	101,686	564,442 \$	666,128 \$	↔	-19%	(152,685)	↔	818,814	ઝ	666,128	↔	-13%	(9,762)	74,437 \$	64,675 \$	↔	3100 - Paratransit Program
%9-	(84,307)	1,505,536 \$	1,421,229 \$	⇔	%0	1,872		1,419,358	↔	1,421,229	↔	3%	3,661	110,165 \$	113,826 \$	↔	2200 - Facilities Maintenance
%66	39,587	39,985 \$	79,572 \$	\$	-65%	(149,592)		229,165	↔	79,572	↔	-22%	(4,573)	20,833 \$	16,260 \$	↔	1800 - Risk Management
1%	77	13,424 \$	13,501 \$	↔	-27%	(5,103)	↔	18,604	↔	13,501	↔	-116%	(1,970)	1,691 \$	(279) \$	↔	1700 - District Counsel
83%	70,941	85,732 \$	156,673 \$	↔	%6-	(15,816)	\$	172,490	↔	156,673	↔	-30%	(4,546)	15,117 \$	10,571 \$	↔	1500 - Information Technology
82%	27,963	32,853 \$	60,816 \$	↔	%99-	(116,077)	\$	176,892	8	60,816	↔	%9/-	(12,233)	16,081 \$	3,848 \$	↔	1400 - Human Resources
1%	393	72,432 \$	72,825 \$	↔	-18%	(16,455)	_	89,280	↔	72,825	↔	%22	3,810	4,930 \$	8,740 \$	↔	1300 - Customer Service
17%	129,625	747,173 \$	\$ 862,928	↔	1%	8,219	_	868,579	s	876,798	↔	27%	15,562	\$ 008,75	73,362 \$	↔	1200 - Finance
13%	26,718	210,207 \$	236,925 \$	↔	-22%	(67,687)	↔	304,612	↔	236,925	↔	-19%	(6,063)	32,146 \$	26,083 \$	↔	1100 - Administration
-11%	(30)	270 \$	240 \$	↔	-17%	(51)	↔	291	\$	240	↔	-320%	(14)	4	(10) \$	↔	700 - SCCIC

Attachment B

FY10

Operating Expenses by Department For the month ending - May 31, 2010



	METR(0	Current Period						Year to Date					YTD Ye	YTD Year Over Year Comparison ∆etual	omparison	
		<u>Actual</u>	Budget	\$ Var	% Var	Notes		<u>Actual</u>	Budget	\$ Var	%	% Var	FY10		<u>FY09</u>	\$ Var	% Var
Total Departmental Expenses	<u>ses</u>																
700 - SCCIC	ક્ક	(10) \$	4	(14)	-320%		↔	240 \$	291		(51) -1	17%	s	240 \$	270	(30	-11%
1100 - Administration	\$	66,244 \$	85,383 \$	(19,139)	-22%	-	↔	854,970 \$	981,431	(126	· _	13%	\$ 854,970	\$ 026	1,000,221	(145,251	-15%
1200 - Finance	↔	163,643 \$	154,942 \$	8,701	%9	7	↔	1,846,132 \$	1,937,141	(91	(600,16)	-2%	\$ 1,846,132	132 \$	1,550,839	295,293	19%
1300 - Customer Service	↔	36,870 \$	44,000 \$	(7,130)	-16%		⇔	414,605 \$	519,050	(104	104,445) -2	20%	\$ 414,605	\$ 209	472,245	\$ (57,640)	-12%
1400 - Human Resources		44,945 \$	\$ 829'99	(21,733)	-33%	က	↔	533,388 \$	733,461	(200	200,073) -2	.27%		533,388 \$	522,817	\$ 10,571	2%
1500 - Information Technology	gy \$	51,873 \$	59,178 \$	(7,305)	-12%		↔	632,396 \$	657,159	(24	(24,763)	-4%	\$ 632,396	\$ 968	537,120	95,276	18%
1700 - District Counsel		36,476 \$	40,896 \$	(4,420)	-11%		↔	451,361 \$	487,358	35	- (26,38)	-1%	\$ 451,361	361 \$	401,914	\$ 49,447	12%
1800 - Risk Management	\$	16,260 \$	20,833 \$	(4,573)	-22%		↔	79,572 \$	229,165	(149	149,592) -6	-65%		79,572 \$	39,985	39,587	%66
2200 - Facilities Maintenance		189,167 \$	197,342 \$	(8,175)	-4%	4	↔	2,279,799 \$	2,378,303	86)	(98,504)	-4%	\$ 2,279,799	\$ 662	2,370,293	\$ (90,494)	-4%
3100 - Paratransit Program	↔	303,552 \$	381,606 \$	(78,054)	-20%	2	\$	3,525,592 \$	4,197,666	(672	(672,074) -1	-16%	\$ 3,525,592	592 \$	3,316,227	\$ 209,365	%9
3200 - Operations	\$	198,465 \$	214,453 \$	(15,988)	%/-	9	↔	2,307,832 \$	2,399,557	(91	(91,725)	-4%	\$ 2,307,832	832 \$	2,263,673	\$ 44,159	2%
3300 - Bus Operators	↔	834,474 \$	1,195,693 \$	(361,219)	-30%	7	\$	12,234,001 \$	13,137,123	(903	(903,122)	-1%	\$ 12,234,007	001 \$	12,064,887	\$ 169,114	1%
4100 - Fleet Maintenance	₩	500,726 \$	714,113 \$	(213,387)	-30%	œ	\$	5,423,784 \$	7,827,422	(2,403,638)	_	.31%	\$ 5,423,784	784 \$	5,447,538	\$ (23,754	%0
9001 - Cobra Benefits	↔	\$ 209	\$	209	100%		↔	1,353 \$	'	_	1,353 10	%00 I		1,353 \$	3,888	\$ (2,535)	-65%
9005 - Retired Employee Ben	enefits \$	155,646 \$	180,037 \$	(24,391)	-14%	6	\$	1,514,660 \$	1,980,412	(465	(465,752) -2	.24%	\$ 1,514,660	\$ 099	1,475,594	\$ 39,066	3%
9014 - Operating Grants	↔	⇔	\$		%0		\$	·	'		-	%0	\$	\$	20,142	(20,142)	-100%
110020 - Operating Grants	\$	⇔	⇔		%0		8	·	'		·	%0	\$	\$	1	1	%0
100 - New Flyer Parts Credit	t &	⇔ '	⇔ '		%0		↔	⇔ →	1 1		·	%0	\$	⇔	0	(0)	-100%
Total Operating Expenses	benses \$	2,598,939 \$	3,355,160 \$	(756,221)	-23%		\$	32,099,688 \$	37,465,546 \$	(5,365,859)		-14%	\$ 32,099,688	\$ 889	31,487,646	\$ 612,041	2%
		**						**					**		**		

^{**} does not include depreciation

urrent Period Notes

1) Administration is under budget due to a vacant funded position and cost cutting measures in place.

2) Finance is over budget in May 2010 due to Temp Help. It is under budget YTD.

3) Human Resources is under budget due to a vacant funded position and Prof & Tech Fees straight-lined.

4) Facilities Maintenance is under budget due to a vacant funded position.

5) Paratransit Program is under budget due to vacant funded positions and extended leaves.

6) Operations is under budget due to a vacant funded position.

7) Bus Operators is under budget due to vacant funded positions and extended leaves.

8) Fleet is under budget due to vacant funded positions, lower than anticipated prices of fuel and cost cutting measures in place.

9) Retired Employee Benefits is under budget due to lower than anticipated Medical Ins costs.

May 2010

Attachment C

Consolidated Operating Expenses For the month ending - May 31, 2010

rol the month enamy = may 51, 2010

	7)	1								
METRO	RO		Current Period	~				×	Year to Date				YTD Ye	YTD Year Over Year Comparison	parison	
		Actual	Budget	\$ Var	% Var Notes	<u>les</u>	Actual	ωl	Budget	\$	<u>\$ Var</u>	% Var	FY10	<u>FY09</u>	\$ Var	% Var
LABOR																
501011 Bus Operator Pay	↔	608,523 \$	678,293 \$	\$ (69,770)	.0) -10%	↔	6,821,141	↔	7,461,218	8	(640,077)	\$ %6-	6,821,141 \$	6,967,649 \$	(146,508)	-5%
501013 Bus Operator Overtime	8	174,156 \$	111,733	\$ 62,423		↔	1,639,170	↔	1,229,062	s	410,108	33% \$	1,639,170 \$	1,362,928 \$	276,242	20%
501021 Other Salaries	↔	500,115 \$	570,460	\$ (70,345)	5) -12%	↔	5,837,477	↔	6,190,218	\$		\$ %9-	5,837,477 \$	5,711,532 \$	125,945	2%
501023 Other Overtime	↔	24,839 \$	25,297	\$ (458)	.8) -2%	↔	300,909	↔	285,247	\$		2% \$	\$ 606,008	248,111 \$	52,798	21%
Total Labor	€	otal lahor - \$ 1307633 \$ 1385783 \$ (78150) -6%	1 385 783	\$ (78.15	%9 - (0	U	\$ 14 598 697 \$ 1	Ψ.	15 165 745	\$	67 048)	-4%	5 165 745 \$ (567 048) -4% \$ 14 598 697 \$ 14 290 220 \$	14 290 220 \$	308 477 2%	%6

FRINGE BENEFITS																	
502011 Medicare/Soc. Sec.	↔	18,554 \$	21,390	\$	(2,836)	-13%	↔	210,915 \$	236,414	↔	(25,499) -	11%	S	210,915 \$	201,067 \$	9,847	2%
502021 Retirement	s	171,143 \$	198,175	<u>چ</u>	(27,032)	-14%	↔	1,986,353 \$	2,190,289	: \$	203,936)	%6-	\$,986,353 \$	2,042,344 \$	(55,991)	-3%
502031 Medical Insurance	↔	458,792 \$	527,294	4 &	(68,502)	-13%	↔	4,750,492 \$	5,807,301	\$ (1,	(608,950,	18%		4,750,492 \$	4,732,088 \$	18,404	%0
502041 Dental Insurance	↔	35,635 \$	46,350	\$	(10,715)	-23%	↔	435,618 \$	510,401	s	(74,784) -	15%	S	435,618 \$	431,959 \$	3,659	1%
502045 Vision Insurance	s	11,171 \$	12,029	\$	(828)	-2%	↔	124,296 \$	132,488	s	(8,193)	%9-	s	124,296 \$	122,679 \$	1,616	1%
502051 Life Insurance	S	3,722 \$	4,31	\$	(291)	-14%	↔	39,726 \$	47,523	s	(767,7)	-16%	s	39,726 \$	39,774 \$	(48)	%0
502060 State Disability	s	16,718 \$	26,404	4 &	(9,686)	-37%	↔	181,627 \$	291,392	\$	109,765)	38%	s	181,627 \$	157,152 \$	24,475	16%
502061 Disability Insurance	s	17,834 \$	22,449	\$	(4,615)	-21%	↔	192,482 \$	248,741	s	(56,259) -2	-23%	s	192,482 \$	196,301 \$	(3,819)	-5%
502071 State Unemp. Ins	s	144 \$	4,434	4 &	(4,290)	%26-	↔	63,201 \$	48,775	s	14,426 3	%0;	s	63,201 \$	52,090 \$	11,111	21%
502081 Worker's Comp Ins	s	(231,881) \$	85,756	3 \$ ((317,637)	-370%	↔	546,894 \$	943,316	 &	(396,422)	-42%	s	546,894 \$	643,101 \$	(96,207)	-15%
502083 Worker's Comp IBNR	s	↔ '	1	↔		%0	↔	\$	•	s		%0	s	↔ '	\$	•	%0
502101 Holiday Pay	s	8,849 \$	26,666	.c		%29-	↔	269,005 \$	378,171	<u>٠</u>	109,166) -2	59%	S	269,005 \$	303,148 \$	(34,143)	-11%
502103 Floating Holiday	s	2,911 \$	6,042	ر ج	(3,131)	-52%	↔	28,084 \$	66,459	↔	(38,375) -	-28%	s	28,084 \$	21,174 \$	6,910	33%
502109 Sick Leave	s	35,228 \$	69,876	.c	(34,648)	-20%	↔	611,670 \$	843,507	: \$	-	57%	s	611,670 \$	606,972 \$	4,698	1%
502111 Annual Leave	s	151,282 \$	127,977	\$	23,305	18%	↔	1,639,206 \$	1,428,478			2%	\$,639,206 \$	1,589,154 \$	50,052	3%
502121 Other Paid Absence	s	14,376 \$	10,657	8	3,719	35%	↔	142,195 \$	117,226	s	24,969 2	21%	S	142,195 \$	122,817 \$	19,378	16%
502251 Physical Exams	8	300	1,108	& &	(808)	-73%	↔	8,712 \$	12,189	s	(3,477) -2	75%	S	8,712 \$	5,735 \$	2,977	52%
502253 Driver Lic Renewal	s	186 \$	367	\$	(181)	-49%	↔	2,314 \$	4,036	s	(1,722)	43%	S	2,314 \$	1,140 \$	1,174	103%
502999 Other Fringe Benefits	s	5,840 \$	12,442	2 8	(6,602)	-53%	↔	\$ 88,789	136,868	↔	;- (68,079)	%09	\$	88,788	\$ 220,59	3,731	%9
Total Fringe Benefits -	s	720,804 \$	1,203,729	↔	(482,925)	-40%	ક્ક	11,301,578 \$	13,443,574	\$ (2,	\$ (2,141,996)	-16%	\$ 11	11,301,578 \$	11,333,754 \$	(32,175)	%0

1%
276,302
25,623,973 \$
25,900,275 \$
↔
%6-
\$ (2,709,044)
28,609,319
2 &
25,900,27
↔
-
-22%
\$ (561,075)
2,589,512
2,028,437 \$
↔
Total Personnel Expenses -

Attachment C

FY10
Consolidated Operating Expenses
For the month ending - May 31, 2010

y - May 31, 2010	Voar to Date
For the month ending - May	>
	C:200 +0022110
くてく	METDO

)	METRO	0	Current Period	70					Year to Date				YTD Ye	YTD Year Over Year Comparison Actual	arison	
		<u>Actual</u>	Budget	<u>\$ Var</u>		% Var Notes	ωl	Actual	Budget	\$ Var	% Var	<u>ar</u>	<u>FY10</u>	<u>FY09</u>	\$ Var	% Var
SERVICES																
503011 Acctg & Audit Fees	\$	10,200	858	\$ 6	9,342 10	089% 2	s	88,407 \$	102,392 \$	(13,985) -14%		88,407 \$	78,215 \$	10,192	13%
503012 Admin & Bank Fees	↔	1,566	1,413	↔	153 1	11%	↔	152,040 \$	165,301 \$	(13,261			152,040 \$	149,175 \$	2,865	2%
503031 Prof & Tech Fees	↔	15,146	3 24,888		(9,742) -3	-39%	↔	147,160 \$	254,685 \$	(107,525)			147,160 \$	101,485 \$	45,675	45%
503032 Legislative Services	↔	10,000 \$	8,617	\$ 1,	1,383 1	16%	↔	\$ 000'58	94,785 \$	(9,785)	_	\$	\$ 000'58	82,500 \$	2,500	3%
503033 Legal Services	↔	11,491	3 4,583		6,908 1	151%	↔	40,532 \$	50,414 \$	(9,882)	<u>'</u>		40,532 \$	⇔	40,532	100%
503034 Pre-Employ Exams	↔	488	3 1,037		(549) -5	-53%	↔	11,188 \$	11,405 \$	(217)	_		11,188 \$	10,251 \$	937	%6
503041 Temp Help	₩	33,183	,	•	33,183 10	2 %00	↔	254,084 \$	\$ '	254,084	100%		254,084 \$	99,210 \$	154,874	156%
503161 Custodial Services	\$	5,201	5,508		(307)	%9	↔	58,458 \$	\$ 685,09	(2,132)			58,458 \$		(4,235)	%2-
503162 Uniform & Laundry	₩	1,874			(1,794) -4	-49%	↔	17,928 \$	40,348 \$	(22,420)	%95- (17,928 \$	28,701 \$	(10,773)	-38%
503171 Security Services	\$	27,613	33,804		(6,191) -1	8%	ઝ	313,486 \$	372,565 \$	(59,079)			313,486 \$	326,757 \$	(13,271)	-4%
503221 Classified/Legal Ads	⇔	5,064	3 2,200		2,864 13	30%	↔	14,768 \$	24,200 \$	(9,432)	_		14,768 \$	12,278 \$	2,490	20%
503222 Legal Advertising	₩	1				%0	↔	٠	⇔	•	%0		⇔	⇔ '	ı	%0
503225 Graphic Services		1	333		(333) -1	-100%	↔	٠	3,664 \$	(3,664)	_		⇔	⇔ '		%0
503351 Repair - Bldg & Impr		14,586	6,375		8,211 12	129% 4	↔	44,740 \$	70,125 \$	(25,385)	_		44,740 \$	69,279 \$	(24,539)	-35%
503352 Repair - Equipment		26,351	35,970			-27%	↔	399,062 \$	412,906 \$	(13,844	$\overline{}$		399,062 \$	302,908 \$	91,154	30%
503353 Repair - Rev Vehicle		22,978	36,442	\$ (13,	(13,464) -3	%28	↔	284,151 \$	400,860 \$	(116,709)	_		284,151 \$	362,066 \$	(77,915)	-22%
503354 Repair - Non Rev Ve	Vehicle \$	406			(2,219) -8	-85%	↔	17,773 \$	28,875 \$	(11,102)	.38%		17,773 \$	13,889 \$	3,883	28%
503363 Haz Mat Disposal	↔	4,680 \$	3 2,083	\$ 2,9	2,597 12	125%	↔	43,567 \$	22,914 \$	20,653	%06	↔ %	43,567 \$	45,934 \$	(2,366)	-2%
Total S	Services - \$	190,827	\$ 170,404	\$ 20,423		12%	\$	1,972,343 \$	2,116,029 \$	(143,686)	%2- (\$ %	1,972,343 \$	1,750,342 \$	222,001	13%

MOBILE MATERIALS AND SUPPLIES	လ်ု															
504011 Fuels & Lube Non Rev Veh	\$	5,221 \$	17,283	\$ (12,062)	2) -70%	_	↔	114,399 \$	190,115 \$	(75,715)	-40%	⇔	114,399 \$	130,091 \$	(15,692)	-12%
504012 Fuels & Lube Rev Veh	s	176,923 \$	270,417	\$ (93,494)	4) -35%	2	↔	1,325,044 \$	2,948,085 \$	(1,623,041)	-55%	↔	1,325,044 \$	1,315,120 \$	9,924	1%
504021 Tires & Tubes	s	18,794 \$	17,750	\$ 1,044	4 6%		s	187,198 \$	195,250 \$	(8,052)	-4%	↔	187,198 \$	172,023 \$	15,175	%6
504161 Other Mobile Supplies	S	⇔ '	828	\$ (858)	8) -100%	, 0	s	\$ 202	9,440 \$	(8,934)	-95%	↔	\$ 202	6,578 \$	(6,073)	-95%
504191 Rev Vehicle Parts	s	40,151 \$	68,083	\$ (27,932)	2) -41%	9	↔	486,575 \$	748,915 \$	(262,340)	-35%	S	486,575 \$	294,694 \$	191,881	%59
Total Mobile Materials & Supplies -	s	241,089 \$	374,391	374,391 \$ (133,302)	2) -36%		\$	2,113,722 \$	4,091,804 \$ (1,978,083)		-48%	\$	2,113,722 \$	1,918,507 \$	195,215	10%

FY10 Consolidated Operating Expenses For the month ending - May 31, 2010

X	METRO

METRO	1 2		Current Period	75				Year to Date			YTD Ye	YTD Year Over Year Comparison	nparison	
	Actual	<u>nal</u>	Budget	\$ Var	% Var Notes	ies	<u>Actual</u>	Budget	\$ Var	% Var	<u>FY10</u>	<u>FY09</u>	<u>\$ Var</u>	% Var
OTHER MATERIALS & SUPPLIES														
504205 Freight Out	↔				(174) -58%	↔	1,491 \$	3,300 \$	(1,809)	\$ %29- (1,491 \$		(334)	-18%
504211 Postage & Mailing	↔	2,024 \$	1,939	\$	85 4%	↔	12,310 \$	24,328 \$	(12,018)	_		8,914 \$	3,396	38%
504214 Promotional Items	↔	ئ ر				↔	⇔	⇔	ı	\$ %0	\$,	%0
504215 Printing	↔	6,748 \$	5,328	\$ 1,420	20 27%	ઝ	73,144 \$	86,511 \$	(13,367)	.15%	73,144 \$	68,219	4,925	%/
504217 Photo Supply/Processing	↔	٠	825		25) -100%	↔	450 \$	9,075 \$	(8,625)	-95%	450 \$	4,684	(4,234)	%06-
504311 Office Supplies	S	3,345 \$	7,353	\$ (4,008)		↔		\$ 588,08	(27,424)	-34%	53,461 \$	51,630	1,831	4%
504315 Safety Supplies	↔		2,792		(331) -12%	ઝ	14,284 \$	30,710 \$	(16,426)	-53%	14,284 \$	11,557	2,727	24%
504317 Cleaning Supplies	↔	5,509 \$	4,933		576 12%	ઝ	32,230 \$	54,266 \$	(22,036)	-41%	32,230 \$	26,435	5,795	22%
504409 Repair/Maint Supplies	↔	6,503 \$	4,775		36%	↔	47,484 \$	52,525 \$	(5,041)	-10%	47,484 \$	43,262	4,222	10%
504421 Non-Inventory Parts	S	ഴ റ	4,463	_	54) -100%	↔		49,090 \$	(40,985)	-83%		45,896	(37,791)	-85%
504511 Small Tools	S	1,417 \$	875		542 62%	↔	2,920 \$	9,625 \$	(6,705)	-20%		3,363	(443)	-13%
504515 Employee Tool Rplcmt	↔		225	_	(225) -100%	↔	1,014 \$	2,475 \$	(1,461)	-29%	1,014 \$	1,269	(255)	-50%
Total Other Materials & Supplies -	S	28,142 \$	33,808	\$ (5,666)	36) -17%	S	246,892 \$	402,789 \$	(155,898)	\$ %66- (246,892 \$	267,053 \$	(20,161)	%8-
UTILITIES														
505011 Gas & Electric	s	14,381 \$	19,101	\$ (4,720)	20) -25%	↔	163,149 \$	210,111 \$	(46,962)	-22%	163,149 \$	169,861 \$	(6,712)	-4%
505021 Water & Garbage	↔	10,742 \$			61 1%	↔	120,287 \$	117,492 \$	2,795	2% \$	120,287 \$	120,666 \$	(380)	%0
505031 Telecommunications	↔	6,911 \$	12,298	\$ (5,387)	37) -44%	↔	125,860 \$	135,279 \$	(9,419)	%/-	125,860 \$	\$ 899'96	29,192	30%
Total Utilities -	\$	32,034 \$	42,080	\$ (10,046)	16) -24%	\$	409,295 \$	462,881 \$	(53,586)	-12% \$	409,295 \$	387,195 \$	22,100	%9
CASUALTY & LIABILITY														
506011 Insurance - Property	s	8,743 \$	10,158	\$ (1,415)	15) -14%	↔	77,409 \$	111,739 \$	(34,330)	.31% \$	77,409 \$	64,108 \$	13,301	21%
506015 Insurance - PL & PD	· S	36,357 \$	43,775			↔	417,365 \$	481,525 \$	(64,160)	-13%		443,361	(25,996)	%9-
506021 Insurance - Other			•		%0	↔			(68)		711 \$			%0
506123 Settlement Costs	s	٠	12,500	\$ (12,500)	7 %001- (00		24,399 \$	137,500 \$	(113,101)	-82%	24,399 \$	35,554	(11,155)	-31%
506127 Repairs - Dist Prop		(28,851)	ı	\$ (28,851)	51) 100%	↔	(28,851) \$	⇔ '	(28,851)	100%	(28,851) \$	(30,743)	1,892	%9-
Total Casualty & Liability -	S	16,249 \$	66,433	\$ (50,184)	34) -76%	\$	491,033 \$	731,564 \$	(240,531	.33% \$	491,033 \$	512,991 \$	(21,958)	-4%
TAXES														
507051 Fuel Tax	s		1,209		(253) -21%	↔	11,635 \$	13,300 \$	(1,664)	-13%	11,635 \$	8,867	2,768	31%
507201 Licenses & permits	S	1,050 \$	1,158	\$ (10	-	↔	18,062 \$	14,640 \$	3,422		18,062 \$		1,325	%8
507999 Other Taxes	⇔			۰ د	%0	⇔	16,868 \$	27,000 \$	(10,132)	-38%	16,868 \$	21,013	(4,145)	-20%
Total Utilities -	S	2,006 \$	2,367	3(3)	(361) -15%	\$	46,565 \$	54,940 \$	(8,375)	15% \$	46,565 \$	46,617 \$	(52)	%0

Attachment C

Attachment C

5,863,673 \$

6,199,412 \$

8,856,224 \$ (2,656,812) -30% **\$**

6,199,412 \$

Consolidated Operating Expenses For the month ending - May 31, 2010

METRO	1 2		Current Period					_	Year to Date				YTD Yea	YTD Year Over Year Comparison	parison	
		<u>Actual</u>	Budget	\$ Var		% Var Notes	<u>Actual</u>	•	Budget	<u>\$ Var</u>	% Var	<u>با</u>	FY10	<u>FY09</u>	<u>\$ Var</u>	% Var
PURCHASED TRANSPORTATION																
503406 Contr/Paratrans	\$	18,066 \$	20,833	\$ (2	(2,767) -1:	-13%	\$ 270	270,623 \$	229,165 \$	41,458	18%	\$	270,623 \$	163,151 \$	107,472	%99
Total Purchased Transportation -	s	18,066 \$	20,833	\$ (2	(2,767) -1:	-13%	\$ 270	270,623 \$	229,165 \$	41,458	18%	€	270,623 \$	163,151 \$	107,472	%99
MISC																
509011 Dues & Subscriptions	↔	\$ 280'9	5,485	₩	602 1	11%	\$ 27	57,683 \$	61,334 \$	(3,651)	%9- (↔	\$ \$2,683	56,209 \$	1,474	3%
509085 Advertising - Rev Product	s	↔		↔	-	\$ %0	\$	\$	↔	•	%0	↔	⊹	⇔		%0
509101 Emp Incentive Prog	s	↔	2,883	\$ (2	•	\$ %OC	\$	6,014 \$	31,714 \$	(25,700)	_	₩	6,014 \$	7,981 \$	(1,967)	-25%
509121 Employee Training	s	1,544 \$	4,739	\$	(3,195) -6	8 %29-	\$ 19	19,028 \$	58,328 \$	(39,300)	%29- (₩.	19,028 \$	22,882 \$	(3,854)	-17%
509123 Travel	s	\$ 668	7,232					27,403 \$	79,549 \$	(52,146)	_	₩.	27,403 \$	33,758 \$	(6,355)	-19%
509125 Local Meeting Exp	s	1,138 \$	413	⇔			€	3,329 \$	4,538 \$	(1,209)	_	↔	3,329 \$	4,006 \$	(22)	-17%
509127 Board Director Fees	s	450 \$	1,100			5 %6.	\$	7,200 \$	12,100 \$	(4,900)		↔	7,200 \$	9,550 \$	(2,350)	-25%
509150 Contributions	s	11 \$	54				8	3,791 \$	\$ 262	3,196		⇔	3,791 \$	⇔	3,791	100%
509197 Sales Tax Expense	s	\$		↔			\$	⇔ '	\$	1	%0	ઝ	\$	(22) \$	22	-100%
509198 Cash Over/Short	↔	12 \$	42	⇔	(30) -7	-71%	₽	216 \$	459 \$	(244)	.) -53%	₩	216 \$	(182) \$	397	-219%
Total Misc -	ક્ર	10,141 \$	21,948	\$ (11	(11,807) -5	-54%	\$ 124	124,664 \$	248,617 \$	(123,954)	.) -50%	\$	124,664 \$	134,182 \$	(9,519)	-7%
																Ī

<u>LEASES & RENTALS</u>															
512011 Facility Rentals	s	30,894 \$	31,030 \$	(136)	%0 (↔	513,579 \$	491,330 \$	22,249	2%	↔	513,579 \$	668,011 \$	(154,432)	-23%
512061 Equipment Rentals	↔	1,055 \$	2,355 \$	(1,300)	%29- (↔	10,697 \$	27,105 \$	(16,408)	-61%	↔	10,697 \$	15,624 \$	(4,927)	-32%
Total Leases & Rentals -	\$	31,949 \$	33,385 \$	(1,436)	.4%	\$	524,276 \$	518,435 \$	5,841	1%	\$	524,276 \$	683,635 \$	(159,359)	-23%

2%	
612,041	
31,487,646 \$	* *
32,099,688 \$	* *
\$ %	
\$ (5,365,858) -14%	
37,465,546	
32,099,688 \$	**
\$	
-23%	
\$ (756,221)	
3,355,160	
2,598,939 \$	*
TOTAL OPERATING EXPENSE - \$	

^{**} does not include depreciation

Total Non-Personnel Expenses -

Current Period Notes:

BOD ConsExp FY10

below budget due to vacant funded positions and extended leaves, as well as a recovery check from the Excess Worker's Comp Carrier for a Worker's Comp claim. 1) Total Personnel Expenses are

²⁾ Acctg & Audit Fees is over budget due to the Retiree Valuation (GASB 45 Actuarial Valuation) and the Worker's Comp Valuation study for FY10.

³⁾ Temp Help is over budget due to vacant funded positions and extended leaves. (Expense is offset by savings in personnel expense.)

⁴⁾ Repair - Bldg & Impr is over budget due to Elevator Repairs at 138 Golf Club and the installation of hand dryers at METRO Center and at Watsonville Transit Center.

⁵⁾ Fuels & Lube Rev Veh is under budget due to lower than anticipated prices of fuel.

⁶⁾ Rev Veh Parts is under budget due to cost cutting measures in place.

⁷⁾ Settlement costs are under budget due to less than anticipated settlement costs for the month.

May 10

Attachment D

For the month ending - May 31, 2010

METRO	SI	YTD Actual	FY10 Budget	Remaining Budget		% Spent YTD
Grant-Funded Projects						
MetroBase Maintenance Facility	⇔	2,470,784	\$ 4,200,000	\$ 1,729,216	216	29%
MetroBase Operations Facility	↔	•	•	₩		%0
Purchase Smartcard Farebox System (ARRA)	↔	•	\$ 2,267,000	\$ 2,267,000	000	%0
Purchase & Renovation of Vernon Bldg	s	2,075,660	\$ 2,400,000	\$ 324,340	340	%98
Pacific Station Project (TCRP)	s	57,767	\$ 2,100,000	\$ 2,042,233	233	3%
Purchase 27 ParaCruz Vehicles (ARRA)	s	1	1,750,000	\$ 1,750,000	000	%0
Transit Mgmt. Info. Technology (ARRA)	s	117,612	\$ 1,264,873	\$ 1,147,261	191	%6
2nd LNG Storage Tank & Process Equipment	₩	1	\$ 1,000,000	\$ 1,000,000	000	%0
Facilities Video Surveillance (CCTV) (OHS-1B)	છ	33,053	\$ 220,000	\$ 186,947	947	15%
Fleet Radios/Surveillance (LMR) (OHS-1B)	s	6,644	\$ 202,457	\$ 195,813	313	3%
Comprehensive Security & Surveillance Sys (OHS-1B)	\$	1	\$ 440,505	\$ 440,505	905	%0
Trapeze Pass Interactive Voice Response System	↔	68,007	\$ 91,141	\$ 23,134	34	75%
Subtotal Grant Funded Projects	\$	4,829,527	\$ 15,935,976	\$ 11,106,449	149	30%
IT Projects						
Replace Fleet & Facilities Maintenance Software	\$	242,175	\$ 470,000	\$ 227,825	325	52%
HR Software Upgrade	\$	1	\$ 250,000	\$ 250,000	000	%0
Upgrade District Phone System	s	30,851	\$ 77,825	\$ 46,974	174	40%
Microsoft Office 2007 Pro Upgrade	₩	54,682	\$ 55,000	\$	318	%66
Trapeze Pass Customer Certification Software	₩	39,174	\$ 46,000	ક્ક	6,826	85%
Automated Purchasing System Software	↔	1	\$ 40,000	\$	000	%0
Digital ID Card Processing Equipment	₩	12,778	\$ 17,000	↔	4,222	75%
Upgrade GFI software to System 7 Version 2	↔	735	\$ 12,584	\$ 11,849	349	%9
3 Laptop PC's for ParaCruz	↔	5,468	\$ 6,000	₩	532	91%
2 Laptop/Docking Stations for HR	⇔	3,645	\$ 4,500	\$	855	81%
Subtotal IT Projects	↔	389,508	\$ 978,909	\$ 589,401	101	40%
Facilities Repair & Improvements						
MTC Lane Four Shelter Replacement	\$	1	\$ 55,000	\$ 55,000	000	%0
Replace Roof - Watsonville Transit Center Main Building	⇔	53,533	\$ 55,000	\$ 1,467	167	%26
Repair, Reseal, and Restripe - Greyhound Lot	₩	1	\$ 24,000	\$ 24,000	000	%0
Repair, Reseal, Restripe (Sinkholes) - Operations	\	3,991	\$ 20,000		600	20%
Subtotal Facilities Repairs & Improvements Projects	\$	57,524	\$ 154,000	\$ 96,476	921	37%

METRO	YTD Actual		FY10 Budget	Remaining Budget	% Spent YTD
Revenue Vehicle Replacement			,	•	
Highway 17 Buses (5) - VTA - (Measure A)	\$	\$	2,500,000	\$ 2,500,000	%0
Subtotal Revenue Vehicle Replacements	\$	\$	2,500,000	\$ 2,500,000	%0
Non-Revenue Vehicle Replacement					
NONE	\$	9	•	· ₩	%0
Subtotal Non-Revenue Vehicle Replacements	\$	\$	1	\$	%0
Maint Equipment					
Cumming Engine Tool (Liner Indicator)	\$	⇔ '	1,200	\$ 1,200	%0
Cumming Engine Tool (Part # 3376915)	↔	⇔ '	1,200	\$ 1,200	%0
Subtotal Non-Revenue Vehicle Replacements	\$	\$	2,400	\$ 2,400	%0
Office Equipment					
NONE	\$	\$	•	' ₩	%0
Subtotal Office Equipment	\$	⇔ '		· •	%0
TOTAL CAPITAL PROJECTS	\$ 5,276,559	\$,559 \$	19,571,285	\$ 14,294,726	27%

METRO

% Spent YTD Remaining Budget FY10 Budget For the month ending - May 31, 2010 YTD Actual

FY2010 CAPITAL BUDGET

CAPITAL FUNDING								
Federal Capital Grants	↔	225,316	s	8,605,764	↔	8,380,447	3%	
State / PTMISEA 1B	S	5,546,444	s	6,927,339	S	1,380,895	%08	
State/Other Capital Grants (Measure A - VTA)	s	•	s	2,500,000	8	2,500,000	%0	
State/Other Capital Grants (TCRP)	s	27,767	s	682,017	8	624,250	8%	
State Security Bond Funds (1B)	s	•	s	862,962	s	862,962	%0	
STA Funding (Prior Year)	s	447,032	s	1,163,858	\$	716,826	38%	
STA Funding (Current Year)	s	•	s	•	s		%0	
District Reserves (Lawsuit & Sakata Proceeds)	s	•	s	1,310,255	\$	1,310,256	%0	
Capital Cash Reserves	↔	•	S	•	↔	1	100%	
TOTAL CAPITAL FUNDING	\$	6,276,559	s	22,052,195	s	15,775,636	28%	

GOVERNMENT TORT CLAIM

RECOMMENDED ACTION

TO:		Board of Directors	
FROM	[;	District Counsel	
RE:		Claim of: <u>Pacheco, Nesly</u> Date of Incident: <u>2/22/2010</u>	Received: <u>6/29/2010</u> Claim #: <u>10-0019</u> Occurrence Report No.: <u>SC 02-10-18</u>
		the above-referenced Claim, this is to reng action:	ecommend that the Board of Directors take
×	1.	Reject the claim entirely.	
	2	Deny the application to file a late claim	n.
	3.	Grant the application to file a late clair	n.
	4.	Reject the claim as untimely filed.	
	5.	Reject the claim as insufficient.	
	6.	Allow the claim in full.	
	7.	Allow the claim in part, in the amount	of \$ and reject the balance.
	Ву_	Margaret Gallagher DISTRICT COUNSEL	Date: 7/26/10
recomr	nenda	iz, do hereby attest that the above Claim ations were approved by the Santa Cruz the meeting of August 13, 2010.	was duly presented to and the Metropolitan Transit District's Board of
	Ву	Tony Tapiz RECORDING SECRETARY	Date:
MG/lg Attachm	ent(s)		

CLAIM AGAINST THE SANTA CRUZ METROPOLITAN TRANSIT DISTRICT (Pursuant to Section 910 et Seq., Government Code) Claim # 10 - 0019

BOARD OF DIRECTORS, Santa Cruz Metropolitan Transit District

TO:

ATTN:	Secretary to the Board of Directors
	110 Vernon Street
	Santa Cruz, CA 95060
1.	Claimant's Na me: <u>Nesly Pacheco</u>
(Claimant's Address/ Post Office Box:
	Claimant's Phone Number:
	Address to which notices are to be sent: Cheryl P. Weiner, Esq.
	Rucka, O'Boyle, Lombardo & McKenna, 245 West Laurel Dr., Salinas, CA 93906
3.	Occurrence: Bus accident - Claimant was a passenger
	Date:2/23/10Time:2145Place:Claremont St./Clifford Ave., Watsonville, Circumstances of occurrence or transaction giving rise to claim:Bus driver lost control of bus and collided into a home at 5 Claremont
	Street.
	DETOCE.
4.	General description of indebtedness, obligation, injury, damage, or loss incurred so far
	as is known:Emergency treatment, follow-up medical care, continuing
5.	Name or names of public employees or employees causing injury, damage, or loss, if
	known: Douglas Joseph Grosjean
6.	Amount claimed now
	Estimated amount of future loss, if known
	TOTAL
7.	Basis of above computations:
	/ **Outstanding medical bills plus ongoing care (possible surgery) and general/damages)
- / //	UM/ ///
AT AT	MANYSSIGN ATURE OR DATE
	PANY REPRESENTATIVE'S SIGNATURE OR
	ENT OF MINOR CLAIMANT'S SIGN ATURE
LAM	THE OF MILLION COMMITTIAL POLICIA LITORIA
Note	: Claim must be presented to the Secretary to the Board of Directors, Santa Cruz
	Metropolitan Transit District

5-3.2

GOVERNMENT TORT CLAIM

RECOMMENDED ACTION

TO:		Board of Directors				
FROM	1:	District Counsel				
RE:		Claim of: Blair, Joe Date of Incident: 2/18/2010	Received: 6/30/2010 Claim #: 10-0020 Occurrence Report No.: SC 02-10-12			
		the above-referenced Claim, this is to reg action:	commend that the Board of Directors take			
×	1.	Reject the claim entirely.				
	2	Deny the application to file a late claim.				
	3.	Grant the application to file a late claim.				
	4.	Reject the claim as untimely filed.				
	5.	Reject the claim as insufficient.				
	6.	Allow the claim in full.				
	7.	Allow the claim in part, in the amount	of \$ and reject the balance.			
	By Z	Margaret Gallagher DISTRICT COUNSEL	Date: 1/26/10			
I, Tony Tapiz, do hereby attest that the above Claim was duly presented to and the recommendations were approved by the Santa Cruz Metropolitan Transit District's Board of Directors at the meeting of August 13, 2010.						
	Ву_	Tony Tapiz RECORDING SECRETARY	Date:			
MG/lg Attachn	nent(s)					

CLAIM AGAINST THE SANTA CRUZ METROPOLITAN TRANSIT DISTRICT

TO:	BOARD OF DIRECTORS, Santa Cruz Metropolitan Transit District
ATTN:	Secretary to the Board of Directors 110 Vernon Street
	Santa Cruz, CA 95060
1.	Claimant's Name: Of Blow
	Claimant's Address/Post Office Box:
2.	Claimant's Phone Number: Address to which notices are to be sent: Amagan a fare
3.	Occurrence: See attached
	Date: 416.18.10 Time: 5:30 PM Place: Schuil (Inve/Cointile) (A) Circumstances of occurrence or transaction giving rise to claim: 1) wer hosted up it with incorrectly, stopped short, MOPHIMMO WILLIAM
4.	General description of indebtedness, obligation, injury, damage, or loss incurred so far as is known: MAN & AULANIA () () () () () () () () () (
5.	Name or names of public employees or employees causing injury, damage, or loss, if known:
6.	Amount claimed now
7.	Basis of above computations: <u>See attacked</u>
	Jul Blair 6/20/10
	MANT'S SIGNATURE (or Company DATE entative or Parent of Minor Claimant)
Note:	Claim must be presented to the Secretary to the Board of Directors Salta Gruz V E Metropolitan Transit District JUN 3 0 2010 5-3-4
F:\Lega\Cas	es+Forms\Blair 2010\pol. claim03 claim tir english doc

GOVERNMENT TORT CLAIM

RECOMMENDED ACTION

TO:		Board of Directors				
FROM:		District Counsel				
RE:			eived: 7/12/2010 Claim #: 10-0021 currence Report No.: SC 02-10-18			
In regard to the above-referenced Claim, this is to recommend that the Board of Directors take the following action:						
×	1.	Reject the claim entirely.				
	2.	Deny the application to file a late claim.				
	3.	Grant the application to file a late claim.				
	4.	Reject the claim as untimely filed.				
	5.	Reject the claim as insufficient.				
	6.	Allow the claim in full.				
	7.	Allow the claim in part, in the amount of \$ and reject the balance.				
By A-, A Coullar Date: 7/26/10 Margaret Gallagher DISTRICT COUNSEL						
I, Tony Tapiz, do hereby attest that the above Claim was duly presented to and the recommendations were approved by the Santa Cruz Metropolitan Transit District's Board of Directors at the meeting of August 13, 2010.						
	Ву_	Tony Tapiz RECORDING SECRETARY	Date:			
MG/lg Attachment(s)						

(Según Sección 910 y Seguido de Código de Gobernación) Reclamo #_____ Para: Junta Directiva, Santa Cruz Metropolitan Transit District (METRO) Attn: Secretary to the Board of Directors 110 Vernon Street Santa Cruz, CA 95060 Nombre del Demandante 1. Dirección del Denandante Teléfono del Demandante Dirección/Caja Postal a donde enviar notificaciones camión del metro choco contro una casa 2. Fecha 2/29/10 Hora 10:25 M Sitio Chit for Av Circunstancias de la ocurrencia o transacción de donde proviene la demanda: 3. The durmiendo cuando giritan persones "ha" despiento condo el camión estaba estrevendo contra una casa consandame dañas para dormir V estableser conficuer para subjusc en un comian otrabés Descripción de deidas, obligaciones, lesiones, daños o pérdida, si se sabe: 4. mi duda eva si el choter tenia permiso para manejer en esas condiciónes, osea tamanda medicina popermimilesiones quetenia osen que no trobaje en 100% danos morar mai Nombre o nombres de empleados públicos que causaron lesiones, daños, o pérdidas, si 5. se sabe: Cantidad reclamada ahora 6. Presupuesto de futuras pérdidas, si se sabe TOTAL Base de las computaciones anteriores: eta basedo a pesa d 7. delocio que gedi 100ve> FIRMA DEL DEMANDANTE (o Representante o Padre/Madre del Menor)

RECLAMO CONTRA EL DISTRITO METROPOLITANO DE TRÁNSITO DE SANTA CRUZ

Nota: Esta demanda debe ser presentada a la Secretaria de la Junta Directiva, Santa Cruz Metropolitan Transit District (METRO)

CLAIM AGAINST THE SANTA CRUZ METROPOLITAN TRANSIT DISTRICT

(Pursuant to Section 910 et Seq., Government Code)
Claim # 10-0021

TO:	BOARD OF DIRECT	ORS, Santa Cruz	z Metropolitan T	ransıt Distric	t
ATTN:	110 Vernon Street				
	Santa Cruz, CA 9506	50			
1.	Claimant's Name:Jo	se Nieto Juarez			
	Claimant's Address/Post	Office Box:			
2.	Claimant's Phone Numb				
2.	Address to which notices	s are to be sent: _			
3.	Occurrence: Collision	the METRO bus	collided with a h	nouse	
	Date: <u>2/22/10</u>	Time:	10:25PM	Place:	Cliffor Av
	Circumstances of occurr	ence or transactio	n giving rise to	claim: <u>I w</u>	as sleeping when
	people yelled "a" I woke	e up when the bus	was colliding a	gainst a hous	<u>e causing me</u>
	damage to sleep and to e	<u>stablish confiden</u>	<u>ce in getting on</u>	the bus agair	<i>ı</i> .
4	C 1.1 '.' C'	11.1 11.		1	· 1 c
4.	General description of in			-	
	is known: <u>Mi doubt</u>				-
	conditions, I mean, takin me not to work 100%	g medicine that s	not permitted. I	<u>My injuries th</u>	at I have forced
	me noi io work 100%				
5.	Name or names of public	e employees or en	nplovees causing	iniury, dam	age, or loss, if
	known:	1 •	1 ,	5	 , or 1955, 11
6.	Amount claimed now				
	Estimated amount of futi				
	TOTAL				
7.	Basis of above computat			ment to my c	hiropractor and
	based on the payment the	at I'm asking for i	myself.		
	C:			7/1:	2/10
CLAD	Signature on Spanish ver				2/10 TE
	MANT'S SIGNATURE (d			DA	.1 C
Kepres	entative or Parent of Min	or Ciaimant)			

Note: Claim must be presented to the Secretary to the Board of Directors, Santa Cruz Metropolitan Transit District

GOVERNMENT TORT CLAIM

RECOMMENDED ACTION

TO:		Board of Directors	
FROM:		District Counsel	
RE:		Claim of: <u>De La Garza, Mario</u> Date of Incident: <u>03/05/10</u>	Received: 7/19/10 Claim #: 10-0023 Occurrence Report No.: SC 03-10-06
_		he above-referenced Claim, this is to regaction:	commend that the Board of Directors take
×	1	Reject the claim entirely.	
	2.	Deny the application to file a late claim	1.
	3.	Grant the application to file a late clair	n.
	4	Reject the claim as untimely filed.	
	5.	Reject the claim as insufficient.	
	6.	Allow the claim in full.	
	7.	Allow the claim in part, in the amount	of \$ and reject the balance.
	Ву_	Margaret Gallagher DISTRICT COUNSEL	Date: <u>7-23-10</u>
recomr	nenda	iz, do hereby attest that the above Claim ations were approved by the Santa Cruz the meeting of August 13, 2010.	n was duly presented to and the Metropolitan Transit District's Board of
	Ву	Tony Tapiz RECORDING SECRETARY	Date:
MG/lg Attachm	nent(s)		

10-0023. Law Office of

Jim King

1011 Center Street • Santa Cruz, California 95060-4319 • Telephone: (831) 427-1515 E-mail: jimkinglaw@cruzio.com Fax: (831) 427-1530

16 July 2010

Attn: Chairperson, Board of Directors Santa Cruz Metropolitan Transit District 110 Vernon Street Santa Cruz, CA 95060

RE: Claim of Mario De La Garza

Occurrence#: SC 03-10-06

Gentleperson.

Mr. De La Garza's post office address is



Send notices to the undersigned at the letterhead address.

On 5 March 2010 Mr. De La Garza was a passenger in a City of Santa Cruz vehicle that was rear-ended by a Metro bus in Santa Cruz County.

He suffered personal injury and loss of wages caused by the collision.

The name of the bus driver is unknown.

This would appear to be a limited civil case.

√ery truly yours,

pc: Mario De La Garza



Minutes - METRO Advisory Committee (MAC)

February 17, 2010

The METRO Advisory Committee (MAC) met on Wednesday, February 17, 2010 in the Pacific Station Conference Room located at 920 Pacific Avenue in Santa Cruz, California.

Chair Gunther called the meeting to order at 6:15 p.m.

1. ROLL CALL:

MEMBERS PRESENT

MEMBERS ABSENT

Naomi Gunther, Chair Mara Murphy Dennis "Pop" Papadopulo Charlotte Walker Dave Williams

VISITORS PRESENT

Craig Agler

Jason Andrews, UTU

STAFF PRESENT

Ciro Aguirre, Operations Manager Mary Ferrick, Fixed Route Superintendent

2. AGENDA ADDITIONS/DELETIONS

3. ORAL/WRITTEN COMMUNICATION

Written:

None.

Oral:

None.

4. CONSIDERATION OF APPROVAL OF MINUTES OF JANUARY 20, 2010

Jason Andrews, UTU, noted that his name was incorrect in the minutes.

ACTION: MOTION: DAVE WILLIAMS SECOND: MARA MURPHY

ACCEPT AND FILE MINUTES OF THE JANUARY 20, 2010 MEETING AS PRESENTED

Motion passed unanimously, with Craig Agler being absent.

5. ACCEPT AND FILE RIDERSHIP REPORT FOR NOVEMBER 2009

Jason Andrews, UTU, said that the ridership has increased on routes serving Cabrillo College. Chair Gunther commented on the UC supplemental routes.

6. <u>ACCEPT AND FILE PARACRUZ OPERATIONS STATUS REPORT FOR NOVEMBER 2009</u>

Dave Williams asked why the Paracruz Status report is a month behind the Fixed Route Ridership Report. There was a discussion about the one-month discrepancy between the two reports, and the committee agreed to wait for an answer from April Warnock. Ciro Aguirre said he would also look in to the matter.

7. REVIEW OF SCHEDULE OF OTHER TRANSIT-RELATED MEETINGS

There was a discussion about other transit-related committees and the duties of the MAC representative on BSAC.

8. CONSIDERATION OF APPOINTING BSAC REPRESENTATIVE

Dennis "Pop" Papadopulo said that he was willing to serve on the Bus Stop Advisory Committee.

ACTION: MOTION: MARA MURPHY SECOND: DAVE WILLIAMS

APPOINT DENNIS "POP" PAPADOPULO AS MAC REPRESENTATIVE TO THE METRO BUS STOP ADVISORY COMMITTEE (BSAC)

Motion passed unanimously, with Craig Agler being absent.

9. DISCUSSION OF FREQUENCY OF JANITORIAL SERVICES

Chair Gunther suggested that MAC postpone the discussion until such time that the Maintenance Manager is able to report on the matter. There was a discussion about the frequency of janitorial services at METRO facilities. Mara Murphy said that on a recent visit to the Watsonville Transit Center she observed that the restroom needed more cleaning. Chair Gunther asked about the procedure for reporting maintenance problems. Mary Ferrick said that maintenance problems can be reported on-line or via the Customer Service Department at METRO Center.

Ciro Aguirre stated that the janitorial services at WTC are handled by one of the tenants, and he added that due to frequent use, the cleaning of the restroom may have been very quick and not very thorough. Jason Andrews, UTU, suggested that cleaning the restrooms at night when WTC is closed would allow for a more thorough cleaning. Mr. Aguirre said that he would speak with the Facilities Maintenance Manager about the matter.

10. <u>STATUS OF PARATRANSIT LOADING ZONE SIGNAGE AT WATSONVILLE</u> TRANSIT CENTER

Mara Murphy said that she did not observe the sign on her last visit to the Watsonville Transit Center. Mary Ferrick said that the sign had been ordered. Ciro Aguirre said that the adhesive labels have not yet been received from the vendor, and the Facilities Maintenance Department still needed to fabricate the plate and sign post. Mr. Aguirre said that cutbacks have reduced the number of Maintenance personnel available and that the Facilities Maintenance Department has had to prioritize their tasks. Mr. Aguirre said that he was sure that the matter would be attended to as soon as possible.

11. DISTRIBUTION OF MAC VOUCHERS

Ciro Aguirre distributed METRO ride vouchers to the MAC members at this time.

12. COMMUNICATIONS TO METRO GENERAL MANAGER

MAC requested information regarding the state of the METRO budget and anticipated impacts to METRO service.

13. COMMUNICATIONS TO METRO BOARD OF DIRECTORS

None.

14. <u>ITEMS FOR NEXT MEETING AGENDA</u>

- Consideration of a quarterly MAC meeting schedule
- Discussion of the METRO budget and anticipated impacts to METRO service

ADJOURN

There being no further business, Chair Gunther thanked everyone for participating and adjourned the meeting at 7:35 p.m.

Respectfully submitted,

ANTHONY TAPIZ
Administrative Assistant

DATE: August 13, 2010

TO: Board of Directors

FROM: Angela Aitken, Finance Manager & Acting Assistant General Manager

SUBJECT: SANTA CRUZ METRO SYSTEM RIDERSHIP AND PERFORMANCE

REPORT FOR MAY 2010

I. RECOMMENDED ACTION

This report is for informational purposes only. No action is required

II. SUMMARY OF ISSUES

- Total ridership for the month of May 2010 was 563,819, which is a decrease of 8,490 riders or -1.5% versus May 2009.
- FY10 YTD ridership is down 273,500 riders or -4.9% compared to FY09 YTD.
- Routes in May 2010 with notable increases in comparison to May 2009 are: Route 69A-Santa Cruz/Capitola/Watsonville, Highway 17 Express, and Route 91-Santa Cruz/Watsonville Express.
- Routes in May 2010 with notable decreases in comparison to May 2009 are: Route 12-University/Eastside District, Route 54-Capitola/Aptos/La Selva, and Route 68N-Beach/Broadway/Portola
- There were 32.08 hours of dropped service amounting to 427.68 miles of dropped service in May 2010.
- Seven (7) buses reported issues with lifts while in service.

III. DISCUSSION

In the twenty (20) weekdays, ten (10) weekend days, and one (1) holiday of May 2010, Santa Cruz METRO's total ridership was 563,819 riders. This was a loss from the previous year, decreasing by 8,490 riders or -1.5%. Stable fuel prices, along with unemployment in Santa Cruz County at nearly 13.5% (last updated June 15, 2010) in May 2010, has decrease the demand for public transportation which most likely explains the drop in overall ridership. In total, FY10 YTD ridership is 5,358,194 which is down 273,500 riders from the FY09 YTD ridership of 5,631,694 or simply -4.9%.

Routes 69A, Highway 17 Express, and 91X all show significant growth from the previous May, gaining at least 3.4% ridership increase from May 2009. All three of these routes serve a common purpose as express or limited express commuter service either intra-city or intra-county. Strong ridership on these routes could indicate that employment opportunities have increased resulting in demand for commuter based transit service.

Routes 12, 54, and 68N have seen significant recessions and have contributed to poor ridership. Each of these under performing routes has their unique issues. Route 12, a University route from the eastside, is consistently underutilized by UCSC students and staff due to operating only once per day. Route 54 has also lost ridership due to inconvenient cycle times and low frequency. Finally, Route 68N has under performing ridership especially in the inbound direction from lack of demand for night transit service from Live Oak to Santa Cruz.

There were 32.08 dropped service hours amounting to 427.68 miles of dropped service mostly due to lack of available bus operators and mechanical issues. During service, seven (7) buses reported issues with the passenger lifts.

IV. FINANCIAL CONSIDERATIONS.

Revenue derived from passenger fares and passes are reflected in the FY10 Revenue.

V. ATTACHMENTS

Attachment A: May 2010 Ridership Report

Attachment B: May 2009 Ridership Report

Attachment C: FYTD % Change in Ridership

Attachment D: Route by Route Ridership

Attachment E: Dropped Service for FY10

Attachment F: In Service Passenger Lift Problems

Prepared by: Erich Friedrich, Jr. Transportation Planner.

Date Prepared: July 14, 2010

ROUTE	Miles	Hours	UC	UC Staff	Cabrillo	Full Fare	Tickets S	S/D Fare	Day Pass	S/D Day	Passes/ Free Fare	Pacific	Total	Passengers Per Mile	Passengers	Wheelchair	Bike
10	5,202.60	835.83	27.795	1,587	163	773	44	63	8		928		31,376			4 23	1010
13	2,198.40	188.00	11,325	577		242	40	17	4	3	393		12,648				
15	7,565.17	635.20	40,529	1,745		947	34	84	10	8	1,154	9	44,749				1527
16	15,033.10	1,220.07	91,322	3,416		3,133	108	210	22	13	2,710	17	101,475	6.75	83.17		3166
19	5,590.08	421.01	26,526	686	282	813	33	112	2	16	1,286	8	30,070	5.38		7	896
3	2,272.40	164.66	451	138	324	089	64	175	20	16	1,384	102	3,354				
4	1,567.70	163.00	156	36	141	404	208	154	14	22	3,321	9	4,462			7 85	82
7	1,042.00	93.34	92	17	43	70	27	81	1	30	909	0	196				
6	433.64	23.00	28	15	2	103	8	2	0	0	289	0	447				
12A	263.28	19.00	175	125	8	15	7	3	2	1	24	0	096				
20	6,117.15	407.51	19,664	852	410	1,117	83	169	25	11	1,637	158	24,126		59.20	1	
27x	1,405.60	120.00	4,894	226		26	11	1	1	0	141	1	5,352		44.60		
31	2,163.28	114.00	78	28	96	497	27	29	9	1	848	1	1,611	0.74	14.13	3 13	107
32	714.84	42.34	12	5	15	242	7	3	2	0	257	0	543	0.76	12.82	2	3.
33	498.60	23.00	0	0	6	113	1	1	0	0	209	0	333			0 8	
34	279.20	17.66	0	0	0	69	4	0	0	0	214	0	287		16.25		
35	38,468.43	1,926.16	1,338	456	2,046	12,040	872	1,246	232	172	22,971	4	41,377	1.08		88 88	2136
40	2,434.00	66.86	51	12		783	16	9	10	11	699	0	1,636			3 1	63
41	2,971.35	123.33	422	119		536	17	31	11	4	748	0	1,967		15.95	5 3	201
42	3,388.70	125.84	283	27	22	466	17	76	3	2	508	6	1,481				169
53	1,113.60	78.66	4	6		156	11	44	80	9	322	0	589			9 27	15
54	1,938.90	109.34	6	12		258	15	78	7	6	443	0	931				
55	2,697.20	183.34	31	12	1	614	49	144	80	29	2,020	1	4,237				
26	2,105.80	93.00	3	6		319	37	69	24	7	593	0	1,387				
99	6,529.96	561.84	1,600	371		4,607	415	726	29	54	8,161		16,775		29.86		646
89	5,001.40	408.51	1,661	250		2,674	193	324	69	33	4,931	5	10,600			,	
08N	1,846.50	132.99	523	42		822	18	45	-	1	890	7	2,485				
69	3,346.70	302.17	1,099	237		2,416	172	257	27	21	3,816	11	8,505			5 67	
69A	14,532.19	780.16	1,275	418		9,221	923	1,292	140	113	10,214	12	24,554				_
N69	1,659.90	133.32	379	125		809	21	51	0	- !	1,144		2,741				
M69	14,100.52	784.67	1,616	462		8,711	929	994	140	110	10,993	32	27,818				,
20	2,878.10	236.66	384	22		1,292	116	153	22	23	2,745		7,749				
71	48,586.77	2,777.17	3,058	1,036	11,	27,160	2,459	3,380	274	249	31,168	7	79,978			7	39
72	5,260.08	254.34	4	15		1,884	139	321	21	24	1,531		4,265		16.7		
74	3,216.98	188.34	2	10		1,713	95	252	2	11	1,038		3,242				47
75	6,598.80	397.50	27	21		3,854	250	658	22	37	3,282	0	8,481			114	183
92	2,102.48	110.83	14	15		485	34	93	6	10	517	0	1,200				
62	1,569.26	91.66	16	6	194	477	89	113	12	46	831	0	1,766	1.13	19.27	7 93	28
88	07 007 1	00000	0.50	1 4 4 4 4 4 4 4 4 4 4 4 4 4 4 4 4 4 4 4		1 400	077	č	į	10	1 101		1044				
XL6	3,600.46	239.03	717	141	1,10	1,433	312	64	00	0	01,040		2,044				154
oc supp.	1,091.02	110.74	0,030	413		C + 0	1 0	ი ւ	- 0	0 0	91	4 4	1,329	3.00	02.70		
Night Owl	1,685.44	102.66	6,105	31	14	325	^	2	0	0	112		9,600			0	219
TOTAL	233,871.61	14,845.67	250,599	14,063		92,209	7,617	11,614	1,329	1,122	126,662	469	535,497	2.29	36.07	7 2,323	20,359
			VTA/SC							Passes/				Passenge	Passen		
ROUTE			Day Pass	CalTrain	Pace	Fare							9 9 9 9 9	- 111			i
					200		Crets	Riders	Day Pass	Free Kides			RIDEKSHIP	Per MIIe	Per Hour	wneelchair	

Attachment B

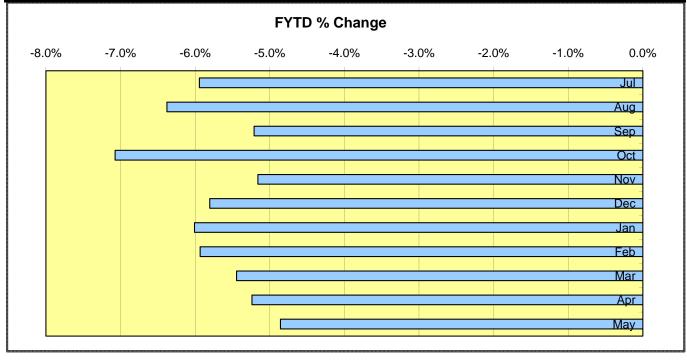
Santa Cruz METRO May 2009 Ridership Report

Bike	1,087	386	1,614	3,378	1,055	111	72	10	10	20	841	296	112	20	0	-	2,155	145	161	168	21	37	149	34	604	366	128	353	842	153	1,016	276	3,713	91	18	141	14	12	į	347	230	198	20 415	1	Bike	1,687
Wheelchair	27	0	13	25	11	10	20	2	2	0	8	1	8	0	0	0	82	2	1	1	28	11	105	25	139	62	21	98	266	19	174	65	492	22	21	87	8	97		10	1	-	900 6	2,000,1	Wheelchair	62
Per Mile	6.70	2.66	6.33	08.90	4.83	1.42	3.16	0.89	1.00	4.44	3.96	2.99	0.76	0.77	0.76	1.10	1.14	0.76	0.62	0.37	0.65	0.48	1.62	0.59	2.62	2.20	1.46	2.84	1.58	1.70	1.92	2.83	1.63	0.80	0.97	1.30	0.47	1.36		0.87	4.37	#DIV/0i	2 33	Passengers	Per Hour	0.56
Per Hour	61.58	53.69	63.76	62.98	52.15	13.70	22.35	9.25	18.00	50.04	43.02	27.20	12.18	12.22	16.32	17.38	20.47	15.74	11.83	8.54	6.49	6.83	19.70	12.22	24.09	21.03	17.62	24.41	25.26	18.22	29.34	31.78	24.00	12.68	12.60	18.99	7.96	14.42	1	15.99	57.00	#DIV/0i	34 20	_		16.16
Ridership	34,844	12,438	47,855	103,147	29,754	3,225	4,469	931	432	1,168	24,200	4,206	1,616	220	381	307	43,670	1,854	1,833	1,238	725	1,047	4,366	1,242	17,122	11,014	2,702	9,517	22,936	2,824	27,052	8,156	79,226	4,202	3,120	8,573	982	2,134		4,8/6	8,269	7,359	545 562	200,010	RIDERSHIP	26,747
other Fares	1	-	9	8	4	99	2	3	0	0	93	2	0	0	0	0	13	1	0	1	0	0	0	0	3	1	0	9	5	0	17	21	58	0	0	0	0	0		19	0	0	330	900		
Free Rides	998	311	1,226	2,983	1,081	1,369	3,198	571	209	34	1,563	126	754	311	272	173	23,036	910	701	349	401	493	1,805	526	7,849	5,146	1,042	4,268	9,288	1,033	9,961	2,608	29,348	1,417	1,023	2,300	425	904		1,530	26	122	121 588			
Day Pass	7	2	9					14	0	0	12	0	3	0	0	0	168		9	9	2	5	21	4	80			. 21			. 64		.,	35			3	46		18	0	0	1115	Pas	Free	10,361
Day Pass	52 11	16 4	11	32 29		119 26	10	75 1	7	1	14	2 0	21 10	0 6	4 0	2 3	305	52 24	13	2 89	19 1	31 6	13 13	2 69	73				33 105		16 97		(*)	72 23		22 66	13 7	36 13		98	3	0 9	1 447		Day P	
Rider							246				117						1,467						112						1,2			220						236					12.061		Ŗ	1,583
Tickets	780 33	7.2		30 95				79 57			38 72	7 79	35		91	52	_		37 20				24 45								33 631		2,2			. 7		36 115		3 310	56		7 181	_	Ę	1,295
o Fare	198 78	78 272	370 1,074	726 3,660	١,	312 58	191 38	73	11 15	6 34	1,16	11 (182 522	24 178	3 2	0 125	13	24 74			45 18		51 524		4	2			57 8,664				•			4		171 636	ľ	5,1		34 391	56 94 128			175 13,130
, Cabrillo						54 3.	45 19	. 2	16	183			45 18	9	9	0	77 2,664	15	68	31	13 ,	9 1.	1,751	9 3(232 59					12			37 3	6	1		123 1,229		28			n Pass	89
Faculty	1				1,048			,				4 203		4	0	1	5 477					4		8	9 229								1,048				6	2					13 022		CalTra	8
Student	31,434	11,240	43,299	92,449	26,229	572	188	46	25	606	20,071	3,794	44	14			1,376	45	306	245	16	14	46		1,849	1,603	501	1,229	1,427	507	1,768	330	3,301	-	12	44	-1	12		164	7,756	6,745	+	VTA/SC	Day Pass	
Miles	5,202.60	2,198.40	7,565.17	16,369.08	6,165.58	2,272.40	1,415.10	1,042.00	433.64	263.28	6,117.15	1,405.60	2,131.64	714.84	498.60	279.20	38,468.43	2,434.00	2,971.35	3,388.70	1,113.60	2,186.70	2,697.20	2,105.80	6,529.96	5,001.40	1,846.50	3,346.70	14,532.19	1,659.90	14,100.52	2,878.10	48,586.77	5,260.08	3,216.98	6,598.80	2,102.48	1,569.26		5,600.48	1,891.02		234 161 21			47,823.82
Hours	565.83	231.66	750.54	1,637.85	570.51	235.32	200.00	100.68	24.00	23.34	562.50	154.66	132.66	45.00	23.34	17.66	2,133.49	117.82	155.00	145.01	111.66	153.32	221.68	101.66	710.84	523.84	153.33	389.82	908.17	155.00	922.17	256.66	3,301.00	331.34	247.68	451.49	123.33	148.00		305.01	145.08		17 487 95	-		1,654.65
ROUTE	10	13	15	16	19	3	4	7	6	12A	20	27x	31	32	33	34	35	40	41	42	53	54	22	26	99	89	089	69	69A	N69	M69	20	71	72	74	75	92	79	88	91x	UC Supp.	Night Owl	TOTAL		ROUTE	17

Attachment C

FYTD % Change in Ridership Through May2010

	FY10 YTD Ridership	FY09 YTD Ridership	Difference	% Change
Jul	335,537	356,739	-21,202	-5.9%
Aug	650,763	695,099	-44,336	-6.4%
Sep	1,107,101	1,167,955	-60,854	-5.2%
Oct	1,756,415	1,890,113	-133,698	-7.1%
Nov	2,286,450	2,410,825	-124,375	-5.2%
Dec	2,633,869	2,796,142	-162,273	-5.8%
Jan	3,151,955	3,353,465	-201,510	-6.0%
Feb	3,671,110	3,902,693	-231,583	-5.9%
Mar	4,210,465	4,452,941	-242,476	-5.4%
Apr	4,794,375	5,059,385	-265,010	-5.2%
May	5,358,194	5,631,694	-273,500	-4.9%
Jun				



Attachment D

Route by Route Ridership

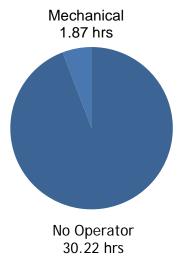
		May 2010				
	Route	Destination	FY10	FY09	+/- from	%
			Riders	Riders	last year	
1	27x	University Express	5,352	4,206	1,146	27.2%
2	76	Corralitos/Buena Vista	1,200	982	218	22.2%
3	42	Davenport/Bonny Doon	1,481	1,238	243	19.6%
4	56	Capitola/La Selva	1,387	1,242	145	11.7%
5	41	Bonny Doon	1,967	1,833	134	7.3%
6 7	69A 17	Santa Cruz/Capitola/ Watsonville Santa Cruz/San Jose	24,554 28,322	22,936 26,747	1,618 1,575	7.1% 5.9%
8	3	Natural Bridges	3,354	3,225	1,373	4.0%
9	74	Ohlone Parkway/Rolling Hills	3,242	3,120	127	3.9%
10	7	Beach St	967	931	36	3.9%
11	9	Prospect Heights	447	432	15	3.5%
12	91	Santa Cruz-Watsonville Express	5,044	4,876	168	3.4%
13	69W	Santa Cruz/Capitola/Cabrillo Watsonville	27,818	27,052	766	2.8%
14	13	University via Walnut	12,648	12,438	210	1.7%
15	72	Corralitos	4,265	4,202	63	1.5%
16	19	University via Lower Bay	30,070	29,754	316	1.1%
17	71	Watsonville/Santa Cruz	79,978	79,226	752	0.9%
18	4	Harvey West/Emeline	4,462	4,469	-7	-0.2%
19	20	University via Westside	24,126	24,200	-74	-0.3%
20	31	Santa Cruz/Scotts Valley	1,611	1,616	-5	-0.3%
21	75	Green Valley	8,481	8,573	-92	-1.1%
22	32	Santa Cruz/Scotts Valley	543	550	-7	-1.3%
<i>23</i>	16	University via Laurel East	101,475	103,147	-1,672	-1.6%
24 25	66 69N	Live Oak via 17th Avenue Santa Cruz/Capitola Cabrillo Night	16,775 2,741	17,122 2,824	-347 -83	-2.0% -2.9%
26 26	55	Capitola/Rio Del Mar	4,237	4,366	-03 -129	-3.0%
20 27	68	Live Oak via Broadway/Portola	10,600	11,014	-414	-3.8%
28	70	Santa Cruz/Cabrillo	7,749	8,156	-407	-5.0%
29	35	San Lorenzo Valley	41,377	43,670	-2,293	-5.3%
30	15	University via Laurel West	44,749	47,855	-3,106	-6.5%
31	34	South Felton	287	307	-20	-6.5%
32	68N	Beach/Broadway/Portola Night	2,485	2,702	-217	-8.0%
33	10	University via High St.	31,376	34,844	-3,468	-10.0%
34	N/O	University Night Owl	6,600	7,359	-759	-10.3%
<i>35</i>	69	Santa Cruz/Capitola	8,505	9,517	-1,012	-10.6%
36	54	Capitola/Aptos/La Selva	931	1,047	-116	-11.1%
37	20D	Route 20 Supplemental	7,329	8,269	-940	-11.4%
<i>38</i>	40	Davenport	1,636	1,854	-218	-11.8%
39	33	Lompico	333	381	-48	-12.6%
40 41	79	East Lake	1,766	2,134	-368	-17.2%
41 42	12	University/Eastside Direct	960	1,168	-208 126	-17.8%
42 43	53 88	Capitola/Dominican Armory	589	725 0	-136 0	-18.8% N/A
	TALS	Armory	563,819	572,309	-8,490	-1.5%
101	HLJ		503,019	312,309	-0,490	-1.5%

Attachment E

Dropped Service for FY10

	FY	707	FY	′08	F۱	/09	FY	'10
	Dropped	Dropped	Dropped	Dropped	Dropped	Dropped	Dropped	Dropped
	Hours	Miles	Hours	Miles	Hours	Miles	Hours	Miles
July	5.02	96.88	5.53	90.97	81.53	1482.81	10.35	208.64
August	15.02	276.46	4.93	110.45	1.13	23.95	32.77	894.57
September	11.30	160.72	9.00	191.05	11.50	194.51	17.30	240.17
October	37.52	540.19	9.52	122.24	29.75	555.98	13.02	234.98
November	37.55	477.48	3.32	45.89	11.60	59.92	14.75	180.63
December	6.08	143.84	18.97	241.87	1.58	26.64	9.40	220.62
January	12.24	188.23	49.20	453.86	0.97	10.95	11.10	196.58
February	13.07	188.23	53.53	717.31	25.18	488.75	2.97	37.97
March	7.13	133.30	22.50	315.63	18.73	452.08	50.77	569.32
April	4.85	43.67	40.75	586.55	19.57	310.04	26.68	404.73
May	16.00	241.42	16.40	246.82	19.33	284.60	32.08	427.68
June	62.19	802.29	52.05	882.35	5.85	73.64		
TOTAL	227.96	3,292.71	285.70	4,004.99	226.74	3,963.85	221.19	3,615.88

Dropped Service Breakdown for May 2010



Attachment F

SANTA CRUZ METROPOLITAN TRANSIT DISTRICT

PASSENGER LIFT PROBLEMS

MONTH OF MAY 2010

BUS#	DATE	DAY	REASON
2230 D/C LF 40	3-May	Monday	Safety bar won't adjust up/down, out/in.
2201 CNG LFF 40	3-May	Monday	Sometimes the kneel does not raise.
2808 C 40 LF 08	5-May	Wednesday	W/C securement seat won't collapse-driver's side.
2202 CNG LFF 40	10-May	Monday	Ramp and lift not working.
2218 D/C LF 35	13-May	Thursday	Front W/C tie down on R side is soaking wet w/an unknown liquid.
2813 C 40 LF 08 2212 D/C LF 35	27-May 27-May	Thursday Thursday	Curbside W/C belt push pad is not working. Curb-side W/C passenger bell does not work.

F	New Flyer
G	Gillig
С	Champion
LF	Low Floor Flyer
GM	GMC
CG	CNG
CN	SR855 & SR854
OR	Orion/Hwy 17

Note: Lift operating problems that cause delays of less than 30 minutes.

DATE: August 13, 2010

TO: Board of Directors

FROM: Angela Aitken, Finance Manager & Acting Assistant General Manager

SUBJECT: HIGHWAY 17 EXPRESS SERVICE REPORT FOR MAY 2010

I. RECOMMENDED ACTION

This report is for informational purposes only. No action is required

II. SUMMARY OF ISSUES

- Total ridership for the month of May 2010 was 28,322, which is an increase of 1,584 riders or 5.9% from May 2009.
- FY10 average ridership per weekday was 960. This is an 4.7% decrease from FY09
- FY10 riders per revenue hour were 16.50 riders per hour, which is a 5.2% decrease from FY09.
- May 2010 Highway 17 Express operating costs was \$147,358.46 with May 2010 fare revenue at \$99,188.29 and additional funds from AMTRAK and SJSU at \$12,575.30 resulting in a 75.8% cost recovery ratio.

III. DISCUSSION

In the twenty (20) weekdays, ten (10) weekend days, and one (1) holiday of May 2010, the Highway 17 Express total ridership was 28,322 riders. This was a gain from the previous year, increasing by 1,584 riders or simply 5.9%. This gain is due to ridership "leveling off" after a large spike in FY09 which was followed by retracting ridership in the majority of FY10.

FY10 average weekday ridership on the Highway 17 Express was 960 riders per weekday, a 4.7% decrease from 1,007 riders per weekday in FY09. Simultaneously Highway 17 Express has seen an 5.2% decrease in riders per revenue hour from 17.39 riders per revenue hour to 16.50 riders per revenue hour. These decreases in ridership are most likely due to stable gasoline prices as well as continually high unemployment rates in both Santa Clara and Santa Cruz counties.

The operating cost of the Highway 17 Express for May 2010 was \$147,358.46. A respectable 75.8% of the operating costs were recovered from fare revenue of \$99,188.29 and additional funds from AMTRAK and SJSU of \$12,575.30 totaling to \$111,763.59 in May 2010. Please see attachments regarding these figures.

IV. FINANCIAL CONSIDERATIONS.

Revenue derived from passenger fares and passes are reflected in the FY10 Revenue.

V. ATTACHMENTS

Attachment A: Highway 17 Express Operating Statistics Summary Fiscal Year 2010

Attachment B: Highway 17 Express Revenue & Expenditure Summary

Attachment C: Highway 17 Express Operating Statistics Summary Fiscal Year 2009

Prepared by: Erich Friedrich, Jr. Transportation Planner.

Date Prepared: July 14, 2010

Attachment A

Attachment B

HIGHWAY 17 EXPRESS
REVENUE & EXPENDITURE SUMMARY
FISCAL YEAR 2010

PERIOD	TOTAL COST *				REVE	VENUE					RATIOS	0 8		VTA C	VTA COST SUMMARY	MARY	JPA COST SUMMARY	ST RY
			PASSEN	PASSENGER FARE REVEN	REVENUE		ADDITIONAL FUNDS	AL FUNDS	TOTAL			Total Cost	Cost		VTA Fare		AGI. IATOT	IPA Cost
		FAREBOX	SCMTD Pass Sales	VTA Pass Sales	VTA EcoPass	Total Fare Revenue	SJSU** Funded	AMTRAK Funded	REVENUE	Ridership	Fare per Rider		2	Billed to VTA	Revenue	VTA Net Cost		per Rider
60, Inf	\$155,343.40	\$54,382.61	\$14,362.50	\$9,810.00	\$1,120.00	\$79,675.11		\$10,361.00	\$90,036.11	23,566	\$3.38	\$6.59	58.0%	\$43,583.65	\$10,930.00	\$32,653.65	\$65,307.29	\$2.77
Aug '09	\$148,122.32	\$57,058.06	\$15,222.50	\$9,360.00	\$940.00	\$82,580.56	\$279.28	\$10,361.00	\$93,220.84	24,127	\$3.42	\$6.14	62.9%	\$37,750.74	\$10,300.00	\$27,450.74	\$54,901.48	\$2.28
Sep '09	\$145,713.48	\$56,350.07	\$17,092.50	\$17,460.00	\$828.00	\$91,730.57	\$2,117.96	\$10,348.15	\$104,196.68	26,172	\$3.50	\$5.57	71.5%	\$39,046.40	\$18,288.00	\$20,758.40	\$41,516.80	\$1.59
Oct '09	\$152,325.81	\$63,785.70	\$18,733.50	\$15,750.00	\$924.00	\$99,193.20	\$2,489.96	\$10,460.59	\$112,143.75	29,411	\$3.37	\$5.18	73.6%	\$36,765.03	\$16,674.00	\$20,091.03	\$40,182.06	\$1.37
0, voN	\$141,545.21	\$67,168.82	\$17,159.50	\$15,930.00	\$716.00	\$100,974.32	\$2,198.20	\$10,870.85	\$114,043.37	27,204	\$3.71	\$5.20	%9.08	\$30,396.92	\$16,646.00	\$13,750.92	\$27,501.84	\$1.01
Dec '09	\$151,732.86	\$49,562.08	\$14,356.00	\$9,630.00	\$480.00	\$74,028.08	\$1,726.56	\$10,371.00	\$86,125.64	19,484	\$3.80	\$7.79	26.8%	\$42,913.61	\$10,110.00	\$32,803.61	\$65,607.22	\$3.37
Jan '10	\$145,542.10	\$58,924.22	\$15,357.50	\$9,630.00	\$800.00	\$84,711.72	\$655.52	\$10,544.09	\$95,911.33	23,695	\$3.58	\$6.14	65.9%	\$35,245.38	\$10,430.00	\$24,815.38	\$49,630.77	\$2.09
Feb '10	\$138,266.15	\$53,630.04	\$16,974.00	\$14,310.00	\$748.00	\$85,662.04	\$2,246.08	\$10,497.20	\$98,405.32	23,695	\$3.62	\$5.84	71.2%	\$34,988.41	\$15,058.00	\$19,930.41	\$39,860.83	\$1.68
Mar '10	\$156,545.79	\$65,602.59	\$16,689.00	\$14,850.00	\$856.00	\$97,997.59	\$2,030.08	\$10,573.01	\$110,600.68	27,578	\$3.55	\$5.68	70.7%	\$38,678.55	\$15,706.00	\$22,972.55	\$45,945.11	\$1.67
Apr '10	\$149,558.41	\$64,666.38	\$17,921.50	\$14,310.00	\$684.00	\$97,581.88	\$2,522.08	\$10,397.52	\$110,501.48	27,774	\$3.51	\$5.38	73.9%	\$34,522.47	\$14,994.00	\$19,528.47	\$39,056.93	\$1.41
May '10	\$147,358.46	\$69,100.29	\$17,342.00	\$11,970.00	\$776.00	\$99,188.29	\$2,138.20	\$10,437.10	\$111,763.59	28,322	\$3.50	\$5.20	75.8%	\$30,543.44	\$12,746.00	\$17,797.44	\$35,594.87	\$1.26
FYTD 2010	FYTD 2010 \$1,632,053.98	\$660,230.86	\$181,210.50	\$143,010.00	\$8,872.00	\$993,323.36	\$18,403.92	\$115,221.51	\$1,126,948.79	281,028	\$3.53	\$5.81	69.1%	\$404,434.60	\$151,882.00	\$252,552.60	\$505,105.19	\$1.80
FYTD 2009	FYTD 2009 \$1,624,876.07	\$607,341.55	\$173,233.00	\$174,870.00	\$11,584.00	\$967,028.55	\$18,412.04	\$112,902.89	\$1,098,343.48	292,235	\$3.31	\$5.56	%9'.29	\$449,720.30	\$186,454.00	\$263,266.30	\$526,532.59	\$1.80
Change	0.4%	8.7%	4.6%	-18.2%	-23.4%	2.7%	0.0%	2.1%	2.6%	-3.8%	%8.9	4.4%	2.2%	-10.1%	-18.5%	-4.1%	4.1%	-0.2%
														1			•	
FYTD 20 Passenger I	FYTD 2010 Percent of Passenger Fare Revenues	%9'99	18.2%	14.4%	%6:0													
5	2000]													

Abbreviations: SCMTD = Santa Cruz Metropolitan Transit Distric SJSU = San Jose State University

^{*} SCMTD Invoice ** Expenses for SJSU blocks less farebox for SJSU blocks

Attachment C

HIGHWAY 17 EXPRESS FISCAL YEAR 2009)PERA	TING	STATIS	OPERATING STATISTICS SUMMARY	SUMM,	۸R۲						
MONTHLY	Jul-2008 Aug-2008		Sep-2008	Oct-2008	Oct-2008 Nov-2008 Dec-2008	Dec-2008	Jan-2009 Feb-2009 Mar-2009	Feb-2009	Mar-2009	Apr-2009	May-2009	Jun-2009	
Total Ridership	25,909		27,827	31,546	28,009	21,008	24,835	25,969	26,615	27,596	26,738		
Avg. Weekday Ridership	959	977	1,101	1,142	1,142		933	1,066	955	1,023			
Avg. Saturday Ridership	540	266	220	625	292	422	559	580	290	613			
Avg. Sunday Ridership	531	265	200	269	099	324	488	584	649	099	v		
Total Service Days	33	31	30	31	30	31	31	28	31	30			
Number of Weekdays	22	21	21	23	18	22	21	20	22	22	2		
Number of Saturdays	4	2	4	4	2	4	5	4	4	4	5		
Numbers of Sundays	3 5	2	ς ,	4 60		2	2 2	4 (5	4	9 7		
Kevenue Hours	1,485	1,451	1,468	1,633	1,456	1,592	1,562	1,453	1,609	1,565	1,531		
OHABTEDIV			5			S			3			Š	
			3 6			20.00			3 :			ţ	
l otal Kidersnip			8,67 8,01 8,01			80,563			77,419				
Avg. Weekday Nidelship			710,1			1,024			983				
Avg. Saturday Nuelsing			22.2			787			573				
Revenue Hours	_		4 403			4 681			4 623				
			1, 100			.,			2-0,.				
FYTD	Jul-2008 14	Aug-2008	Sep-2008	Oct-2008	Nov-2008 Dec-2008 Jan-2009	Dec-2008	Jan-2009	Feb-2009	Feb-2009 Mar-2009	Apr-2009		May-2009 Jun-2009	
Total Ridership		52.092	79.919		139.474	160.482	185.317	211.286	237.901	265.497			
Avg. Weekday Ridership	959	968		1.046	1.063	1.018	1.006	1.013	1.006	1.008			
Avg. Saturday Ridership	540	554		570	569	547	549	552	556	561			
Avg. Sunday Ridership	531	548		292	592	549	540	545	556	565			
Revenue Hours	1,485	2,936	4,403	6,037	7,492	9,084	10,646	12,098	13,707	15,272	16,803		
	HIGHWAY 17 EXPRESS	AY 17 E	XPRESS	7.0					Ĺ	VT C	EVTD COMPARISON	Z	
Ave	Average Weekday		Ridership History	listory					•	2009 v	2009 vs. 2008	•	
)		•	•									
1 200										FY 2009	FY 2008		
				-	ı					Jul '08 to	Jul '07 to	Percent	
			-		-	=				May '09	May '08	Change	
S. S. S.	The second		7	7	7	-		# of	# of Weekdays	232	233		
19in		-		Ė		1000		Tota	Total Ridership	292,235	244,229	19.7%	
Rich		Ξ					!	Avg. Wkday Ridership	Ridership	1,007	851	18.4%	
	, , , , , , , , , , , , , , , , , , ,			E A S	ec m			Avg Sat Ridership	Ridership	566	443	27.8%	
200 -	****		-			200		Avg Sun Ridership	Ridership	571	450		
							ſ	Reve	Revenue Hours	16,803	15,845	%0'9	
Jul Aug Sep	Oct Nov	, Dec	Jan F	Feb Mar	Apr	May Ju	Jun	Riders Per Rev. Hour	Rev. Hour	17.14	15.52	10.4%	
IFY 2002	□ FY 2003	■ FY 2004	■ FY 2005	20					•				
9007	7007	7007		2									

DATE: August 13, 2010

TO: Board of Directors

FROM: Angela Aitken, Finance Manager & Acting Assistant General Manager

SUBJECT: UNIVERSITY OF CALIFORNIA – SANTA CRUZ

MONTHLY SERVICE REPORT FOR THE MONTH OF MAY 2010

I. RECOMMENDED ACTION

This report is for information purposes only. No action is required

II. SUMMARY OF ISSUES

- There were twenty (20) school-term days in both May 2010 and May 2009.
- Revenue received from UCSC was \$334,837.98 versus \$336,405.92 a decrease of 0.5%.
- System-wide UCSC ridership decreased by 6.7% FYTD.
 - Total student ridership decreased by 6.5% FYTD.
 - Total Faculty/Staff ridership decreased by 10.7% FYTD.
 - Average Student ridership per school day decreased by 4.2%.
 - Average Faculty/Staff ridership per weekday increased by 7.9%

III. DISCUSSION

For the month of May 2010, there were twenty (20) school-term days.

UCSC Revenue in May 2010 decreased a total of 1,567.94 or -0.5% over May 2009 due to drops in UCSC ridership. UCSC ridership for all Santa Cruz METRO service in May 2010 was negative compared to May 2009, with a decrease of 6.7% FYTD. Monthly comparisons included a 4.2% decrease in Average Student ridership per school day and a 7.9% increase in Average Faculty/ Staff ridership per weekday in May 2010 from May 2009. These variations in ridership are offset by underutilization of weekend transit service to and from the university, which has cause the overall decrease in UCSC ridership.

After several conversations with university staff, it has been determined that shifts in student demographics are mostly responsible for the losses in ridership. The university, in the previous year, has reduced the number of incoming first year Freshmen while simultaneously raising the number of accepted Junior transfer students. Of the two groups, Junior transfer students tend to be less transit dependent than first year Freshmen, therefore effect on ridership is negative even though UCSC attendance is slightly more than in previous years.

Board of Directors Board Meeting of August 13, 2010 Page 2

Please see attached charts and graphs that will depict average UCSC Student and Faculty/Staff ridership decreasing by 4.2% and increasing 7.9% respectively.

IV. FINANCIAL CONSIDERATIONS.

Total revenue received as of May 2010 is negative \$81,896.34 or -2.80% FYTD under May 2009 actuals.

V. ATTACHMENTS

Attachment A: Total UCSC Monthly Revenue

Attachment B: Total UCSC Ridership

Attachment C: Monthly UCSC Ridership

Attachment D: Total UCSC Student Ridership

Attachment E: Total UCSC Faculty/Staff Ridership

Prepared by: Erich Friedrich, Jr. Transportation Planner.

Date Prepared: July 14, 2010

Attachment A

Total UCSC Monthly Revenue

Date Re									
	Regular Student Bill	Regular Staff Bill	Night Owl Bill	Supplemental Bill	27x	TOTAL	Last Year	% Change	\$ Change
Jul-08 \$ 4	40,787.95	\$ 14,367.08	'	\$ 9,719.80	·	\$ 64,874.83	\$ 48,944.00	32.5%	\$ 15,930.83
Aug-08 \$ 4	43,773.78	\$ 16,273.16	ı	\$ 10,973.81		\$ 71,020.75	\$ 55,280.33	28.5%	\$ 15,740.42
s	151,871.29	\$ 18,162.59	\$ 3,763.96	\$ 2,563.82	\$ 2,007.46	\$ 178,369.12	\$ 126,441.28	41.1%	\$ 51,927.84
Oct-08 \$ 40	408,791.24	\$ 21,030.79	\$ 13,538.41	\$ 1,999.52	\$ 5,435.42	\$ 450,795.38	\$ 373,239.85	20.8%	\$ 77,555.53
Nov-08 \$ 27.	274,825.68	\$ 15,381.16	\$ 10,512.74	\$ 5,500.47	3,989.36	\$ 310,209.41	\$ 278,625.33	11.3%	\$ 31,584.08
Dec-08 \$ 12	129,527.31	\$ 11,581.57	\$ 4,892.43	\$ 3,560.21	\$ 2,118.85	\$ 151,680.37	\$ 144,450.71	2.0%	\$ 7,229.66
Jan-09 \$ 32	324,761.80	\$ 15,605.62	\$ 11,679.83	\$ 297.04	\$ 3,803.13	\$ 356,147.42	\$ 291,196.34	22.3%	\$ 64,951.08
Feb-09 \$ 31	313,712.45	\$ 16,053.38	\$ 12,788.37	\$ 893.73	\$ 4,582.22	\$ 348,030.15	\$ 316,841.16	%8'6	\$ 31,188.99
Mar-09 \$ 25	256,439.79	\$ 16,335.68	09'562'2	\$ 1,419.89	\$ 4,529.94	\$ 286,520.90	\$ 248,308.68	15.4%	\$ 38,212.22
Apr-09 \$ 33	337,553.59	\$ 16,412.05	\$ 13,858.64	\$ 627.89	\$ 6,013.28	\$ 374,495.45	\$ 344,270.47	8.8%	\$ 30,224.98
May-09 \$ 30	300,396.54	\$ 15,066.45	\$ 12,869.92	\$ 1,647.19	\$ 6,425.82	\$ 336,405.92	\$ 323,061.52	4.1%	\$ 13,344.40
Jun-09 \$ 13	136,348.98	\$ 14,611.75	\$ 4,245.33	\$ 1,648.20	\$ 3,218.69	\$ 160,072.95	\$ 155,257.04	3.1%	\$ 4,815.91
FY 2009 \$ 2,718	\$ 2,718,790.40	\$ 190,881.28	\$ 95,945.23	\$ 40,881.57	\$ 42,124.17	\$ 3,088,622.65	\$ 2,705,916.71	14.1%	\$382,705.94
				FY 10 UCSC Revenue	3 Revenue				
Rei	Regular	Regular Staff	Night Owl	Supplemental	^26	TOTAL	l act Voar	% Change	¢ Change
	Student Bill	Bill	Bill	Bill	Z1 X	101	Last real	/o Cilaliye	ф Спапуе
Jul-09 \$48,	\$48,734.00	\$13,306.66				\$62,040.66	\$ 64,874.83	-4.4%	-\$2,834.17
Aug-09 \$41;	\$41,885.71	\$13,429.30				\$55,315.01	\$ 71,020.75	-22.1%	-\$15,705.74
Sep-09 \$153	\$153,393.69	\$15,756.32	\$2,760.13	\$652.54	\$2,408.04	\$174,970.72	\$ 178,369.12	-1.9%	-\$3,398.40
Oct-09 \$385	\$385,944.49	\$16,972.17	\$10,275.05	\$0.00	\$4,055.38	\$417,247.09	\$ 450,795.38	-7.4%	-\$33,548.29
Nov-09 \$291	\$291,654.82	\$15,207.74	\$7,550.34	\$918.86	\$4,427.86	\$319,759.62	\$ 310,209.41	3.1%	\$9,550.21
Dec-09 \$115	\$115,072.85	\$11,307.11	\$3,421.37	\$1,091.96	\$1,985.66	\$132,878.95	\$ 151,680.37	-12.4%	-\$18,801.42
Jan-10 \$331	\$331,619.03	\$15,284.03	\$8,693.45	\$0.00	\$3,366.77	\$358,963.28	\$ 356,147.42	0.8%	\$2,815.86
Feb-10 \$302	\$302,031.88	\$15,521.39	\$9,450.70	\$0.00	\$3,594.24	\$330,598.21	\$ 348,030.15	-2.0%	-\$17,431.94
Mar-10 \$258	\$258,226.37	\$17,196.20	\$7,032.35	\$1,954.18	\$5,453.59	\$289,862.69	\$ 286,520.90	1.2%	\$3,341.79
Apr-10 \$335	\$335,640.76	\$17,968.82	\$11,416.52	\$924.71	\$4,228.34	\$370,179.15	\$ 374,495.45	-1.2%	-\$4,316.30
May-10 \$302	\$302,677.34	\$17,018.18	\$9,891.33	\$894.26	\$4,356.87	\$334,837.98	\$ 336,405.92	%9:0-	-\$1,567.94
Jun-10									
FY 2010 Total \$2,566	\$2,566,880.94	\$168,967.92	\$70,491.24	\$6,436.51	\$33,876.75	\$2,846,653.36	\$2,928,549.70	-2.80%	-\$81,896.34

Attachment B

Total UCSC Ridership

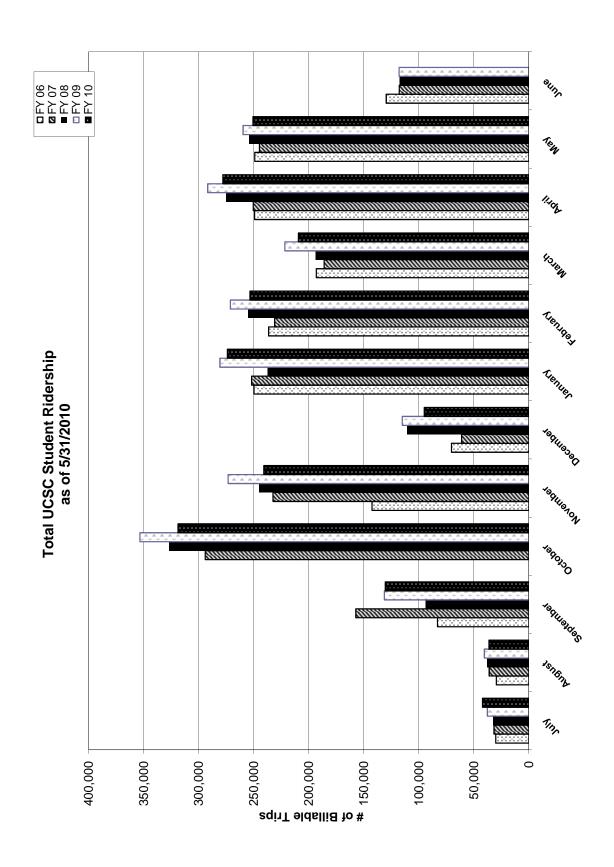
						FY 2009 U	FY 2009 UCSC Ridership	d					
Year	July	August	September	October	November	December	January	February	March	April	Мау	June	Total
Student	37,662	40,419	131,263	353,320	273,202	114,975	280,693	271,143	221,642	291,749	259,634	117,847	2,393,549
Staff	13,266	15,026	15,698	18,177	15,302	11,263	13,488	13,875	14,119	14,185	13,022	12,629	170,050
Total	50,928	55,445	146,961	371,497	288,504	126,238	294,181	285,018	235,761	305,934	272,656	130,476	2,563,599
					Percentage I	Difference Be	Percentage Difference Between This Year and Last Year	ear and Last	Year				
Student	15.3%	7.1%	39.9%	8.1%	11.5%	4.0%	18.4%	6.4%	14.4%	6.1%	2.1%	0.4%	%6.6
Staff	-15.5%	-11.5%	1.9%	-4.7%	-2.9%	-1.0%	-14.9%	-19.8%	-14.0%	-23.3%	-27.6%	-15.3%	-12.9%
Total	2.3%	1.3%	34.5%	7.4%	10.7%	3.5%	16.3%	4.7%	12.2%	% E' 7	%1.0	-1.4%	8.0%
						FY 2010 U	FY 2010 UCSC Ridership	ġ					
Year	July	August	September	October	November	December	January	February	March	April	Мау	June	Total
Student	42,121	36,202	130,437	318,699	240,838	95,023	273,839	253,307	209,334	277,945	250,573		2,128,318
Staff	11,501	11,607	13,030	14,015	12,558	9,337	12,621	12,978	14,039	14,849	14,063		140,598
Total	53,622	47,809	143,467	332,714	253,396	104,360	286,460	266,285	223,373	292,794	264,636	0	2,268,916
					Percentage I	Difference Be	Percentage Difference Between This Year and Last Year	ear and Last	Year				
Student	11.8%	-10.4%	<i>%9:0-</i>	%8′6-	-11.8%	-17.4%	-2.4%	%9:9-	-5.6%	%2.4-	% 5 .E-		
Staff	-13.3%	-22.8%	-17.0%	-22.9%	-17.9%	-17.1%	-6.4%	-6.5%	%9.0-	4.7%	8.0%		
Total	2.3%	-13.8%	-2.4%	-10.4%	-12.2%	-17.3%	-2.6%	-6.6%	-5.3%	% E' -	%6'Z-		
				UCSC Ride	UCSC Ridership FYTD	FYTD 2009	FYTD 2010						
				Stu	Student	2,275,702	2,128,318	-6.5%					
				1S	Staff	157,421	140,598	-10.7%					
				10	TOTAL	2,433,123	2,268,916	%2'9-					

Attachment C

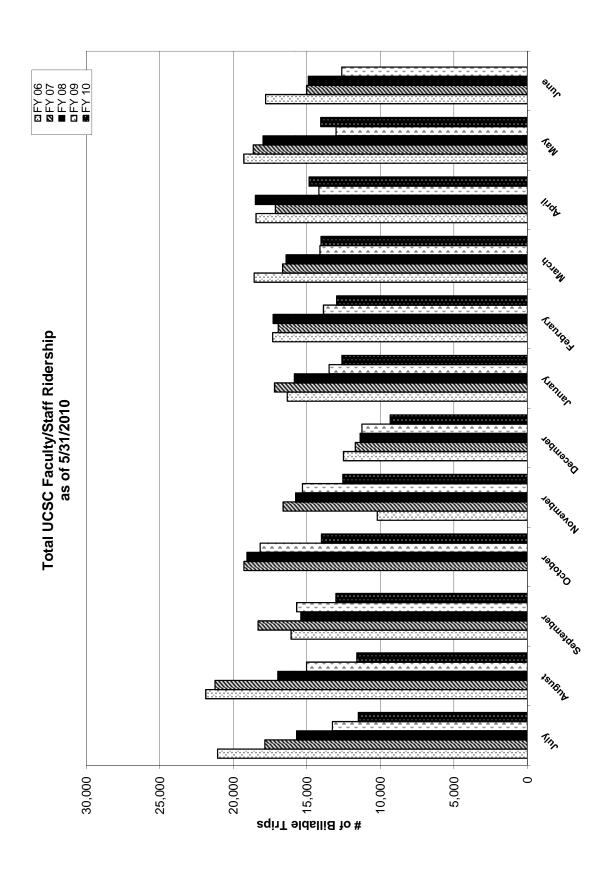
Monthly UCSC Ridership

May 2010	Stu	Student Ridership	ship	Faculty	Faculty/ Staff Ridership	lership	Average Per	Average Student Ridership Per School Day	dership	Avera Riders	Average Faculty/Staff Ridership Per Weekday	/Staff zekday
	FY 10	$\rm FY~09$	%	FY 10	FY 09	%	FY 10	FY 09	%	FY 10	FY 09	%
Regular Service	232,738	242,002	-3.8%	13,393	12,392	8.1%	10,410.3	10,883.3	-4.3%	2.699	619.6	8.1%
Supple- mental	6,836	7,756	-11.9%	413	379	9.0%	341.8	387.8	-11.9%	20.7	19.0	9.0%
Night Owl	6,105	6,745	-9.5%	31	58	-46.6%	305.3	337.3	-9.5%	1.6	2.9	-46.6%
27x	4,894	3,794	29.0%	226	203	11.3%	244.7	189.7	29.0%	11.3	10.2	11.3%
TOTAL	250,573	250,573 260,297	-3.7%	14,063	13,032	7.9%	11,302.0	11,302.0 11,798.0 -4.2%	-4.2%	703.2	651.6	7.9%

Attachment D



Attachment E



DATE: August 13, 2010

TO: Board of Directors

FROM: Frank L. Cheng, Project Manager

SUBJECT: CONSIDERATION OF METROBASE STATUS REPORT

I. RECOMMENDED ACTION

That the Board of Directors accept and file the MetroBase Status Report.

II. SUMMARY OF ISSUES

- Maintenance Building
 - o On July 2, 2010, METRO received substantial completion on the second half of the Maintenance Building.
 - o In preparation for substantial completion, Diama Shield LLC was scheduled to start their work on July 12, 2010 for an epoxy floor. Their first stage took approximately a week.
 - o On July 19, 2010, METRO relocated all equipment from the first half of the building to the second half.
 - o On July 26, 2010, Diama Shield LLC commenced the epoxy work on the first half of the Maintenance Building and completed whole job on August 1, 2010.
 - o West Bay is continuing minor punch list items
 - o Harris & Associates is continuing to close out documents for project.
 - On August 13, 2010, METRO staff is presenting a staff report for transferring funds for RNL Design and Harris & Associates services requested by West Bay to correct their mistakes in structural design.
 - On August 13, 2010, METRO staff is presenting a staff report for extending West Bay contract expiration date while maintaining construction completion date stated in contract and change orders.
- Operations Building
 - o RNL has repackaged the Operations Building.
 - o Invitation For Bids(IFB) is pending State release of Proposition 1B Bond Funds.
- Vernon Administration Building
 - o On December 5, 2009, METRO relocated to 110 Vernon Street, Santa Cruz
 - Harris & Associates is assisting in closeout documents with DMC Construction.

III. DISCUSSION

On July 2, 2010, METRO received substantial completion on the second half of the Maintenance Building. In preparation for substantial completion, Diama Shield LLC was scheduled to start their work on July 12, 2010 for an epoxy floor. Their first stage will take approximately a week. On July 19, 2010, METRO relocated all equipment from the first half of the building to the second half. On July 26, 2010, Diama Shield LLC commenced the epoxy work on the first half of the Maintenance Building and completed the work on August 1, 2010. METRO is fully utilizing the entire Maintenance Building.

West Bay is continuing minor punch list items. Harris & Associates is continuing to close out documents for project. Harris & Associates is awaiting valid documentation from West Bay Builders to substantiate their claims.

On August 13, 2010, METRO staff is presenting a staff report for transferring funds for services by RNL Design and Harris & Associates requested by West Bay to correct their mistakes in structural design. On August 13, 2010, METRO staff is presenting a staff report for extending West Bay contract expiration date while maintaining construction completion date stated in contract and change orders.

In regards to the Operations Building, RNL Design has completed the re-package of the Operations Building. The plans have been reviewed by the City of Santa Cruz, and plan checked by Bureau Veritas. Invitation for Bids is pending State release of Proposition 1B Bond Funds.

On December 5, 2009, METRO relocated to 110 Vernon Street, Santa Cruz. DMC Construction has completed punch list items. METRO is closing out the project and Harris & Associates is assisting with the closeout with DMC Construction.

Information for the MetroBase Project can be viewed at http://www.scmtd.com/metrobase Information on the project, contact information, and MetroBase Hotline number (831) 621-9568 can be viewed on the website.

Previous information regarding the MetroBase Project:

- A. Maintenance Building (IFB 06-01)
 - On July 2, 2010, METRO received substantial completion on the second half of the Maintenance Building
 - West Bay working on punch-list items for 2nd half.
 - IFB 06-01 Maintenance Building awarded to West Bay Builders.
- B. Operations Building
 - RNL Design Operations Building re-package complete.
 - Invitation For Bids is pending State release of Proposition 1B Bond Funds.
- C. Vernon Administration Building (IFB 09-10)

Board Of Directors Board Meeting of August 13, 2010 Page 3

- Wald, Ruhnke & Dost Architects completed bid set.
- Invitation For Bids 09-10 due March 24, 2009.
- On April 24, 2009, the Board of Directors approved a contract with DMC Construction, Inc. for the construction remodel of the building located at 110 Vernon Street, Santa Cruz for an amount not to exceed \$1,833,141.
- Notice-to-Proceed for Vernon project is May 6, 2009.
- On December 5, 2009, METRO relocated to 110 Vernon Street, Santa Cruz, CA.

IV. FINANCIAL CONSIDERATIONS

Funds for the construction of the Maintenance Building, and Vernon Administration Building Components of the MetroBase Project are available within the funds the METRO has secured for the Project.

V. ATTACHMENTS

Attachment A: None

Minutes-Board of Directors

June 11, 2010

A Regular Meeting of the Board of Directors of the Santa Cruz Metropolitan Transit District met on Friday, June 11, 2010 at the District's Administrative Office located at 110 Vernon Street in Santa Cruz, California.

Vice Chair Pirie called the meeting to order at a.m.

SECTION 1: OPEN SESSION

1. ROLL CALL:

DIRECTORS PRESENT

DIRECTORS ABSENT

Dene Bustichi
Ron Graves
Donald Hagen
Michelle Hinkle
John Leopold
Ellen Pirie
Lynn Robinson
Marcela Tavantzis
Ex-Officio Donna Blitzer

Antonio Rivas Mike Rotkin Mark Stone

STAFF PRESENT

Ciro Aguirre, Operations Manager Pat Aviles, Asst Human Resources Manager Bob Cotter, Maintenance Manager Frank Cheng, MB Project Manager Mary Ferrick, Fixed Route Superintendent Margaret Gallagher, District Counsel Debbie Kinslow, Asst Finance Manager April Warnock, Paratransit Superintendent Les White, General Manager

EMPLOYEES AND MEMBERS OF THE PUBLIC WHO VOLUNTARILY INDICATED THEY WERE PRESENT

Jason Andrews, UTU
Genevieve Bookwalter, Santa Cruz Sentinel
John Daugherty, SEA
Carolyn Derwing, Schedule Analyst
Erich Friedrich, Provisional Transit Planner

Eduardo Montesino, UTU Bonnie Morr, UTU Larry Pageler, UCSC TAPS Will Regan, VMU

2.	ORAL AND WRITTEN COMMUNICATION TO THE BOARD OF DIRECTORS
----	--

Written:

None

Oral:

John Daugherty, SEA, requested that the Board of Directors meeting begin at 9:15 a.m. to accommodate bus riders.

3. LABOR ORGANIZATION COMMUNICATIONS

None.

4. ADDITIONAL DOCUMENTATION TO SUPPORT EXISTING AGENDA ITEMS

None.

CONSENT AGENDA

5-1. CONSIDERATION OF TORT CLAIMS:

REJECT THE CLAIM OF PHYLLIS DIAS, #10-0008

REJECT THE CLAIM OF ELIZABETH REYES & PEDRO GUTIERREZ, #10-0014

DENY THE APPLICATION TO FILE A LATE CLAIM AND REJECT THE CLAIM OF

CHAYME HIGGINS AS UNTIMELY FILED, #10-0016

REJECT THE CLAIM OF DALLAN RAGLAND, #10-0017

REJECT THE CLAIM OF JAMES ENLOE & LANA PIERI, #10-0018

5-2. CONSIDERATION OF APPROVAL OF CONTINUED EMPLOYMENT OF TEMPORARY HELP THROUGH ROBERT HALF INTERNATIONAL FOR TEMPORARY EMPLOYMENT STAFFING FOR THE REVENUE COLLECTION POSITION FOR AN AMOUNT NOT TO EXCEED \$60,000 THROUGH DECEMBER 31, 2010.

ACTION: MOTION: DIRECTOR LEOPOLD SECOND: DIRECTOR BUSTICHI

Approve the Consent Agenda.

Motion passed unanimously with Directors Rivas, Rotkin and Stone being absent.

REGULAR AGENDA

7. ORAL PRESENTATION: AMENDED SPARC RECOMMENDATIONS FOR PROPOSED SERVICE REDUCTIONS (ITEM WAS MOVED AHEAD OF #6 BY CHAIR PIRIE)

Summary:

Ciro Aguirre presented the findings for the proposed service reductions, in which 16 public hearings took place between Boulder Creek and Watsonville. Erich Friedrich presented the comments that were received from the public hearings regarding the proposed service reductions. Carolyn Derwing went over what routes are going to be deleted and which will change depending on ridership and the needs of the people.

Discussion:

Erika Hearon, Interim Program Director of Davenport Resource Service Center, said that route #42 is needed because it transports people to and from the north coast, and youths and teens use it to go to summer programs and lunch programs. Ms. Hearon said that throughout the year route #42 is used by farm workers for shopping and doctor appointments and cutting it would impose a great hardship for a lot of people that depend on this bus. Bonnie Morr, UTU, recommended that route #40 be reinstated to serve Davenport only.

There was a discussion about deleting the Wheelock Loop in Watsonville. Director Tavantzis said that the students at Monte Vista have alternatives to the bus, whereas farm workers do not, and she said she would prefer that the changes benefit the farm workers.

6. CONSIDERATION OF VACANCIES ON THE METRO ADVISORY COMMITTEE

Summary:

Les White said that the Metro Advisory Committee needs more people to be on the committee because the quorum requirement is sometimes not met due to low attendance. Mr. White said that MAC was also considering changing the frequency of committee meetings from monthly to quarterly.

Discussion:

Director Hagen said that he had a potential nominee for MAC.

8. ORAL ANNOUNCEMENT: THE NEXT REGULARLY SCHEDULED BOARD MEETING WILL BE HELD FRIDAY, JUNE 25, 2010 AT 9:00 A.M. AT THE SANTA CRUZ CITY COUNCIL CHAMBERS, 809 CENTER STREET, SANTA CRUZ

9. REVIEW OF ITEMS TO BE DISCUSSED IN CLOSED SESSION:

Margaret Gallagher reported that the Board would have a conference with its Legal Counsel regarding the potential litigation for the claim of Chayme Higgins, and two existing litigation claims

by Phyllis Dias and Alberto Barragan; and a conference with Real Property Negotiators for the 425 Front Street property.

10. ORAL AND WRITTEN COMMUNICATIONS REGARDING CLOSED SESSION

None.

SECTION II: CLOSED SESSION

SECTION III: RECONVENE TO OPEN SESSION

11. REPORT OF CLOSED SESSION

Margaret Gallagher said there were no reportable actions.

ADJOURN

There being no further business, Vice Chair Robinson adjourned the meeting at 11:04 a.m.

Respectfully submitted,

ANTHONY TAPIZ
Acting Administrative Services Coordinator

Minutes- Board of Directors

June 25, 2010

A Regular Meeting of the Board of Directors of the Santa Cruz Metropolitan Transit District met on Friday, June 25, 2010 at the Santa Cruz City Council Chambers, 809 Center Street, Santa Cruz, CA.

Vice Chair Pirie called the meeting to order at a.m.

SECTION 1: OPEN SESSION

1. ROLL CALL:

DIRECTORS PRESENT

DIRECTORS ABSENT

Dene Bustichi
Ron Graves
Donald Hagen
Michelle Hinkle
John Leopold
Ellen Pirie
Lynn Robinson
Mark Stone
Ex-Officio Donna Blitzer

Antonio Rivas Mike Rotkin Marcela Tavantzis

STAFF PRESENT

Ciro Aguirre, Operations Manager Angela Aitken, Acting AGM/Finance Manager Bob Cotter, Maintenance Manager Frank Cheng, MB Project Manager Mary Ferrick, Fixed Route Superintendent Margaret Gallagher, District Counsel Debbie Kinslow, Asst Finance Manager Robyn Slater, Human Resources Manager April Warnock, Paratransit Superintendent Les White, General Manager

EMPLOYEES AND MEMBERS OF THE PUBLIC WHO VOLUNTARILY INDICATED THEY WERE PRESENT

Genevieve Bookwalter, Santa Cruz Sentinel Neal Coonerty, Board of Supervisors John Daugherty, SEA Carolyn Derwing, Schedule Analyst Erich Friedrich, Provisional Transit Planner

Manny Martinez, PSA Eduardo Montesino, UTU Bonnie Morr, UTU Will Regan, VMU Amy Weiss, Spanish Interpreter

2. ORAL AND WRITTEN COMMUNICATION TO THE BOARD OF DIRECTORS

Written:

a. Lisa J Arthur, East Village Apts. Re: Service to Santa Cruz County Fair

Oral:

None.

3. LABOR ORGANIZATION COMMUNICATIONS

None.

4. ADDITIONAL DOCUMENTATION TO SUPPORT EXISTING AGENDA ITEMS

None.

CONSENT AGENDA

- 5-1. APPROVE PRELIMINARILY APPROVED CLAIMS FOR THE MONTH OF APRIL 2010
- 5-2. ACCEPT AND FILE MONTHLY BUDGET STATUS REPORT FOR APRIL 2010
- 5-3. CONSIDERATION OF TORT CLAIMS: NONE
- 5-4. ACCEPT AND FILE MAC AGENDA FOR JUNE 16, 2010
- 5-5. <u>ACCEPT AND FILE PARACRUZ OPERATIONS STATUS REPORT FOR THE MONTH OF APRIL 2010</u>
- 5-6. ACCEPT AND FILE RIDERSHIP AND PERFORMANCE REPORT FOR APRIL 2010
- 5-7. ACCEPT AND FILE HIGHWAY 17 STATUS REPORT FOR APRIL 2010
- 5-8. ACCEPT AND FILE UNIVERSITY OF CALIFORNIA, SANTA CRUZ MONTHLY SERVICE REPORT FOR APRIL 2010
- 5-9. <u>APPROVE REGULAR BOARD MEETING MINUTES OF MARCH 12 & MARCH 26,</u> APRIL 9 & APRIL 23, AND MAY 28, 2010
- 5-10. ACCEPT AND FILE MINUTES REFLECTING VOTING RESULTS FROM APPOINTEES TO THE SANTA CRUZ COUNTY REGIONAL TRANSPORTATION COMMISSION FOR APRIL 2010 MEETING(S)
- 5-11. CONSIDERATION OF APPROVING THE TRANSER OF THE 2002 CHANCE COACH CNG RUBBER TIRED TROLLEY TO A TRANSIT SYSTEM OR OTHER ELIGIBLE ENTITY UPON RECEIPT OF THE CITY OF SANTA CRUZ'S RELEASE OF INTEREST AND FTA APPROVAL OF SUCH
- 5-12. CONSIDERATION OF ADOPTION OF A RESOLUTION AUTHORIZING THE
 EXAMINATION OF STATE BOARD OF EQUALIZATION TRANSACTIONS (SALES)
 AND USE TAX RECORDS PERTAINING TO SANTA CRUZ METRO ORDINANCE 78-3-1
- 5-13. CONSIDERATION OF AUTHORIZING THE GENERAL MANAGER TO EXECUTE AN AGREEMENT WITH MONTEREY-SALINAS TRANSIT (MST) FOR ITS USE OF THE WATSONVILLE TRANSIT CENTER

- 5-14. CONSIDERATION OF EXTENSION OF CONTRACT WITH HARTFORD LIFE AND ACCIDENT INSURANCE COMPANY FOR EMPLOYEE LIFE AND ACCIDENTAL DEATH AND DISMEMBERMENT INSURANCE THROUGH DECEMBER 31, 2010
- 5-15. CONSIDERATION OF RENEWAL OF CONTRACT WITH VISION SERVICE PLAN FOR EMPLOYEE VISION CARE INSURANCE FOR AN ADDITIONAL TWO-YEAR CONTRACT PERIOD
- 5-16. CONSIDERATION OF AUTHORIZING THE GENERAL MANAGER TO ISSUE
 AMENDMENTS TO THE CONTRACTS WITH DOC AUTO LLC AND SPECIALIZED
 AUTO AND FLEET SERVICES, INC. FOR VEHICLE MAINTENANCE SERVICES
- 5-17. CONSIDERATION OF AUTHORIZING THE GENERAL MANAGER TO EXECUTE A LEASE AGREEMENT ON BEHALF OF METRO WITH BRONSON BAKER DBA BREW BAR FOR A KIOSK SPACE AT PACIFIC STATION
- 5-18. CONSIDERATION OF AUTHORIZING THE GENERAL MANAGER TO EXECUTE A NEW LEASE AGREEMENT WITH HUI CHANG DU, DBA CHINA EXPRESS AT PACIFIC STATION
- 5-19. RENEWAL OF LIABILITY AND VEHICLE PHYSICAL DAMAGE INSURANCE PROGRAM COVERAGE WITH CALTIP FOR FY11

ACTION: MOTION: DIRECTOR GRAVES SECOND: DIRECTOR LEOPOLD

Approve the Consent Agenda.

Motion passed unanimously with Directors Rivas, Rotkin and Tavantzis being absent.

REGULAR AGENDA

- 6. PRESENTATION OF EMPLOYEE LONGEVITY AWARDS
- 7. CONSIDERATION OF APPOINTMENT OF BOB GEYER TO THE METRO ADVISORY COMMITTEE (NOMINATED BY DIRECTOR TAVANTZIS)

ACTION: MOTION: DIRECTOR BUSTICHI SECOND: DIRECTOR LEOPOLD

Approve appointment of Bob Geyer to the METRO Advisory Committee.

Motion passed unanimously with Directors Rivas, Rotkin and Tavantzis being absent.

9. CONSIDERATION OF ISSUING A DECLARATION OF FISCAL EMERGENCY

(ITEM #9 WAS TAKEN OUT OF ORDER)

Summary:

Angela Aitken presented a declaration of fiscal emergency due to a number of service reductions for the Fall 2010 bid.

ACTION: MOTION: DIRECTOR SECOND: DIRECTOR

Approve Declaration of Fiscal Emergency.

Motion passed unanimously with Directors Rivas, Rotkin and Tavantzis being absent.

10. CONSIDERATION OF PROPOSED METRO FIXED ROUTE SERVICE REDUCTIONS FOR FALL 2010 INCLUDING CONSIDERATION OF PUBLIC COMMENTS RECEIVED

(ITEM #10 WAS TAKEN OUT OF ORDER)

Summary:

Erich Friedrich presented the final recommendations for service reductions for the Fall 2010 Bid. Carolyn Derwing presented the final changes for routes that will be combined, deleted or rearranged.

Discussion:

Neal Coonerty, 3rd District County Board Supervisor, discussed his concerns about the possible cut of route #42 at 12:30pm. Mr. Coonerty said that if this route is cut then people would unable to return to Davenport; and that he was glad that there is an alternative (#40) but he would prefer that #42 would stay as it is. Erika Hearon, Davenport Resource Services Center, discussed her concerns regarding the possible cut of route #42 and appreciates the alternative route (#40) that would still serve Bonnie Doon and Davenport.

ACTION: MOTION: DIRECTOR LEOPOLD SECOND: DIRECTOR STONE

Approve Service Reductions for the Fall 2010 Bid, along with Staff recommendations of adding a weekday Route #40 at 12:30 pm; deleting the afternoon Route #9; and shortening the morning Route #9 to only serve the Emeline Complex.

Motion passed unanimously with Directors Rivas, Rotkin and Tavantzis being absent.

8. PUBLIC HEARING: RECEIVE PUBLIC COMMENTS ON METRO'S PROPOSED DISADVANTAGED BUSINESS ENTERPRISE (DBE) GOAL OF 2.12% FOR FEDERAL FISCAL YEAR 2011 (FFY11) AND THE METHODOLOGY USED TO SET THE GOAL

Summary:

Margaret Gallagher discussed the Disadvantaged Business Enterprise (DBE) goal for Federal Fiscal year 2011, and how they came about the goal of 2.12%. Ms. Gallagher said that a Public Comment period will remain open through July 16, 2010 and the item would return to the Board on July 23, 2010 for the final consideration of adoption of the 2.12% goal.

CHAIR PIRIE OPENED THE PUBLIC HEARING AT 9:52 A.M.

CHAIR PIRIE CLOSED THE PUBLIC HEARING AT 9:54 A.M.

11. PUBLIC HEARING: ADOPTION OF THE FINAL FY11 & FY12 BUDGET

Summary:

Angela Aitken discussed the adoption of the final fiscal year 2011 and fiscal year 2012 budget which included a 15 day public comment period that began May 26, 2010, and said there were no public comments received. Ms. Aitken said there was also a budget workshop with Union representatives and some changes were made to the proposed budget.

Discussion:

There was a discussion about federal funding and some of the measures being proposed to help transit. Chair Pirie said she was concerned that the budget was unsustainable.

CHAIR PIRIE OPENED THE PUBLIC HEARING AT 10:12 A.M.

CHAIR PIRIE CLOSED THE PUBLIC HEARING AT 10:13 A.M.

ACTION: MOTION: DIRECTOR HAGEN SECOND: DIRECTOR STONE

Approve the adoption of the final FY11 and FY12 budget.

Motion passed unanimously with Directors Rivas, Rotkin and Tavantzis being absent.

12. CONSIDERATION OF MODIFICATION TO SANTA CRUZ METROPOLITAN TRANSIT DISTRICT'S BYLAWS TO CHANGE THE TIME OF THE FIRST REGULAR BOARD OF DIRECTORS MEETING OF THE MONTH FROM 9:00AM TO 9:30AM

Summary:

Margaret Gallagher discussed the modification to the Santa Cruz Metropolitan Transit District's Bylaws to change the time of the first regular Board of Director's meeting of the month from 9 am to 9:30 am.

Discussion:

John Daugherty, SEA, presented a letter to the board declaring support to change the first regular Board of Director's meeting from 9 am to 9:30 am. A copy is attached to the file copy of these minutes.

ACTION: MOTION: DIRECTOR STONE SECOND: DIRECTOR BUSTICHI

Approve the modification to Santa Cruz Metropolitan Transit District's bylaws to change the time of the first regular Board of Director's meeting of the month from 9 am to 9:30 am.

Motion passed unanimously with Directors Rivas, Rotkin and Tavantzis being absent.

13. CONSIDERATION OF A RESOLUTION OF APPRECIATION FOR THE SERVICES OF RICHARD C. GABRIEL AS LEAD MECHANIC FOR THE SANTA CRUZ METROPOLITAN TRANSIT DISTRICT

ACTION: MOTION: DIRECTOR BUSTICHI SECOND: DIRECTOR STONE

A resolution of appreciation for the services of Richard C Gabriel as Lead Mechanic for the Santa Cruz Metropolitan Transit District.

Motion passed unanimously with Directors Rivas, Rotkin and Tavantzis being absent.

- **14.** ORAL ANNOUNCEMENT: THE NEXT REGULARLY SCHEDULED BOARD MEETING WILL BE HELD FRIDAY, JULY 23, 2010 AT 9:00 A.M. AT SCOTTS VALLEY CITY CHAMBERS, 1 CIVIC CENTER DRIVE, SCOTTS VALLEY
- 15. REVIEW OF ITEMS TO BE DISCUSSED IN CLOSED SESSION:

Margaret Gallagher reported that the Board would have a conference with its Legal Counsel regarding the existing litigation claims by Keenan & Associates v. Santa Cruz Metro and Oldcastle Glass Engineered Products, Inc v. Santa Cruz Metro.

16. ORAL AND WRITTEN COMMUNICATIONS REGARDING CLOSED SESSION

None.

SECTION II: CLOSED SESSION

Chair Pirie adjourned to Closed Session at 10:21 a.m. and reconvened to Open Session at 11:40 a.m.

SECTION III: RECONVENE TO OPEN SESSION

17. REPORT OF CLOSED SESSION

Margaret Gallagher stated that there was no reportable action taken in Closed Session.

ADJOURN

There being no further business, Chair Pirie adjourned the meeting at 11:40 a.m.

Respectfully submitted,

ANTHONY TAPIZ
Acting Administrative Services Coordinator

SANTA CRUZ METROPOLITAN TRANSIT DISTRICT

DATE: August 13, 2010

TO: Board of Directors

FROM: Leslie R. White, General Manager

SUBJECT: ACCEPT AND FILE VOTING RESULTS FROM APPOINTEES TO THE

SANTA CRUZ COUNTY REGIONAL TRANSPORTATION

COMMISSION FOR PREVIOUS MEETINGS

I. RECOMMENDED ACTION

That the Board of Directors accept and file the voting results from appointees to the Santa Cruz County Regional Transportation Commission.

II. SUMMARY OF ISSUES

- Per the action taken by the Board of Directors, staff is providing the minutes from the most recent meetings of the Santa Cruz County Regional Transportation Commission.
- Each month staff will provide the minutes from the previous month's SCCRTC meetings.

III. DISCUSSION

The Board requested that staff include in the Board Packet information relating to the voting results from the appointees to the Santa Cruz County Regional Transportation Commission. Staff is enclosing the minutes from these meetings as a mechanism of complying with this request.

IV. FINANCIAL CONSIDERATIONS

There is no cost impact from this action.

V. ATTACHMENTS

Attachment A: Minutes of the May 6, 2010 Regular SCCRTC Meeting

Prepared by: Tony Tapiz, Administrative Services Coordinator.

Date Prepared: August 6, 2010



Santa Cruz County Regional Transportation Commission

MINUTES

Thursday May 6, 2010 9:00 a.m.

Board of Supervisors Chambers 701 Ocean St Santa Cruz CA 95060

1. Roll call

The meeting was called to order at 9:05 am.

Members present:

Dene Bustichi John Leopold
Tony Campos Kirby Nicol
Neal Coonerty Ellen Pirie
Ron Graves Antonio Rivas
Randy Johnson Mark Stone

Don Lane Marcela Tavantzis

Aileen Loe (ex officio)

Staff present:

George Dondero
Yesenia Parra
Grace Blakeslee
Cory Caletti
Luis Mendez
Gini Pineda
Karena Pushnik
Rachel Moriconi

2. Oral communications

Jack Nelson, noting the current oil leak in the Gulf of Mexico and other spills throughout the world, asked that the Commission think carefully about decisions that depend on fossil fuel.

3. Additions or deletions to consent and regular agendas

Executive Director George Dondero reported that additional materials for Item 20 and add-on and replacement pages for Item 21 were distributed.

CONSENT AGENDA- (Leopold/Rivas – unanimous)

MINUTES

- 4. Approved draft minutes of the April 1, 2010 regular SCCRTC meeting
- 5. Approved draft minutes of the April 14, 2010 Transportation Policy Workshop meeting
- 6. Accepted draft minutes of the April 12, 20010 Bicycle Committee meeting
- 7. Accepted draft minutes of the April 13, 2010 Elderly & Disabled Transportation Advisory Committee meeting

POLICY ITEMS

No consent items

PROJECTS and PLANNING ITEMS

No consent items

BUDGET AND EXPENDITURES ITEMS

8. Accepted status report on Transportation Development Act (TDA) revenues

ADMINISTRATION ITEMS

9. Approved appointments and reappointments to the Elderly & Disabled Transportation Advisory Committee

INFORMATION/OTHER ITEMS

- 10. Accepted monthly meeting schedule
- 11. Accepted correspondence log
- 12. Accepted letters from SCCRTC committees and staff to other agencies
 - a. Letter to the City of Capitola from the Bicycle Committee regarding the City's Grant application for a Bikeway, Pedestrian and Public Transit Master
 - b. Letter to the City of Capitola from the Elderly & Disabled Transportation Advisory Committee regarding the City's Bicycle/Pedestrian Master Plan
- 13. Accepted miscellaneous written comments from the public on SCCRTC projects and transportation issues

- 14. Accepted information items
 - a. Article from *Daily Journal of Commerce Building and Construction News in Portland, Oregon and the Pacific Northwest*, April 7, 2010, titled "STARS rates sustainability in transportation"
 - b. Flier from AMBAG announcing workshops regarding the 2035 Regional Blueprint
- 15. Review of items to be discussed in closed session

The Commission adjourned into closed session at 9:10 am.

CLOSED SESSION

16. Conference with Real Property Negotiator Pursuant to Government Code 54956.8 for acquisition of the Santa Cruz Branch Rail Line Property: Santa Cruz Branch Rail Line from Watsonville Junction to Davenport

Agency Negotiator: Kirk Trost, Miller Owen & Trost

Negotiation Parties: SCCRTC, Union Pacific

Under Negotiation: Price and Terms

OPEN SESSION

17. Report on closed session

The Commission reconvened into open session at 10:09 am. There was nothing to report.

REGULAR AGENDA

- 18. Commissioner reports none
- 19. Director's report

Executive Director George Dondero reported that he and Senior Planner Karena Pushnik attended several meetings with the local press; that Bike Week kicks off May 9th and Bike to Work Day is Thursday, May 13th; and that a Budget and Administration/Personnel Committee meeting is scheduled for Tuesday, May 11th. He said that directors and deputy directors from the Regional Transportation Planning Agencies in District 5 will meet with Caltrans on May 13th to discuss district issues. Mr. Dondero said that he will attend the Tranny Awards on May 19th in Sacramento where Gary Richards, who writes the "Mr. Roadshow" column for the *Mercury News*, will be honored as Person of the Year. He added that Mr. Richards was nominated by both Transportation Agency for Monterey County (TAMC) and the RTC for the award and will be

recognized by the Commission at the September RTC meeting. He noted that a STARS meeting is planned for June 3rd.

Deputy Director Luis Mendez added that a frequent reaction during meetings with the press is that of surprise at the variety of things that the RTC does.

20. Caltrans report and consider relevant action items

Aileen Loe, Caltrans District 5, said that the agency participated in Earth Day by picking up litter. She reported road closures on Highway 9 beginning on May 24th with full closure extending two miles north from the intersection with Highway 1 from June 7th until October. Businesses will remain open and detours will be made available to the public. She added that the Highway 1/Salinas Road interchange project is officially underway.

21. Santa Cruz Branch Rail Acquisition

Deputy Director Luis Mendez delivered the staff report saying that the RTC has been negotiating with Union Pacific to purchase the branch line since 2001. He reviewed the completed array of due diligence work, noting that the documents are available, for public review, on the RTC website. He said that the decision before the Commission today does not include considering commuter rail or a bike and pedestrian trail at this time and that the purchase will preserve an additional transportation corridor parallel to Highway 1. Mr. Mendez pointed out the notice of exemption for environmental review of the project and reported that the resolution being considered by the Commission was revised to include authorization to file the notice of exemption.

Public comment was taken.

Micah Posner, People Power, said he continues to receive letters supporting the acquisition and that he is ready to help with developing a trail along the right-of-way.

Sam Storey, Mayor of Capitola, said that the Capitola City Council unanimously supports the acquisition and that the benefits to the public are great.

Bill Selvedge opposed purchasing the branch line given that the state has no money and non-essential expenditures should not be made. He said that the train can not provide public transportation, that a dinner train is wishful thinking and that maintenance will be a burden on taxpayers.

Piet Canin, Ecology Action, urged the Commission to purchase the branch line saying that there will be federal funding sources for bike and walking projects and that currently Safe Routes to School funds could be used. He added that there is also potential for private donations.

Linda Wilshusen applauded the Commission for taking the step to purchase the branch line and said she wants to work with the Commission and staff in the future.

Jack Nelson appreciated the Commission and said that he was excited to be present for a historic moment.

Bruce Sawhill, Friends of the Rail Trail, said that hauling freight via train is more efficient than trucking, and that some funding from the Monterey Bay Sanctuary Scenic Trail (MBSST) could be used to develop a trail along the rail right-of-way. He said that the Transportation Funding Task Force indicated broad support for the acquisition and that buses and trains could work easily together.

Commissioner Johnson noted that inherent in questions about building a trail are the issues of the cost per mile to construct a trail and the locations where it is feasible for a trail to be situated along the right-of-way. He noted that there is a lot of support for a trail.

Luis Mendez said that some funds are set aside from funding secured by Representative Sam Farr for the MBSST study which could include trail segments alongside the rail line. In addition the County of Santa Cruz wants to extend the Wilder Ranch bike and pedestrian path four miles and the best alignment is along the rail line right-of-way. He said that the cost of building the existing Wilder Ranch bike and pedestrian path was about \$1million per mile and that an analysis has not yet been done to determine how much of the rail line right-of-way could be used for a trail.

Commissioner Lane moved and Commissioner Rivas seconded to approve the staff recommendations that the Regional Transportation Commission (RTC):

- Approve the Executive Director's recommendation to purchase the Santa Cruz Branch Rail Line (Branch Line) presented at the RTC's April 1, 2010 meeting; and
- 2. Adopt the attached resolution certifying that full due diligence was completed in the discovery of hazardous <u>materials and</u> that the State is indemnified against damages and cleanup liability; and
- 3. Adopt a resolution authorizing the Executive Director to enter into a purchase and sale agreement on behalf of the RTC for purchase of the Branch Line contingent on non-substantive revisions that may still be made to the agreement.

Commissioner Rivas said it was a historic moment. Commissioner Stone noted that a legacy was missed when the San Lorenzo Valley rail corridor went private. Commissioner Leopold said it is clear that the community wants the branch line purchased and that Proposition 116 was supported by 60 % of the voters in Santa Cruz County. He added that the acquisition is probably one of the most studied land purchases in county history and that it brings economic and environmental benefits to the community. Commissioner Coonerty said it

was a great opportunity to acquire a major asset and that there will be a public process to determine future use. Commissioner Pirie said she trusts that the people of Santa Cruz County will make wise decisions regarding how to use the right-of-way. Commissioner Campos thanked staff, complimented Deputy Director Mendez for his diligent work and Executive Director Dondero for bringing the community together. Commissioner Lane appreciated Commissioners who have worked on the project for so long.

Commissioner Johnson summed up opposing arguments saying that while some question if this is the best use of public funds, others feel that it is the opportunity of a lifetime. He said that sometimes it's not just the bottom line that is important in a government decision but also the ancillary benefits to the community, that the corridor is a valuable piece of real estate and while there is a downside in terms of cost, the potential seems to outweigh the risks.

The motion (Resolutions 29-10 and 30-10) passed unanimously.

22. Preliminary recommendations for the final Regional Transportation Plan (RTP)

Senior Planner Rachel Moriconi presented the staff report saying that several changes to the draft RTP were recommended based on comments from the public, partner agencies, Commissioners and Commission committees. She said that the 2010 RTP is a minor update to the 2005 RTP, but that work is already beginning on the more extensive 2012 RTP, including a workshop on SB375. She said that comments on the environmental document are included in the final environmental document.

Commissioner Pirie corrected the name of the street for the Varnie road work project and directed staff to change the title to Varnie/Pioneer Rd.

Commissioners discussed the inclusion of a sales tax in 2012 as an assumption in the financial element. While the community may not be ready to approve a sales tax in 2012, eliminating it from the financial element could result in a reduction in funding for projects already underway. Executive Director Dondero noted that in order to synchronize the RTP with other regional plans and align the RTC with other agencies, the Commission is planning to update the RTP in 2012 and can revise the sales tax language at that time.

Commissioners also discussed the revisions regarding greenhouse gas emissions in Chapter 6 and the Vehicle Miles Traveled (VMT) projections provided by AMBAG.

Jack Nelson said that the RTC should drop a sales tax as an expectation. He said that he doesn't think the RTP really plans for multi-modal transportation and that greenhouse gas emissions should be addressed now, not in 2012.

Commissioner Rivas moved and Commissioner Pirie seconded to approve staff recommendations that the Regional Transportation Commission:

- 1. Review and approve preliminary staff recommended changes for the final 2010 Regional Transportation Plan (RTP);
- 2. Review revised Chapter 6 on Greenhouse Gas Emissions;
- 3. Review comments received on the Draft 2010 Regional Transportation Plan (RTP); and,
- 4. Inform staff of any additional changes that should be made for the final document, scheduled for adoption at the June 3, 2010 meeting

The motion passed unanimously.

23. 2010 Regional Transportation Improvement Program (RTIP) amendments and State Transportation Improvement Program (STIP) update

Senior Planner Rachel Moriconi said that after the Commission adopted the RTIP at its January 14th meeting, project sponsors and California Transportation Commission (CTC) staff recommended some amendments. Among them are combining road improvement projects to more effectively use available funds, postponing a request for additional funding for the Soquel Morrissey Auxiliary Lanes project and shifting previously programmed funding for the rail line acquisition from Right of Way to engineering and construction.

Commissioners discussed the level of control the RTC has over various funding sources, prioritizing funds for local roads projects and possible impacts to other projects already underway. Commissioners expressed concerns regarding the possibility of the Commission acting as the lead agency for the Highway 1 Auxiliary Lanes construction due to the CTC's more restrictive process when funding projects through local agencies.

Commissioner Pirie moved and Commissioner Rivas seconded to approve the staff recommendations that the Regional Transportation Commission:

1. Adopt a resolution amending the *2010 Regional Transportation Improvement Program* (RTIP), as requested by project sponsors.

The motion (Resolution 31-10) passed with Commissioner Leopold voting "no".

Commissioner Bustichi departed the meeting.

24. FY 10/11 requests for Transportation Development Act (TDA) funding from the Community Traffic Safety Coalition, the Ride 'n Stride Program, and the Bike to Work Program

Senior Planner Cory Caletti said that funds for this annual TDA request are included in the FY 10/11 budget and that the claim reflects a 14% reduction in apportionments due to declining sales tax revenues. The Community Traffic Safety Coalition (CTSC) is a community based coalition that brings various agencies together to address bicycle and pedestrian safety issues. The Ride 'n'

Stride Program is an elementary school-based bike and pedestrian education program. The Bike to Work Program has been sponsoring events and providing incentives to increase bicycle use for 23 years.

Responding to questions from Commissioner Johnson, Piet Canin, Ecology Action, said that Bike to Work is tracking email lists from events to measure if the Bike to Work event has a direct impact on long term bike use.

Commissioner Lane moved and Commissioner Coonerty seconded to approve the Bicycle Committee and staff recommendations that the Regional Transportation Commission:

- Review the proposed FY 10/11 work plans and budgets for the County of Santa Cruz Health Services Agency's Community Traffic Safety Coalition (CTSC) and Ride 'n Stride Programs, and for Ecology Action's Bike to Work (BTW) Program; and
- 2. Adopt resolutions approving claims for FY 10/11 funds for the CTSC, Ride 'n Stride and BTW Programs.

The motion (Resolutions 32-10 and 33-10) passed unanimously.

25. Santa Cruz Metropolitan Transit District FY 10-11 Claim for Article 4 Transportation Development Act Funds and annual report

Senior Planner Karena Pushnik presented the staff report saying that the SCMTD's claim is consistent with RTC Rules and regulations and the FY 10-11 RTC budget. She said that the funds can be used for either operations or capital projects.

Les White, SCMTD General Manager, commented that ridership is increasing while sales-tax revenues continue to decline.

Commissioner Tavantzis moved and Commissioner Leopold seconded to approve the Elderly and Disabled Transportation Advisory Committee (E&D TAC) and staff recommendations that the Regional Transportation Commission (RTC) adopt a resolution approving the Santa Cruz Metropolitan Transit District's FY 10/11 Transportation Development Act (TDA) claim for \$4,974,478 and to receive the annual report.

The motion (Resolution 34-10) passed unanimously.

26. Adjourn to special meeting of the Service Authority for Freeway Emergencies

The Commission adjourned to the SAFE meeting at 11:58 am

SCCRTC Minutes May 6, 2010 9

27. Next Meetings

The next Transportation Policy Workshop meeting is scheduled for Thursday, May 20, 2010 at 9:00 a.m. at the SCCRTC Offices, 1523 Pacific Avenue, Santa Cruz, CA.

The next SCCRTC meeting is scheduled for Thursday, June 3, 2010 at 9:00 a.m. at the Watsonville City Council Chambers, 275 Main St, Watsonville CA.

Respectfully submitted,

Gini Pineda, Staff

ATTENDEES

Robert Fontville Kleinfelder Elizabeth Hughe Parson Eduardo Montesno UTU Les White SCMTD

Donna Hall Jack Nelson Larry Detloff

Bruce Sawhill FORT Katie LeBarron HAS

Grant Norris

Theresia Rogerson HAS

John Presleigh County Public Works

Linda Wilshusen

Steve Wiesner County Public Works

Bill Selvedge

Micah Posner People Power
Sam Storey City of Capitola
Piet Canin Ecology Action

S:\RTC\TC2010\TC0510\050610Minutes.doc

SANTA CRUZ METROPOLITAN TRANSIT DISTRICT

DATE: August 13, 2010

TO: Board of Directors

FROM: Robyn D. Slater, Human Resources Manager

SUBJECT: CONSIDER APPROVAL OF RECLASSIFICATION OF MECHANIC

SERIES OF CLASS SPECIFICATIONS

RECOMMENDED ACTION

Staff recommends the Board of Directors approve the revised class specifications (job descriptions) for the Mechanic I, II, III, Lead and Supervisor.

II. SUMMARY OF ISSUES

- The Memorandum of Understanding (MOU) between METRO and the Service Employees International Union (SEIU), Local 521 states that SEIU can request a reclassification study of one group defined as the class specification used to determine a career ladder grouping.
- The class specifications for the mechanic I, II, III were written between 1985 and 1992. The Fleet Maintenance Supervisor position was last updated in 2005.
- Nineteen (19) employees are affected by this change.
- Since the class specifications were last revised and/or created there have been many technological and procedural changes.
- A wage survey was conducted for all the revised class specification.
- The results of the survey showed that the current wage scales do not require modifications.
- As part of this process meetings were held with representatives of SEIU and
 consensus was reached on both the new class specifications and the determination to
 use the existing wage scales.

III. DISCUSSION

The current MOU with SEIU Local 521 states that SEIU can request reclassification studies of a group of class specifications that make up a career ladder. This language was part of a side agreement and then added to the contract in the last contract negotiations.

The Mechanic group was the first group SEIU requested for the reclassification process. The mechanic group includes five (5) class specifications: Mechanic I, Mechanic II, Mechanic III, Lead Mechanic and the Fleet Maintenance Supervisor. Two of the three SEIU chapters were involved in this process. The Vehicle Maintenance Unit (VMU) chapter, for the Mechanic I, II,

Board of Directors Board Meeting of August 13, 2010 Page 2

III, and Lead Mechanic class specifications and the Professional Supervisors Association (PSA) for the Fleet Maintenance Supervisor.

There are nineteen (19) employees affected by the class specification change. Currently no one is employed as a Mechanic I. Employees currently fill the other class specifications as listed:

Ten (10) Mechanic II's (represented by the VMU chapter of SEIU)

Four (4) Mechanic III's (represented by the VMU chapter of SEIU)

Three (3) Lead Mechanics (represented by the VMU chapter of SEIU)

Two (2) Fleet Maintenance Supervisors (represented by the PSA chapter of SEIU)

Many of the changes to the class specification involved the insertion of language to reflect the technological advances that were not included in the outdated class specifications. Language was also added to provide information on the physical requirement needed to perform the essential functions of the positions.

Once consensus was reached on the new class specifications a wage survey was conducted. The class specifications were distributed to specific transit and governmental agencies to review and provide information on like positions in their organization.

Based on the information collected it was determined that the wage scales did not require adjustments.

As part of this process meetings were held with the affected chapter representatives of SEIU. Consensus was reached on the language revisions to the class specifications and the determination to use the existing wage scales for the Mechanic I, II, III, Lead and Supervisor positions.

IV. FINANCIAL CONSIDERATIONS

There is no fiscal impact to this action.

V. ATTACHMENTS

Attachment A: Revised Class Specifications for the

Mechanic I Mechanic II Mechanic III Lead Mechanic

Fleet Maintenance Supervisor

Prepared By: Robyn D. Slater, Human Resources Manager

Date Prepared: July 14, 2010

SANTA CRUZ METROPOLITAN TRANSIT DISTRICT

MECHANIC I

DEFINITION

Under close supervision, performs routine servicing and minor repair and maintenance of METRO buses, automobiles, trucks and other METRO equipment and performs other related duties as assigned.

DISTINGUISHING CHARACTERISTICS

Mechanic I is the entry level classification in the Mechanic series. Incumbents assist higher level mechanics in the mechanical maintenance, repair and modification work on buses, automobiles, trucks and other equipment. This class is distinguished from the next higher level classification of Mechanic II in that the latter performs higher level skilled tasks and functions at the journey level with less direct supervision.

EXAMPLES OF DUTIES

Assists Mechanic II, Mechanic III, and Lead Mechanic in performing a variety of semi-skilled tasks in the mechanical maintenance, repair and modification work on buses, automobiles, trucks and other METRO equipment.

Maintains, diagnoses, inspects, and repairs onboard diesel supply tanks, fuel delivery systems and engines.

Tests, diagnoses, repairs and maintains:

- Compressed natural gas (CNG) engines; CNG fuel supply equipment, tank inspections, engine emissions controls and systems;
- Electronic climate control (A/C); electronic destination signs, yield-to-bus signs; and talking bus systems;
- Electronic controlled antilock brakes, axles, and planetary hubs;
- Electronic controlled engines; electronic controlled transmissions; programmable logic controller (PLC) bus systems;
- Hydraulic wheelchair lifts, ramps, and restraint systems; onboard fire suppression systems; suspension and kneeling systems; and electrical wire harness systems.

Assists in the removal and replacement of systems and components.

Removes and replaces seats and glass for doors and windows.

Removes, installs, and repairs electronic fare boxes, exterior advertising signs and bike racks.

Inspects, adjusts, and repairs and/or replaces brakes; removes and installs tires.

Performs safety and preventative maintenance inspections as required.

Lubricates chassis, changes transmission and engine fluids and filters, inspects, removes, and replaces hoses and belts, bulbs and wiper blades.

May respond and/or assist with emergency repair road calls.

Maintains METRO-owned property and tools, tooling and equipment used in vehicle maintenance.

Safely fuel METRO equipment including gasoline, diesel and CNG.

Maintains clean work area.

Maintains accurate written and electronic records, logs and work orders; enters work orders and other documents in Maintenance computer software system.

Utilizes METRO computer hardware and software in the performance of duties.

EMPLOYMENT STANDARDS

Knowledge of:

- Basic principles and practices of transit and/or heavy duty engine operation.
- Basic procedures used in the servicing of buses, trucks and automobiles.
- Basic electrical and hydraulic systems.
- Safe mechanical work practices.
- Basic electronic, digital and computerized diagnostic equipment; spark ignition engine tune-up and maintenance; and air brake, hydraulic, and electrical systems operation.
- Basic computer software programs.
- Basic mathematical concepts and calculations.

Skill in:

- Operating welding and oxygen acetylene equipment used in the repair, maintenance and servicing of METRO vehicles.
- Proper use of hand, electric, pneumatic, hydraulic tools and diagnostic equipment.

Ability to:

- Read and comprehend technical manuals and schematics.
- Understand and follow oral and written instructions.
- Communicate effectively, both orally and in writing using proper English.
- Establish and maintain effective working relationships with a variety of people.
- Work well with others as well as independently.
- Learn and effectively use METRO's computer hardware, software, database programs, and electronic diagnostic equipment including laptop computers.
- Learn safe work practices and procedures around extremely high pressure and flammable CNG fuel.
- Safely use the Alternative Fueling Facility
- Properly and safely utilize hazardous chemicals and materials.

Training and Experience

Any combination of training and experience equivalent to:

A minimum of one year full-time experience as a heavy duty mechanic.

OR

Two years full-time paid experience performing automotive repair work.

OR

A graduate of a suitable or certified maintenance training program or a program meeting METRO standards and six months mechanic experience.

Special requirements:

Possession of a valid Class B California driver's license with Passenger Endorsement or the ability to obtain permit within one month and a license within three months of employment.

Must possess tools (up to ¾ inch drive) necessary to perform the duties of the position, and a rollaway toolbox.

Available to work shifts including weekdays, weekends; days, swing and graveyard; and available for emergency or call-back duty 24 hours a day, seven days a week.

This position is considered a safety sensitive position and requires participation in METRO's Drug and Alcohol testing program.

The incumbent will be required to utilize appropriate personal protective equipment (PPE) based on the assigned tasks; and the use of safety shoes is required at all times.

Driving record will be reviewed as part of application process.

WORKING CONDITIONS AND PHYSICAL REQUIREMENTS

Position requires sitting, standing, walking, reaching, twisting, turning, kneeling, bending, squatting and stooping in the performance of daily activities. The position also requires grasping, repetitive hand movement and fine coordination when using small hand tools, electronic components and computer keyboards. Near vision is required when reading schematics, instructions and other documents, and far vision is required when out in the field. Acute hearing is required when speaking on the radio and providing phone and personal service. The need to lift, carry and push tools and supplies weighing up to 80 pounds is also required. The job duties may expose the employee to the outdoors, which may include exposure to inclement weather, noise, fumes, dust, grease, and air contaminants, hazardous chemicals and materials. Road calls may subject the employee to hazardous roads and conditions.

SANTA CRUZ METROPOLITAN TRANSIT DISTRICT

MECHANIC II

DEFINITION

Under general supervision, performs skilled tasks in the repair and maintenance of METRO buses, automobiles, trucks and other METRO equipment; may provide assistance and direction to Mechanic I's; and performs other related duties as assigned.

DISTINGUISHING CHARACTERISTICS

The Mechanic II is the journey level classification in the Mechanic series. The Mechanic II classification is distinguished from Mechanic I which is the entry-level classification that works under close supervision, and distinguished and from the Mechanic III which is the advanced journey level classification.

EXAMPLES OF DUTIES

Performs all the duties of a Mechanic I in addition to the following:

Recognizes potential safety hazards and makes appropriate recommendations to the Lead Mechanic, supervisor, and/or department manager.

Identifies repairs needed; requests necessary parts and materials.

Performs a variety of skilled tasks in mechanical maintenance, repair and modification work on buses, automobiles, trucks and other equipment.

Performs semi-major overhauls as assigned and monitored by the Lead Mechanic, repairs and makes adjustments to compressed natural gas (CNG), diesel and gasoline engines, transmissions, and other systems and components.

Inspects, relines and adjusts brakes, removes and installs tires and performs wheel alignments.

May respond and/or assist with emergency repair road calls.

Provides guidance, technical supervision and assistance to Mechanic I classification.

Maintains METRO-owned property and, tools, tooling and equipment used in vehicle maintenance.

Safely fuels METRO equipment including gasoline, diesel and CNG.

Maintains clean work area.

Maintains, diagnoses, inspects, and repairs onboard compressed Natural Gas (CNG) and Diesel supply tanks, fuel delivery systems and engines.

Maintains accurate written and electronic records, logs and work orders; enters work orders and other documents in Maintenance computer software system.

Performs safety and preventative maintenance inspections as required.

EMPLOYMENT STANDARDS

Working knowledge of:

- Principles and practices of transit diesel and spark ignited engine operation
 Overhaul and repair procedures.
- CNG, diesel and gasoline engine tune-up procedures.
- Procedures used in servicing buses, trucks and automobiles.
- Electrical and hydraulic systems.
- Safe mechanical work practices.
- Electronic, digital and computerized diagnostic equipment.
- Computer software programs.
- Basic mathematical concepts and calculations.
- Air brake systems.

Skill in:

- Using precision measuring instruments
- Operating welding and oxygen acetylene equipment, brake drum lathes, drill presses, and other tools and equipment used in the repair, maintenance and servicing of METRO vehicles.
- Proper use of hand, electric, pneumatic, hydraulic tools and diagnostic equipment.

Ability to:

- Operate welding equipment, brake drum lathes, drill presses, diagnostic equipment and other tools and equipment used in the repair, maintenance and servicing of METRO vehicles.
- Read and comprehend complex technical manuals and schematics.
- Communicate effectively, both orally and in writing using proper English.
- Understand and follow oral and written instructions.
- Establish and maintain effective working relationships with a variety of people.
- Work well with others as well as independently.
- Learn and effectively use METRO's computer hardware, software database programs, and electronic diagnostic equipment including laptop computer.
- Train assigned personnel.
- Learn safe work practices and procedures for high pressure and flammable CNG fuel.
- Safely use the Alternative Fueling Facility.
- Properly and safely utilize hazardous chemicals and materials.

Training and Experience

Any combination of training and experience equivalent to:

Two years of full-time experience as a Mechanic I with METRO.

OR

Three years of full-time experience as a heavy duty mechanic.

Special requirements:

Possession of a valid Class B California driver's license with Passenger Endorsement or the ability to obtain permit within one month and license within three months of employment.

This position is considered a safety sensitive position and requires participation in METRO's Drug and Alcohol testing program.

Must possess tools (up to ¾ inch drive) necessary to perform the duties of the position, and a rollaway toolbox.

Available to work shifts including weekdays, weekends, days, swing, and graveyard, and available for emergency or call-back duty 24 hours a day, seven days a week.

The incumbent will be required to utilize appropriate personal protective equipment (PPE) based on the assigned tasks; the use of safety shoes is required at all times.

Driving record will be reviewed as part of application process.

WORKING CONDITIONS AND PHYSICAL REQUIREMENTS

Position requires sitting, standing, walking, reaching, twisting, turning, kneeling, bending, squatting and stooping in the performance of daily activities. The position also requires grasping, repetitive hand movement and fine coordination when using small hand tools, electronic components and computer keyboards. Near vision is required when reading schematics, instructions and other documents and far vision is required when out in the field. Acute hearing is required when speaking on the radio and providing phone and personal service. The need to lift, carry and push tools and supplies weighing up to 80 pounds is also required. The job duties may expose the employee to the outdoors, which may include exposure to inclement weather, noise, fumes, dust, grease, and air contaminants, hazardous chemicals and materials. Road calls may subject the employee to hazardous roads and conditions.

SANTA CRUZ METROPOLITAN TRANSIT DISTRICT

MECHANIC III

DEFINITION

Under supervision, performs highly skilled tasks in the repair and maintenance of METRO buses, automobiles, trucks and other-METRO equipment; may provide assistance and direction to Mechanic I's and II's; and performs other related duties as assigned.

DISTINGUISHING CHARACTERISTICS

The Mechanic III is the advanced journey level classification in the Mechanic series. Mechanic III's perform maintenance, diagnostic, troubleshooting, overhaul and repair work of the highest degree of difficulty on buses and other equipment. Mechanic III is distinguished from the Mechanic II, which is the journey level, and distinguished from Lead Mechanic which is the supervisory level

EXAMPLES OF DUTIES

Performs all the duties of a Mechanic I and II in addition to the following:

Performs a variety of highly skilled tasks including major overhauls, maintenance, replacement, repair and adjustment of: compressed natural gas (CNG), diesel and gasoline engines, transmissions, and other systems and components.

Bus restoration.

Performs safety and preventative maintenance inspections as required; inspects equipment for defects; diagnoses reasons for malfunction and determines the extent of repairs needed. Communicates with lead mechanics and/or supervisors concerning ongoing status of repairs.

Provides technical supervision and assistance to Mechanic I and II classifications. May respond and/or assist with emergency repair road calls.

Maintains METRO owned property and tools, tooling and equipment used in vehicle maintenance.

Maintains accurate written and electronic records, enters work orders and other documents in Maintenance computer software system.

Maintains, diagnoses, inspects, and repairs onboard compressed Natural Gas (CNG) and Diesel supply tanks, fuel delivery systems and engines.

Maintains clean work area.

Safely fuels METRO equipment including gasoline, diesel and CNG.

EMPLOYMENT STANDARDS

Thorough knowledge of:

- Principles and practices of transit diesel and spark ignited engine operation, and overhaul procedures.
- Methods, materials, tools, equipment and standard practices used to maintain a fleet of vehicles.
- CNG, diesel and gasoline engine tune-up procedures.
- · Electrical and hydraulic systems.
- Safe mechanical work practices.
- Electronic, digital and computerized diagnostic equipment.
- Air brake systems.

Working knowledge of:

- Computer software and database programs.
- Basic mathematical concepts and calculations.

Skill in:

- Using precision measuring instruments and diagnostic equipment.
- Operating welding and oxygen acetylene equipment, brake drum lathes, drill presses, and other tools and equipment used in the repair, maintenance and servicing of METRO vehicles.
- Proper use of hand, electric, pneumatic, and hydraulic tools.

Ability to:

- Read and comprehend complex technical manuals and schematics.
- Communicate effectively, both orally and in writing using proper English.
- Understand and follow oral and written instructions.
- Establish and maintain effective working relationships with a variety of people.
- Work well with others as well as independently.
- Motivate, train and instruct personnel.
- Learn and effectively use METRO's computer hardware, software, database and diagnostic programs, and electronic diagnostic equipment including laptop computers
- Learn safe work practices and procedures for high pressure and flammable CNG fuel.
- Safely use the Alternative Fueling Facility.
- Properly and safely utilize hazardous chemicals and materials.

Training and Experience

Any combination of training and experience equivalent to:

Two years of full-time, satisfactory performance as a Mechanic II with METRO.

OR

A minimum of four years of full-time experience as a heavy duty mechanic which included rebuilding and repairing CNG, and/or diesel engines and related units and assemblies.

Special Requirements

Possession of a valid Class B California driver's license with Passenger Endorsement or the ability to obtain permit within one month and license within three months of employment.

This position is considered a safety sensitive position and requires participation in METRO's Drug and Alcohol testing program.

Must possess tools (up to ¾ inch drive) necessary to perform the duties of the position, and a rollaway toolbox.

Available to work shifts including weekdays, weekends, days, swing and graveyard, and available for emergency or call-back duty 24 hours a day, seven days a week.

The incumbent will be required to utilize appropriate personal protective equipment (PPE) based on the assigned tasks; the use of safety shoes is required at all times.

Driving record will be reviewed as part of application process.

WORKING CONDITIONS AND PHYSICAL REQUIREMENTS

Position requires sitting, standing, walking, reaching, twisting, turning, kneeling, bending, squatting and stooping in the performance of daily activities. The position also requires grasping, repetitive hand movement and fine coordination when using small hand tools, electronic components and computer keyboards. Near vision is required when reading schematics, instructions and other documents and far vision is required when out in the field. Acute hearing is required when speaking on the radio and providing phone and personal service. The need to lift, carry and push tools and supplies weighing up to 80 pounds is also required. The job duties may expose the employee to the outdoors, which may include exposure to inclement weather, noise, fumes, dust, grease, and air contaminants, hazardous chemicals and materials. Road calls may subject the employee to hazardous roads and conditions.

SANTA CRUZ METROPOLITAN TRANSIT DISTRICT

LEAD MECHANIC

DEFINITION

Under general direction of the Shift Supervisor, coordinates, leads, assigns and oversees the work performed by mechanics in the Fleet Maintenance Division; performs highly skilled and complex tasks in the repair and maintenance of METRO buses, automobiles, trucks and other METRO equipment; and performs other related duties as assigned.

DISTINGUISHING CHARACTERISTICS

The Lead Mechanic is the lead worker level classification in the Mechanic series. In addition to performing the duties of the advanced journey level classification, the incumbent assists the supervisor in assigning work, prioritizing assignments and coordinating the workflow. Communicates and coordinates vehicle repair with dispatch and other METRO departments. This position is distinguished from the Mechanic III classification in that the latter does not have lead responsibilities.

EXAMPLES OF DUTIES

Performs all the duties of a Mechanic I, II and III in the maintenance and repair of buses, automobiles, trucks and other METRO equipment in addition to the following:

Plans, schedules, assigns and monitors work shift of mechanic personnel in maintaining, repairing, overhauling and rebuilding of buses, automobiles, trucks and other METRO equipment.

Performs highly skilled and complex tasks in the mechanical repair and maintenance of buses, automobiles, trucks and other METRO equipment.

Inspects the work of mechanics and other fleet maintenance workers, and provides technical assistance and training.

Performs and instructs other Mechanics on: overhauls, repairs and adjustments to transit compressed natural gas (CNG), diesel and gasoline engines, transmissions, and other systems and components.

Responds and/or assigns Mechanics to emergency service repair road calls.

Performs safety and preventative maintenance inspections.

Maintains and assures that METRO-owned property, tools and equipment are maintained and in good working order; makes recommendations for the procurement of tools and repair equipment.

Maintains and/or creates accurate written and electronic records, logs and work orders; enters work orders and other documents in Maintenance computer software system; coordinates the ordering of parts and supplies.

Maintains, diagnoses, inspects, and repairs onboard compressed Natural Gas (CNG) and Diesel supply tanks, fuel delivery systems and engines.

Safely fuel METRO equipment, including gasoline, diesel and CNG.

Maintains clean work areas.

Writes performance evaluations and assists the supervisor with employee selection, training, and development.

Ensures that proper safety practices and procedures are followed including the proper use of personal protective equipment (PPE).

Utilizes METRO computer hardware and software in performance of job duties.

EMPLOYMENT STANDARDS

Thorough knowledge of:

- Principles and practices of CNG, diesel and spark ignited engine operation, overhauls, and tune-up procedures.
- Methods, materials, tools, equipment and standard practices used to maintain a fleet of vehicles.
- Transit vehicle electrical, air and hydraulic systems.
- Mechanical tools, parts and support equipment including their proper identification and application.
- Electronic, digital and computerized diagnostic equipment.
- Safe work practices and procedures, including extremely high pressure and flammable CNG fuel.
- Air brake systems.
- Occupational safety and health standards.
- Computer software programs.
- Basic mathematical concepts and calculations.

Skill in:

- Using precision measuring instruments and diagnostic equipment.
- Operating: welding and oxygen acetylene equipment, brake drum lathes, drill presses and other tools and equipment used in the repair, maintenance and servicing of METRO vehicles. Proper use of hand, electric, pneumatic, and hydraulic tools.

Ability to:

- Read and comprehend complex technical manuals and schematics.
- Diagnose defects in transit and automotive equipment and make appropriate recommendations for repair.

- Train, teach, coach, motivate, direct, and assess other Mechanics.
- Schedule workloads and prioritize work assignments.
- Keep accurate written and electronic records, logs and reports.
- Communicate effectively orally and in writing using proper English.
- Establish and maintain effective working relationships with others.
- Motivate, train and supervise personnel.
- Understand and follow oral and written instructions.
- Work within deadlines and schedules.
- Effectively use METRO's computer hardware, software, database and diagnostic programs, and electronic diagnostic equipment including laptop computers.
- Safely use the Alternative Fueling Facility.

Training and Experience

Any combination of training and experience equivalent to:

One year of full-time, satisfactory performance as a Mechanic III with METRO.

OR

Three years of full-time, satisfactory performance as a Mechanic II with METRO.

OR

Five years of full-time experience as a heavy-duty mechanic which included rebuilding and repairing CNG, and/or diesel engines and related units and assemblies.

Some supervisory experience preferred.

Special Requirements

Possession of a valid Class B California driver's license with Passenger Endorsement or the ability to obtain permit within one month and license within three months of employment.

This position is considered a safety sensitive position and requires participation in METRO's Drug and Alcohol testing program.

Must possess tools (up to ¾ inch drive) necessary to perform the duties of the position, and a rollaway toolbox.

Available to work shifts including weekdays, weekends, days, swing, and graveyard, and available for emergency or call-back duty 24 hours a day, seven days a week.

The incumbent will be required to utilize appropriate personal protective equipment (PPE) based on the assigned tasks; and the use of safety shoes is required at all times.

Driving record will be reviewed as part of application process.

WORKING CONDITIONS AND PHYSICAL REQUIREMENTS

Position requires sitting, standing, walking, reaching, twisting, turning, kneeling, bending, squatting and stooping in the performance of daily activities. The position also requires grasping, repetitive hand movement and fine coordination when using small hand tools, electronic components and computer keyboards. Near vision is required when reading schematics, instructions and other documents and far vision is required when out in the field. Acute hearing is required when speaking on the radio and providing phone and personal service. The need to lift, carry and push tools and supplies weighing up to 80 pounds is also required. The job duties may expose the employee to the outdoors, which may include exposure to inclement weather, noise, fumes, dust, grease, and air contaminants, hazardous chemicals and materials. Road calls may subject the employee to hazardous roads and conditions.

SANTA CRUZ METROPOLITAN TRANSIT DISTRICT

FLEET MAINTENANCE SUPERVISOR

DEFINITION

Under direction, assists in planning and supervising the operation of the Fleet Maintenance Department; supervises the mechanical and body repair, retrofitting, maintenance, diesel and CNG fueling, servicing, and cleaning of METRO buses, vehicles, and equipment; and performs other duties as assigned.

EXAMPLES OF DUTIES

Plans, coordinates, schedules, assigns, and supervises the employees in the repair, maintenance, and service of METRO vehicles and equipment.

Assists in development of department policies, procedures, work standards rules and budget; enforces METRO and department rules, regulations, policies, procedures, and work standards.

Develops and implements record keeping systems for vehicle maintenance, repairs, inspections, road calls, service, fuel consumption, and parts and labor costs; prepares periodic reports on maintenance activities and projects; and monitors maintenance standards and performance in areas of oil/fuel analysis, road calls, labor costs, bus cleanliness, vehicle inspections, and shop safety; reviews repair work estimates.

Assists manager in departmental planning and determining staffing needs; participates in developing specifications for the purchase of equipment, vehicles, and tools. Monitors budget.

Supervises and assists employees in diagnoses of mechanical failures and recommends solutions; and develops, implements, and maintains a preventive maintenance program for transit vehicles.

Instructs and trains employees in improved work techniques and safety measures and recommends employees for training; evaluates training options; determines training required by federal, state, and local laws and regulations; and plans, assists and conducts training as appropriate.

Participates in employee selection; prepares, conducts, and reviews employee performance evaluations.

Represents the department at meetings; may serve as liaison to other departments, the public, and outside agencies; reviews, investigates, and responds to complaints regarding mechanical or safety problems.

Investigates vehicle accidents, prepares damage reports and reviews accident reports; determines mechanical problems and recommends corrective action; prepares employee injury reports.

Ensures department is in compliance with federal, state, and local laws and regulations.

Ensures that proper safety practices and procedures are followed including the proper use of personal protective equipment (PPE).

Utilizes office equipment, computer hardware and software to include: word processing, spreadsheet, and database programs in the performance of job duties.

EMPLOYMENT STANDARDS

Knowledge of:

- Manual and automated record keeping systems.
- Bus operation and operation of equipment used in driving a bus.
- Proper handling procedures for hazardous materials, health and safety regulations, safe work practices and proper equipment operating procedures.
- Preventive maintenance practices and methods.
- Mechanical, electrical, air, and hydraulic systems of transit buses and vehicles.
- Techniques, procedures, equipment, tools, and materials used for maintenance, repair and service of METRO vehicles.
- Federal, state, and local laws and regulations regarding employee safety and work environment requirements.
- State vehicle codes and regulations regarding buses, vehicles, and equipment.
- Standard office equipment and software.

Ability to:

- Operate, maintain, and adjust department mechanical equipment and tools.
- Gather, interpret, and record data accurately.
- Read, comprehend, and interpret complex technical manuals and schematics.
 Diagnose mechanical failures and estimate time and materials necessary for maintenance and repair jobs.
- Plan, schedule, organize, prioritize, supervise, and evaluate the work of others.
- Interpret, apply, and explain regulations, standards, policies, and procedures.
- Develop and maintain accurate and effective record keeping systems.
- Establish and maintain cooperative working relationships with the public, METRO employees, and others.
- Communicate effectively in oral and written form.
- Perform mathematical calculations, ratios and percentages.
- Learn and instruct in the safe operation of the Alternative Fueling Facility.

Training and Experience

Any combination of training and experience equivalent to:

Five years full-time experience as a heavy-duty diesel and/or alternate fuel mechanic repairing and rebuilding diesel engines and related components, including three years supervisory or lead experience. College level course work in business, transit management, hazardous materials technology, industrial technology, and behavioral science is desirable.

Special Requirements

Possession of a valid California class B driver license with passenger endorsement and a safe driving record.

Available to work shifts including weekdays, weekends, days, swing, and graveyard, and available for emergency or call-back duty 24 hours a day, seven days a week.

This position is considered a safety sensitive position and requires participation in METRO's Drug and Alcohol testing program.

The incumbent will be required to utilize appropriate personal protective equipment (PPE) based on the assigned tasks; and the use of safety shoes is required at all times.

Driving record will be reviewed as part of application process.

WORKING CONDITIONS AND PHYSICAL REQUIREMENTS

Position requires sitting, standing, walking, reaching, twisting, turning, kneeling, bending, squatting and stooping in the performance of daily activities. The position also requires grasping, repetitive hand movement and fine coordination when using small hand tools, electronic components and computer keyboards. Near vision is required when reading schematics, instructions and other documents and far vision is required when out in the field. Acute hearing is required when speaking on the radio and providing phone and personal service. The need to lift, carry and push tools and supplies weighing up to 80 pounds is also required. The job duties may expose the employee to the outdoors, which may include exposure to inclement weather, noise, fumes, dust, grease, and air contaminants, hazardous chemicals and materials. Road calls may subject the employee to hazardous roads and conditions.

SANTA CRUZ METROPOLITAN TRANSIT DISTRICT

DATE: August 13, 2010

TO: Board of Directors

FROM: Terry Gale Information Technology Manager

SUBJECT: CONSIDERATION OF AN AMENDMENT TO THE CONTRACT WITH

MAINTSTAR INC. FOR ADDITIONAL PROGRAMMING

REQUIREMENTS, ADDITIONAL ON-SITE TRAINING, AND ONSITE

TECHNICAL SUPPORT DURING SYSTEM STARTUP FOR AN

AMOUNT NOT TO EXCEED \$21,176.

I. RECOMMENDED ACTION

That the Board of Directors authorize the General Manager to execute an amendment to the contract with MaintStar Inc. for additional programming requirements, additional onsite training, and on-site technical support during system startup for an amount not to exceed \$21,176.

II. SUMMARY OF ISSUES

- Santa Cruz METRO entered into a contract with MaintStar Inc. for the purchase and implementation of a fleet and facilities management software system on September 1, 2009.
- During the installation and implementation phase of the contract, it was determined that there was a need for additional programming services for importing fuel and oil data from multiple formats and additional training of Santa Cruz METRO personnel on the procedures for the processing of this data.
- During the startup of the software system it was essential for MaintStar Technical Support to be on-site to resolve technical issues and to insure a successful and time critical start to using the new maintenance program.
- During the installation and implementation phase of the contract, it was also determined that there was a need for program changes to create a receiving log file.

III. DISCUSSION

Santa Cruz METRO entered into a contract with MaintStar Inc. for the purchase and implementation of a fleet and facilities management software system on September 1, 2009. During the installation and implementation phase of the contract, staff determined a need for additional programming services from MaintStar Inc. for importing fuel and oil data from

Board of Directors Board Meeting of August 13, 2009 Page 2

multiple formats. The contract only supported importing from one data format for fuel and did not include automatic updating of oil, automatic transmission fluid and antifreeze, data that is supplied by the Fuel Force system located at the River Street Service Station. It was also determined that there was a need to be able to upload data supplied to Santa Cruz METRO from Devco Oil, Inc. for the fueling of both Fleet and ParaCruz vehicles.

During the startup or "go live" phase of the software implementation it was essential for MaintStar technical support to be on-site to resolve technical issues. During the installation and implementation phase of the contract, it was also determined that there was a need for program changes to create a receiving log file. This will communicate with the new purchasing software and allow better tracking and accounting of the parts budget.

Staff recommends that a contract amendment be executed with MaintStar Inc. for an additional \$21,176 for additional software programming requirements, additional on-site training, and on-site technical support during system startup for a new contract total not to exceed \$306,176.

IV. FINANCIAL CONSIDERATIONS

Original contract total approved by the Board of Directors was for a not to exceed amount of \$285,000. During the design and implementation phase of the contract there was a reduction of cost due to deletions and modifications of the scope in an amount of \$8,324. Additional cost for five weeks of training and technical support on-site: \$24,000. Additional cost for programming requirements to import fuel, oil, automatic transmission fluid and antifreeze data: \$3,500. Additional cost for program changes to create a receiving log file: \$2,000. Total cost for additional services: \$29,500. Total cost for contract amendment: \$29,500 - \$8,324 = \$21,176. Additional funds to support this project are included in the FY11 Final Capital Budget under IT Projects-Replace Fleet & Facilities Maintenance Software.

V. ATTACHMENTS

Attachment A: Contract Amendment with MaintStar Inc.

Prepared By: Lloyd Longnecker, Purchasing Agent

Date Prepared: July 28, 2010

SANTA CRUZ METROPOLITAN TRANSIT DISTRICT FIRST AMENDMENT TO CONTRACT FOR PURCHASE AND IMPLEMENTATION OF A FLEET/FACILITIES MANAGEMENT SOFTWARE SYSTEM (09-14)

This First Amendment to the Contract for purchase and implementation of a fleet/facilities management software system is made effective August 13, 2010 between the Santa Cruz Metropolitan Transit District, a political subdivision of the State of California ("Santa Cruz METRO") and MaintStar, Inc. ("Contractor").

1. RECITALS

- 1.1 Santa Cruz METRO and Contractor entered into a Contract for purchase and implementation of a fleet/facilities management software system ("Contract") on September 1, 2009.
- 1.2 Santa Cruz METRO requires additional programming services for import of fuel, oil, automatic transmission and antifreeze fluid data from multiple sources.
- 1.3 Santa Cruz METRO requires additional on-site training of Santa Cruz METRO personnel.
- 1.4 Santa Cruz METRO requires additional on-site technical support during software system startup.
- 1.5 Santa Cruz METRO requires additional programming services for creation of a receiving log file.

Therefore, Santa Cruz METRO and Contractor amend the Contract as follows:

2. COMPENSATION

2.1 Article 5.01 Terms of Payment is amended to include the following language:

Santa Cruz METRO shall compensate Contractor an additional \$29,500 for additional programming services for import of fuel, oil, automatic transmission and antifreeze fluid data from multiple sources, additional on-site training of Santa Cruz METRO personnel, and additional on-site technical support during software system startup. New contract total not to exceed \$306,176.

3. REMAINING TERMS AND CONDITIONS

3.1 All other provisions of the Contract that are not affected by this amendment shall remain unchanged and in full force and effect.

4. AUTHORITY

4.1 Each party has full power to enter into and perform this First Amendment to the Contract and the person signing this First Amendment on behalf of each has been properly

authorized and empowered to enter into it. Each party further acknowledges that it has read this First Amendment to the Contract, understands it, and agrees to be bound by it.

Signed on
SANTA CRUZ METROPOLITAN TRANSIT DISTRICT
Leslie R. White General Manager
Schort Manager
CONTRACTOR
MAINTSTAR, INC.
By
Louis J. Tonetti
National Sales Manager
Approved as to Form:
Margaret R. Gallagher District Counsel

SANTA CRUZ METROPOLITAN TRANSIT DISTRICT

DATE: August 13, 2010

TO: Board of Directors

FROM: Angela Aitken, Finance Manager and Acting Assistant General Manager

SUBJECT: CONSIDERATION OF A RESOLUTION AUTHORIZING SUBMITTAL

OF A REVISED TDA/STA CLAIM FOR FY11 STA FUNDS.

I. RECOMMENDED ACTION

That the Board of Directors adopt a resolution authorizing the General Manager to submit a revised TDA/STA claim to the Santa Cruz County Regional Transportation Commission (SCCRTC) for FY11 State Transit Assistance (STA) funds.

II. SUMMARY OF ISSUES

- On March 22, 2010, Governor Schwarzenegger signed the "gas-tax swap" legislation (ABx8 9) which made an immediate one-time appropriation of \$400 million to the State Transit Assistance (STA) program.
- Santa Cruz METRO will receive an allocation of \$2,801,550 in STA funds for Santa Cruz County transit operations.
- Santa Cruz METRO will use the STA revenue in its FY11 Operating Budget.
- Staff recommends adopting the attached resolution (Attachment A) authorizing the General Manager to submit the revised FY11 TDA/STA Claim Form (Attachment B) for STA funds to the Santa Cruz County Regional Transportation Commission (SCCRTC).

III. DISCUSSION

On March 22, 2010, Governor Schwarzenegger signed into law ABx8 9, the "gas tax swap" legislation, which made an immediate appropriation of \$400 million to the State Transit Assistance (STA) program. An existing balance remaining in the Public Transit Account since STA payments were suspended by the FY09 California budget enabled this one-time appropriation to the STA program. Santa Cruz METRO received no STA funds last year.

Santa Cruz METRO's allocation of the STA revenue is \$2,801,550. In the past, efficiency criteria attached to STA funding limited Santa Cruz METRO's use of STA revenue to capital projects. ABx8 9 temporarily suspended STA efficiency criteria through FY11 and FY12 to ensure that transit operators can use STA funds for operations. Santa Cruz METRO will apply the current allocation of STA revenue to its FY11 operating budget. Because the exact amount

of STA funds was unknown until the State Controller's Office published the individual allocations amounts on 6/24/10, the *FY 11 & FY12 Final Budget* used an estimate of \$2,800,000 in STA operating revenue for FY11.

Staff recommends adopting the attached resolution (Attachment A) authorizing the General Manager to submit a revised TDA/STA Claim Form to the Santa Cruz County Regional Transportation Commission (SCCRTC) in the amount of \$2,801,550 in STA revenue for FY11 public transit operations in Santa Cruz County. The revised TDA/STA Claim Form (Attachment B) is presented with strikeout and underlined text as requested by the SCCRTC.

IV. FINANCIAL CONSIDERATIONS

If the SCCRTC approves the revised claim, Santa Cruz METRO will receive \$2,801,550 in STA revenue for the FY11 Operating Budget.

V. ATTACHMENTS

Attachment A: Resolution Authorizing a Claim for FY11 STA Funds

Attachment B: Revised FY11 TDA/STA Claim Form

Staff Report prepared by Thomas Hiltner, Grants/Legislative Analyst Date Prepared: July 28, 2010

BEFORE THE BOARD OF DIRECTORS OF THE SANTA CRUZ METROPOLITAN TRANSIT DISTRICT

Resolution No.
On the Motion of Director:
Duly Seconded by Director:
The Following Resolution is:

RESOLUTION OF THE BOARD OF DIRECTORS OF THE SANTA CRUZ METROPOLITAN TRANSIT DISTRICT AUTHORIZING A CLAIM TO THE SANTA CRUZ COUNTY REGIONAL TRANSPORTATION COMMISSION FOR STATE TRANSIT ASSISTANCE FUNDS

WHEREAS, on March 22, 2010, the California Governor signed into law Assembly Bill 9 (ABx8 9) which made an immediate appropriation of \$400 million to the State Transit Assistance (STA) program for FY10 and FY11; and

WHEREAS, the State Controller is authorized under Section 99313 of the Public Utilities Code to allocate State Transit Assistance (STA) funds to regional transportation planning agencies and county transportation commissions; and

WHEREAS, in accordance with the Sections 99313 and 99314 et al of the Public Utilities Code, the Santa Cruz Metropolitan Transit District is authorized to submit a claim for STA funds to the Santa Cruz County Regional Transportation Commission; and

WHEREAS, the Santa Cruz Metropolitan Transit District's proposed expenditure of STA funds for public transit operations is in accordance with the Regional Transportation Plan and with ABx8 9 which suspends efficiency criteria to permit the use of STA funds for operating assistance; and

WHEREAS, the level of passenger fares and charges is sufficient to enable the Santa Cruz Metropolitan Transit District to meet the fare revenue requirements of Public Utilities Code Section 99268.2(b); and

WHEREAS, the Santa Cruz Metropolitan Transit District is not precluded by any contract entered into on or after June 28, 1979, from employing part-time drivers or from contracting with common carriers of persons operating under a franchise or license; and

WHEREAS, the sum of the Santa Cruz Metropolitan Transit District's allocations from the State Transit Assistance fund and from the Local Transportation Fund does not exceed the amount the Santa Cruz Metropolitan Transit District is eligible to receive during FY11, and;

Resolution No Page 2	0
Metropolitan California Co	REAS , such funding, however, shall not relieve the Santa Cruz Transit District of its responsibility pursuant to Section 6735 of the ode of Regulations, Title 21, Chapter 3 (21 CCR §6735) to repay excess from the Local Transportation Fund; and
effort to imp	REAS , the Santa Cruz Metropolitan Transit District has made a reasonable element the productivity improvements recommended pursuant to Public Section 99244; and
	REAS , the Santa Cruz Metropolitan Transit District is making full use of available under the Intermodal Surface Transportation Efficiency Act of the as amended:
Santa Cruz M	THEREFORE, BE IT RESOLVED , that the General Manager of the detropolitan Transit District is authorized to submit a claim for \$2,801,550 in Assistance funds for FY11 public transit operations.
PASS	ED AND ADOPTED this 13th day of August, 2010 by the following vote:
AYES:	Directors -
NOES:	Directors -
ABSTAIN:	Directors -
ABSENT:	Directors -
	APPROVEDELLEN PIRIE
	Board Chair
ATTEST	LESLIE R. WHITE General Manager
APPROVED	AS TO FORM:
	GARET GALLAGHER et Counsel

Transportation Development Act (TDA) – Local Transportation Funds and State Transit Assistance (STA) CLAIM FORM

Submit a separate form for each project.

This form has been developed in an effort to standardize information required from TDA recipients, based on TDA Statute, RTC Rules and Regulations, and/or RTC board requests.

If you have any questions about this claim form or would like an electronic copy of the form, please contact the Santa Cruz County Regional Transportation Commission at 460-3200

Project Information

1.	Project Title: Public Transit Operations Santa Cruz County							
2.	. Implementing Agency: Santa Cruz Metropolitan Transit District (Santa Cruz METRO)							
3.	Sponsoring Agency (if different) – must be a TDA Eligible Claimant:							
<u>4.</u> 4.	_TDA funding requested this claim: \$4,974,478 STA funding requested this claim: \$2,801,550							
5.	Fiscal Year (FY) for which funds are claimed: FY 2011							
6.	General purpose for which the claim is made, identified by the article and section of the Act which authorizes such claims: Article 8 Bicycle and/or Pedestrian Facility Article 8 Specialized Transportation Article 3 & 8 TDA Admin or Planning							
1	Contact Person/Project Manager Name: Angela Aitken, Finance Manager and Acting Assistant General Manager Telephone Number: (831) 426-6080 E-mail: aaitken@scmtd.com							
Ş	Secondary Contact (in event primary not available) :_ Tove-Beatty Thomas Hiltner							
-	Telephone Number: (831) 426-6080 E-mail: theattythiltner@scmtd.com	1						
	Project/Program Description/Scope (use additional pages, if needed, to provide details such as welements/tasks.	ork/						
para	This project provides operating assistance for fixed-route public transit and ADA complement transit operations in Santa Cruz County. Fixed-route public transit operations require a maximum flee —vehicles to serve 40 routes throughout Santa Cruz County. ParaCruz, Santa Cruz METR	t of						

complementary paratransit service, operates 38 accessible vans in demand-response service for persons who,

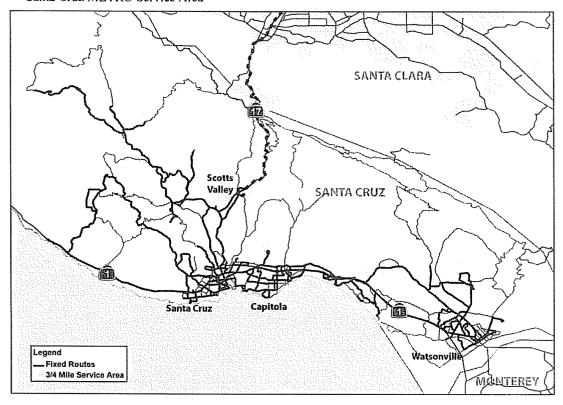
F:\GRANTS\S\SCCRTC\TDA_sta\FY11 TDA_STA_Claim\FY11 STA_Claim Att B markup.docF:\GRANTS\S\SCCRTC\TDA_sta\FY11 TDA_Claim\FY11 TD

due to disability, cannot access the fixed-route system.

Santa Cruz METRO FY 11 TDA<u>STA</u> Claim Page 2

9. Project Location/Limits (attach a map and/or photos if available/applicable, include street names):

Santa Cruz METRO Service Area



10. Justification for the project. (Why is this project needed? Primary goal/purpose of the project; problem to be addressed; project benefits; importance to the community)

This project supports public fixed-route transit and paratransit service in Santa Cruz County. Public transit serves as an alternative transportation mode of choice and as essential lifeline transportation for residents who do not have access to a privately owned vehicle.

11. Project Goals:

Measures of performance, success or completion to be used to evaluate project/program (ex. increase use of facility/service, decrease collisions, etc.):

- a. Total Annual passenger trips
- b. Number of people to be served/anticipated number of users of project/program (ex. number of new or maintained bike miles; number of people served/rides provided): For FY11, Santa Cruz METRO will carry an estimated 4,997,047 trips on its fixed-route and paratransit services.
- 12. Consistency and relationship with the Regional Transportation Plan (RTP) Is program/project listed in the

Santa Cruz METRO FY11 TDA/SIA Claim | Page 3

RTP and/or consistent with a specific RTP Goal/Policy? Yes

- Goal 1. Preserve and Maintain the Existing Transportation System Emphasizing Safety and Efficiency
- Goal 2. Increase Mobility by Providing an Improved and Integrated Multi-Modal Transportation System
- 13. Impact(s) of project on other modes of travel, if any (ex. parking to be removed):
 - Reduce congestion on local streets and roads by providing alternatives to private automobile.
 - Increase range of travel for bicycles by accommodating bikes on buses.
 - Provide feeder service to intercity bus, rail and airline network at San Jose.
- 14. Estimated Project Cost/Budget, including other funding sources, and Schedule: (attach project budget). Specialized Transportation Claims require 10% local match. Local match can take the form of fares, donations, agency charges, grants, revenue sharing and other non-restricted sources. In kind services many NOT apply toward the local match.

What is the total project cost? \$37,896.043-\$37,279,317 (FY11 Operating Budget) Is project fully funded? Yes

What will TDA and STA funds be used on (ex. administration, brochures, engineering, construction)?

- Administration
- Operations

15.	Preferred Method and Schedule for TDA TDA and STA fund distribution (see RTC Rules and Regulations for details): a. Bike/Ped: Up to 90% upon initiation of work OR 100% upon project completion
	b. CTSA: Quarterly disbursement, with up to 35% in first quarter, and the remaining quarterly payments being one-third of the remaining claim amount; OR Quarterly disbursement
	c. Volunteer Center: Full approved claim amount in the first quarter
	d. Santa Cruz METROTD: + Quarterly disbursement of TDA Funds Lump-sum payment of STA Funds

Santa Cruz METRO FY 11 TDA/STA Claim Page 4

ΓDA Eligibility:	YES?/NO?
A. Has the project/program been approved by the claimant's governing body? Attach resolution to claim. (If "NO," provide the approximate date approval is anticipated.)	YES
B. Has this project previously received TDA funding?	YES
C. For capital projects, have provisions been made by the claimant to maintain the project or facility, or has the claimant arranged for such maintenance by another agency? (If an agency other than the Claimant is to maintain the facility provide its name:	NA
D. Bike, Ped, and Specialized Transportation Claims: Has the project already been reviewed by the RTC Bicycle Committee and/or Elderly/Disabled Transportation Advisory Committee? (If "NO," project will be reviewed prior to RTC approval).	NA
E. For "bikeways," does the project meet Caltrans minimum safety design criteria pursuant to Chapter 1000 of the California Highway Design Manual? (Available on the internet via: http://www.dot.ca.gov).	NA

Santa Cruz METROTD, CTSA, Bike to Work, CTSC Only - PLEASE KEEP ANSWERS BRIEF

- 17. Improving Program Efficiency
 - Describe any areas where special efforts have been made in the last fiscal year to reduce operating cost and/or increase ridership/program usage. Note any important trends.
 - 1. Continued service planning efforts to recalibrate trip run times by collecting and analyzing vehicle location data using GPS-enabled cell phones and Xora tracking software.
 - 2. Extended customer service hours at Santa Cruz Metro Center.
 - 3. Coordinated Highway 17 Express schedule with Amtrak schedule to meet more trains at San Jose Diridon Station.
 - 4. Reduced travel time on Route 54 with service adjustment.
 - Goals for next fiscal year (ex. identify opportunities to maximize economies of scale). Describe any areas where special efforts will be made to improve efficiency and increase program usage/ridership:
 - 1. Use new ParaCruz Automated Callback System to increase efficiency by reducing "no-show" trips.
 - 2. Reduce maintenance costs and improve quality of service with 27 new paratransit replacement vans.
 - 3. Improve system access through updated internet site.
 - 4. Improve scheduling, dispatch, planning and customer service efficiency with software upgrades.
 - 5. Improve fare collection with new fareboxes.

18. What is different from last year's program/claim? Santa Cruz METRO operations are unchanged. New
vans, fareboxes and information technology systems will be operational in FY11. For FY11, the TDA
amount Claim is less than FY10- and adds STA revenue allocated by ABx8 9 of 3/22/10.
19. Schedule of regular progress reports including an evaluation at the end of the year:

SCMD - April each year		
☐ Specialized Transportation: Qu	arterly to E/D TAC, RTC	(Months/Year)
CTSA: Bicycle Committee	(Month, year); RTC	(Month, year)
B2W: Bicycle Committee	(Month, year); RTC	(Month, year)

Santa Cruz METRO FY11 TDA<u>/STA</u> Claim | Page 5

CTSA and Volunteer Center (Article 8) Only

- 20. Are these transportation services responding to transportation needs not otherwise being met within the community or jurisdiction of the claimant? Describe.
- 21. Where appropriate, are these specialized transportation services coordinated with other transportation services? Describe.

Santa Cruz METROTD & RTC Only

- 22. List the recommendations provided in your last Triennial Performance Audit and your progress toward meeting them.
 - Describe the work your agency has undertaken to implement each performance audit recommendation and the steps it will take to fully implement the recommendation.
 - For any recommendations that have not been implemented, explain why the recommendation has not been implemented and describe the work your agency will undertake to implement each performance audit recommendation.
 - Describe any problems encountered in implementing individual recommendations.

June, 2007 Performance Audit Recommendations to the Transit District:

- 1. Public Utilities Code Section 99244 requires the RTC to establish a process to review SCMTD's operation for possible implementation of changes making the operation more efficient. We recommend the SCMTD actively participate in the process set up by the RTC.
 - Santa Cruz METRO and SCCRTC staff defined new performance reporting measures (see page 8) which have been used with submission of the TDA Claims in FY09, FY10 and FY11.
- 2. Participate in the Human Service Coordination Planning Process which the SCCRTC will begin in 2007.
 - Santa Cruz METRO participated with AMBAG and SCCRTC to develop the Coordinated Public Transit-Human Services Transportation Plan. AMBAG adopted the Final CPTHSTP in May, 2008.
 - Santa Cruz METRO participated with UCSC and SCCRTC staff in selection of projects to receive JARC/NF funding in FY2008.
 - Santa Cruz METRO participates in the Elderly and Disabled Transportation Advisory Committee to facilitate coordination of specialized transportation services.
- 3. The Santa Cruz METROTD should consider implementing a strategic marketing plan aimed at increasing ridership. This effort could focus on the community TDM realm by participating in region-wide mobility plans.
 - Santa Cruz METRO upgraded its internet site to add new trip planning features, ticket sales and improved route maps. These enhanced features will improve transit system access to retain patrons and attract new riders.
 - Santa Cruz METRO continues to participate in the regional blueprint planning process to improve mobility through application of "smart growth" practices.
 - Santa Cruz METRO is an active participant in the development of the Santa Cruz County Regional Transportation Plan 2010.
 - Santa Cruz METRO seeks to increase ridership by maintaining safe, efficient transit service and by
 offering passenger amenities such as free internet service on the Highway 17 Express.
 - Santa Cruz METRO has applied for several grants that include comprehensive public outreach performance measures targeted at underserved groups.

Santa Cruz METRO FY 11 TDA<u>/STA</u> Claim Page 6

Santa Cruz METROTD Only

- 23. Farebox Recovery Ratio: (split out=urbanized service vs. non-urban service farebox ratios for prior year and year-to-date) NOTE: Due to interlining of rural/urbanized area service and the comparatively small amount of rural service operated in Santa Cruz, Santa Cruz METRO does not separately track revenue attributable to rural ridership. Published FY10 Budget:
 - Fare Revenue: \$8,927,444
 - Local Support Revenues: \$ 37,103,973
 - Operating Cost: \$ 40,935,309
 - Ratio Fare Rev/Op Cost: 21.8% (minimum required=15%)
 - Cost per ride being subsidized for different services/funds: NA

Note: Exemptions for calculating operating costs - spell out in your operating budget summary.

- Service extensions are exempt until two years after the end of the fiscal year during which they were established (PUC Sec 99268 8). This exemption applies only if the new service was not provided nor was funded by LTF/STA during any of the prior three fiscal years.
- The additional operating costs to a transit operator of providing comparable complementary paratransit services, pursuant to the Americans with Disabilities Act, that exceed operator's prior year costs as adjusted by the CPI are excluded from operating cost.
- The costs of providing ridesharing services are also excluded from operating costs.
- 24. Current operating cost ratio versus FY 1978-79 ratio (for services to the general public).

SCMTD REVENUE RATIO FY79				SCMTD REVENUE RA	ATI	O FY10
FARES:			FARE	 ES:		
				Passenger Fares	\$	3,416,931
Passenger Fares	\$	657,335		Special Transit Fares	\$	3,682,013
Special Transit Fares	:	220,261		Paratransit Fares		327,254
Other Trans Rev.		795		Highway 17 Fares	: :	1,501,246
Total Fares		878,391		Total Fares		8,927,444
TAXES		:	TAXE	ES		
Property Tax		11,454	i			***************************************
Sales Tax		1,036,540				
Total Taxes		1,047,994	Sales	s Tax		16,201,999
TOTAL REVENUE	\$	1,926,385	TOTA	AL REVENUE	\$	25, 129,443
OPERATING EXPENSE		3,384,715	OPE	RATING EXPENSE	\$	40,935,309

REVENUE RATIO FY79		56.9%	REVE	NUE RATIO FY10		61.4%

Santa Cruz METRO FY11 TDA/<u>STA</u> Claim | Page 7

- 25. Did the SCMTD operating budget increase over 15% from the prior fiscal year? No. METRO's FY11 operating budget decreased to \$37.389.043\$37.279.317 from \$40,935,309 in FY10, a decrease of 7.4968.9% from the prior fiscal year.
 - If the answer is yes, please provide a statement identifying and substantiating the reason or need for the increase in the transit operating budget in excess of 15% above the preceding year, and identify substantial increases or decreases in the scope of operations or capital provisions for major new service (transit claimants only, if applicable).
- 26. Operating statistics (compare current fiscal year to date to last three full fiscal years; *TDA required performance indicators), submit items from the following list
 - Annual passengers
 - Rides/passenger trips provided by type (student, senior, adult, pass holders, etc, or however stat's kept) and amount of TDA \$ used for each type of ride. TDA amount not calculated by ride type

FY09	UCSC Student	UCSC Staff	Total UC	Cabrillo	Cash	Tickets	S/D	Day Pass	S/D Day Pass	Pre-Paid Fares	Pacific Shores	W/C	Bike	RIDERS
TOTAL	2,374,357	212,771	2,587,128	277,899	1,350,205	114,894	146,830	22,694	15,454	1,504,543	7,272	22,650	206,425	6,026,920

- Annual service hours: Performance Indicators, page 8
- Passengers per vehicle service hour* Performance Indicators, page 8
- Annual service miles Performance Indicators, page 8
- # of fixed-route miles. 499 (directional route miles)
- Service Area square miles: 450 (Santa Cruz County)
- Service Area Population: 268,637 (State of California, Dept. of Finance, May 2009)
- Passengers per vehicle service mile* Performance Indicators, page 8
- Average passengers per weekday: 20,035 (FY09)
- Total operating costs in budget: included with Budget
- Operating cost per vehicle service hour* Performance Indicators, page 8
- Total operating cost per passenger* Performance Indicators, page 8
- Average Farebox Revenue per passenger (describe what is included) Performance Indicators, page 8.
 Average farcbox revenue includes annual farcs collected on board, contract farcs, ridership-based payments and commissions divided by annual passengers.
- Vehicle Service hours/Employee* Performance Indicators, page 8
- # of routes: 40
- # of bus stops: 999
- # of vehicles in operation: 87102
- # of monthly bus passes in circulation: 2,030 (avg. FY09)
- Max vehicles in service at any time: 8785
- Hours of service. 04:15 02:00 weekday; 06:05-03:00 weekend
- Actual financials compared with budget included with budget
- Actual number of rides provided compared with goal and text about whether goal was met and why/why
 not See Performance Indicators, page 8. Santa Cruz METRO does not establish specific ridership
 goals.

Santa Cruz METRO FY 11 TDA<u>/STA</u> Claim Page 8

Performance Indicators

	Santa Cruz METRO Op	erating Stats		an part of the second
Operating Expenses	FY07	FY08	FY09	FY10 YTD
Local Fixed-Route Expenses	\$27,766,768	\$29,605,178	\$29,106,833	\$24,553,931
Highway 17	\$1,620,992	\$1,722,320	\$1,786,045	\$1,717,481
Paratransit	\$3,169,853	\$3,602,134	\$3,626,157	\$3,229,338
TOTAL Operating Expenses	\$32,557,613	\$34,929,632	\$34,519,035	\$29,500,749
System Information	FY07	FY08	FY09	FY10 YTD
Directional Route Miles	499	499	499	499
Number of Bus Stops	1,000	1,000	999	999
Number of Routes	40	40		40
Total Active Fleet	115	112	112	102
Maximum Bus in-svc. (WD)	82	82	87	85
Total METRO Employees	317	319	315	314
Revenue Hour Per Employee	698	702	711	596
Workers Comp/100 employees/mo.	0.73	N/A	N/A	N/A
Local Fixed-Route Performance	FY07	FY08	FY09	FY10 YTD
Ridership	5,360,699		5,708,338	
Revenue Hours	200,130			4,543,242 168,994.91
Revenue Miles	2,728,654			
Passengers Per Hour				2,289,156.65
Passengers Per Mile	26.79		28.24	
Total Cost Per Passenger	1.96		2.08	
Revenue Per Passenger	\$5.48	· · · · · · · · · · · · · · · · · · ·	\$5.41	\$5.78
	\$1.16		\$1.22	
Farebox Recovery	22.49%	22.49%	23.97%	22.63%
Highway 17 Performance	FY07	FY08	FY09	FY10 YTD
Ridership	244,618		318,582	251,134
Revenue Hours	21,057	21,760.9	21,705.1	18,044.7
Revenue Miles	520,407	532,247.6		483,406.0
Passengers Per Hour	11.62	12.41	14.68	~~~~
Passengers Per Mile	0.47	0.51	0.56	
Total Cost Per Passenger	\$6.63	\$6.38	<u> </u>	
Revenue Per Passenger	\$3.35		\$3.25	
Farebox Recovery	50.52%	52.12%	57.90%	52.06%
Fixed-Route Totals	FY07	FY08	FY09	FY10 YTD
Ridership	5,605,317		6,026,920	4,794,376
Revenue Hours	221,188	***************************************		
Revenue Miles	3,249,061	3,266,071	3,309,303	2,772,563
Cost Per Revenue Hour	\$132.86		- · · · · · · · · · · · · · · · · · · ·	
Passengers Per Hour	25.34		26.92	25.63
Passengers Per Mile	1.73		1.82	
Revenue Per Passenger	\$1.38	\$1.43	\$1.46	\$1.46
Cost Per Passenger	\$5.24			\$5.48
Subsidy Per Passenger	\$3.86			\$4.02
Passenger Accidents/100k miles	0.00			N/A
Vehicle Collisions/100k miles	0.00	0.00	0.00	0.00
ParaCruz Performance	FY07	FY08	FY09	FY10 YTD
Ridership	85,367	87,713	93,279	46,996
Revenue Hours	38,401	39,333.0	44,631.1	21,557.8
Revenue Miles	428,758	572,750.0	636,901.0	366,052.0
Passengers Per Hour	2.22	2.23	2.09	2.18
Passengers Per Mile	0.20	0.15	0.15	0.13
Revenue Per Passenger	\$2.68	\$2.62	3,45*	4.23*
Farebox Recovery	7.23%	6.38%	8.88%	6.15%

Santa Cruz METRO
FY11 TDA<u>SIA</u> Claim |
Page 9

	Santa Cruz METRO (Operating Stats		
Operating Expenses	FY07	FY08	FY09	FY10 YTD
Local Fixed-Route Expenses	\$27,766,768	\$29,605,178	\$29,106,833	\$16,945,650
Highway 17	\$1,620,992	\$1,722,320	\$1,786,045	\$1,185,302
Paratransit	\$3,169,853	\$3,602,134	\$3,626,157	\$2,228,695
TOTAL Operating Expenses	\$32,557,613	\$34,929,632	\$34,519,035	\$20,359,647
System Information	FY07	FY08	FY09	FY10 YTD
Directional Route Miles	499	499	499	499
Number of Bus Stops	1,000	1,000	999	999
Number of Routes	40	40	40	40
Total Active Fleet	115	112	112	113
Maximum Bus in-svc. (WD)	82	82	87	87
Total METRO Employees	317	319	315	315
Revenue Hour Per Employee	698	702	711	408
Workers Comp/100 employees/mo.	0.73	N/A	N/A	N/A
Local Fixed-Route Performance	FY07	FY08	FY09	FY10 YTD
Ridership	5,360,699	5,522,943	5,708,338	2,954,601
Revenue Hours	200,130		202,148.72	115,928.22
Revenue Miles	2,728,654	2,733,823.8	2,740,218.24	1,577,968.40
Passengers Per Hour	26.79	27.33	28.24	25,49
Passengers Per Mile	1.96	2.02	2.08	1.87
Total Cost Per Passenger	\$5.48	\$5.67	\$5.41	\$6.14
Revenue Per Passenger	\$1.16		\$1.22	\$1.23
Farebox Recovery	22.49%	22.49%	23.97%	21.37%
Highway 17 Performance	FY07	FY08	FY09	FY10 YTD
Ridership	244,618		318,582	197,354
Revenue Hours	21,057			12,660.9
Revenue-Miles-	520,407			·
Passengers Per Hour	11.62		14.68	
Passengers Per Mile	0.47	0.51	0.56	
Total Cost Per Passenger	\$6.63	<u> </u>		
Revenue Per Passenger	\$3.35		\$3.25	\$3.11
Farebox Recovery	50.52%	<u> </u>	57.90%	51.71%
Fixed-Route Totals	FY07	FY08	FY09	FY10 YTD
Ridership	5,605,317		6,026,920	
Revenue Hours	221,188	~~~~~~~~~~~~~~~~~~~~~~~~~~~~~~~~~~~~~~		
Revenue Miles	3,249,061		3,309,303	1,917,627
Cost Per Revenue Hour	\$132.86			
Passengers Per Hour Passengers Per Mile	25,34			24.51
Revenue Per Passenger	1,73		1.82	1.64
Cost Per Passenger	\$1.38 \$5.24		<u> </u>	
Subsidy Per Passenger	\$3.86		\$5.13 \$3.67	
Passenger Accidents/100k miles	0.00		\$3.67 N/A	54.28 N/A
Vehicle Collisions/100k miles	0.00		***************************************	
ParaCruz Performance				
The state of the s	FY07	FY08	FY09	FY10 YTD
Ridership	85,367	1		
Revenue Hours	38,401	 	 	21,557.8
Revenue Miles	428,758	572,750.0	636,901.0	366,052.0
Passengers Per Hour	2,22	2.23	2.09	2.18
Passengers Per Mile	0,20	0.15	0.15	0.13
Revenue Per Passenger	\$2.68	\$2,62	3.45*	\$2.92
Farebox Recovery	7.23%	6.38%	8,88%	6.16%

^{*} Exceeds the \$3 00 trip fare due to contracted prepayments

Santa Cruz METRO FY 11 TDA/STA Claim Page 10

Description

FY11 TDA and STA funds requested in this claim will provide operating assistance to the Santa Cruz Metropolitan Transit District (Santa Cruz METRO). FY11 TDA and STA funds will support fixed route and paratransit operating and administrative costs. Santa Cruz METRO will operate the maximum level of public transit service possible within the limits of available operating revenue. With the temporary suspension of efficiency criteria which restricted the use of STA funds to capital improvements. Santa Cruz METRO will use the June 2010 allocation of STA funds in the FY11 operating budget.

Santa Cruz METRO currently operates 40 fixed routes and ADA Complementary Paratransit service throughout Santa Cruz County, a 450-square-mile region with an estimated 2009 population of 268,637 (State of California, Department of Finance, May 2009). Santa Cruz METRO serves 999 bus stops and four transit centers in the County: Pacific Station (Metro Center) in downtown Santa Cruz; Watsonville Transit Center; Capitola Mall; and the Scotts-ValleyCavallero-Transit Center. The Highway 17 Express route links Santa Cruz bus service to intercity bus, rail and air networks in San Jose. Service operates from approximately 4:15am until 2:00am weekdays with reduced service levels on weekends and holidays. A demand-response route provides extended latenight service to the University.

Santa Cruz METRO has a peak pullout of 8785 buses. All buses are accessible to persons with disabilities, including persons who use wheelchairs. Front-mounted bicycle racks on each bus can carry up to three bicycles. Santa Cruz METRO currently operates 65 CNG buses. The remaining 37 diesel buses in its active fleet will be retired or replaced with CNG buses at the end of their useful life.

Santa Cruz METRO provides ADA Complementary Paratransit service as mandated by the Americans with Disabilities Act of 1990. Santa Cruz METRO employees operate ParaCruz, its branded ADA paratransit service, to deliver a comparable level of service to persons unable to use the fixed-route system during the hours and days that fixed-route public transit operates. Santa Cruz METRO operates 38 paratransit vans and delivered 93,279 paratransit trips in FY09. Eligible passengers within ¾ mile of the fixed-route service can request next-day trips using ParaCruz.

Santa Cruz METRO FY11 TDA/STA Claim | Page 11

Documentation to Include with Your Claim:

ClaimForm.docF: GRANTS SSCCRTC TDA sta SCCRTC TDA ClaimForm.doe

	A letter of transmittal addressed to the SCCRTC Executive Director that attests to the accuracy of the claim and all its accompanying documentation. Resolution from the TDA Eligible Claimant indicating its role and responsibilities.	
	e 3 & 8 Bicycle/Pedestrian Claims Evidence of environmental review for capital projects	
Center	A copy of the operating and capital budgets for the coming fiscal year Description of capital projects, including time frame over which project will be funded and implemented Operating Plan for current and upcoming activities — can be within project description 4 Transit Claims	
	A certification from the California Highway Patrol (completed within the last 13 months) indicating that the operator is in compliance with Section 1808.1 of the Vehicle Code. Other Certifications	
Local	Agency Certification:	
and Ca	DA/S1A Claim has been prepared in accordance with the SCCRTC's Budget, SCCRTC's Rules and Regulations, Itrans TDA Guidebook (http://www.dot.ca.gov/hq/MassTrans/State-TDA.html). I certify that the information ed in this form is accurate and correct. I understand that if the required information has not been provided this form returned and the funding allocation may be delayed.	
Signatu	Title: General Manager Date: March 31 August 13, 2010	-
	NATS:SSCCRIC:TDA_statFY11.TDA_SIA_Claim:FY11.TDA_STArevised	

FY11 TDA $\underline{and\ STA}$ Claims

Santa Cruz Metropolitan Transit District

Authorizing Resolutions

BEFORE THE BOARD OF DIRECTORS OF THE SANTA CRUZ METROPOLITAN TRANSIT DISTRICT

Resolution No.	10-03-02
On the Motion of Director:	Leopold
Duly Seconded by Director:	
The Following Resolution is	

A RESOLUTION OF THE SANTA CRUZ METROPOLITAN TRANSIT DISTRICT AUTHORIZING A CLAIM TO THE SANTA CRUZ COUNTY REGIONAL TRANSPORTATION COMMISSION FOR TRANSPORTATION DEVELOPMENT ACT FUNDS

WHEREAS, the Mills-Alquist-Deddeh Act (SB325), also known as the Transportation Development Act (TDA) of 1971, was enacted by the California Legislature to provide funding for transit and public transportation which complies with regional transportation plans; and,

WHEREAS, the Transportation Development Act of 1971 establishes a revenue source to foster balanced public transportation in the counties to be funded by one-quarter cent of the state sales tax collected in the county; and,

WHEREAS, California Government Code Title 3, Article 11, Section 29532 designates the regional transportation planning agency for each county to allocate TDA funds to public transportation entities; and,

WHEREAS, in accordance with Article 1, Section 99210 of the Public Utilities Code the Santa Cruz Metropolitan Transit District is a transit operator; and

WHEREAS, in accordance with Article 1, Section 99214 of the Public Utilities Code the Santa Cruz County Regional Transportation Commission is the Transportation Planning Agency for Santa Cruz County; and

WHEREAS, in accordance with Article 4, Section 99260(a) of the Public Utilities Code, claims may be filed with the transportation planning agency by transit operators for the support of public transportation systems; and

WHEREAS, in accordance with Title 21, Chapter 3, Section 6659 of the California Code of Regulations, the Transportation Planning Agency issues instruction to the County Auditor for payment to claimants,

Resolution No Page 2	D	3-02		(.
Santa Cruz M to the Santa C	letropolitan Trai	nsit District is gional Transpo	authorized to sub	e General Manager of the mit a claim up to \$4,974,478 ion for Transportation
PASS	ED AND ADO	PTED this 26	th day of March 2	010, by the following vote:
AYES:	Directors -	Bustichi, Robinson,	Graves, Hagen Stone, Tavant	, Hinkle, Leopold, Pirie, zis
NOES:	Directors -	None		
ABSTAIN:	Directors -	None		
ABSENT:	Directors -	Martinez,	Rotkin	
			APPROVED_	Mu Mue ELLEN PIRIE Board Chair
ATTEST _	Jul-R. L LESLIER W		novemen.	

MARGARET GALLAGHER

General Manager

District Counsel

FY11 TDA Claim

Santa Cruz Metropolitan Transit District

FY11 & FY12 Preliminary Line Item Operating Final
Operating Budget

	SANIA CRU FY11 & I	FY11 & FY12 FINAL OPERATING BUDGET REVENUE SOURCES	PERATING E	SANTA CKUZ METNOT CENTRATING BUDGET FY11 & FY12 FINAL OPERATING BUDGET REVENUE SOURCES				CHANGE
	ACTUAL	╗┾	PROJECTED ACTUAL	% CHANGE BUDGET FY10 PROJ FY10	BUDGET FY11	% CHANGE PROJ FY10 BUDG FY11	BUDGET FY12	BUDG FY12
	FY09	FY10	25.1.1		7 477 507	-0.7 %	3,150,862	1,0%
REVENUE SOURCE	3 306.252	3,416,931	3,149,634	-7.0%	105,141,5	7,000	3,373,026	5,0%
Passenger Fares	5 20 000 1	3.602.013	3,212,406	-12.8%	3,212,405	200	257 D24	5.0%
Special Transil Fores	Sedinacit	202 254	233,945	-20,5%	245,642	5.0%	170,107	1 0%
	322,124	167,126	***************************************	-2.1%	1,205,009	15,0%	1,217,059	
Paraman Turca	1,034,204	1,070,046	1,047,034		435 517	1.0%	439,667	1,0%
Highway 17 Fares	436,551	431,200	431,200	%D'0		%00	5,500	0.0%
Highway 17 Paymonts	E 677	5,500	5,500	%0°D	006,4	1 0	715.000	%0.0
Commissions	ָר נָלְיּרָ	150 000	215,000	43.3%	215,000	0.078	1	0.0%
Advertising income	715,181	ACT 50	91.774	0.0%	91,774	%D'O	10110	
nollats of pacific Station	90,384	10.11	000	%0.0	34,399	%0"0	34,349	
	36,715	34,399	CCC, P.C.		,	%0'0	•	%D'0
<u> </u>	12,659	•	•	0.U.U	1	257.0%	57,750	0.0%
Rent Incoma - General	, 194 nOR	50,000	175,000	250.0%	ne,,,e	,	8.000	%0.0
Interest income	0001	F C R D	000'0	37,4%	000'8			
Other Non-Transp Rovenue	(5,244)		עם מטיר די	-13.6%	14,140,000	1.0%	14,422,600	
	14,923,142	16,201,999			4 974,470	-0.5%	4,974,470	0,U,0
Sales Tox (1/2 cen.)	5,696,249	5,551,220	5,001,649	•		%5.0-	3,696,155	5 0.0%
Transp Dov Act (TDA) Funds	3 405 203	3,715,442	3,715,442	2 Q.0%	9.		25.000	150.0%
FTA Sec 5307 - Op Assistance	1		1	2,0%	10,000		1	0.0%
Misc. Local Operaling	•	(000 02)	(70,000)	%0"0 (0)	1	-100,0%		
Brnov FTA Advance (#4 and #5 of 5)	(nnn'a <i>L</i>)			20.0	170,894	4 0.0%	460'D/L	
Topical Blims On Assi	161,615	•	=	"	, 25,000	0 906.8%	90,000	10
בו בי	087,73				3.5	5 0.7%	32,198,489	1.7%
AMBAG Funding	33,723,594	34,049,495	31,425,100	30 -4,8%				
SUBTOTAL REVENUE							٠	-100.0%
ONE-TIME REVENUES		•	205,000	\$	270,000	31.7% 100.0%		
ARRA Operaling	• •	•	, 1	20.0 20.0				
STIC	-		205,000	10	4,272,159	1904.0%	3,702,159	59 -13,3%
SUBTOTAL ONE-TIME REVENUES	•			%2C B*	25,227,254	13.6%	7, 35,900,648	48 -0.1%
SUBTOTAL REVENUE AND ONE-TIME REVENUES	33,723,594	4 34,049,495	35,630,76u					
TRANSFERS FROM RESERVES	1	2 250 589	1,004,151	Ÿ	1,071,106	0.0%	% 60,480 % 150,000	7
Carryover from Provious Year	, 44°CE)					¥		517 4.378
Xfr from ins Res-Legal Settlement Transfor (to)ffrom Capiloi Reserves		2,547,920	20 2,547,920	920 0.0%			760.795	-72.0%
Transfer (to)/from Operaling Reserves	205 441	44 E.085,014	114 3,021,376	,376 -37.2%	1,352,053	8		ļ
SUBTOTAL TRANSFERS FROM RESERVES	יליה) י			, 0.0	0.0%	. 0.0%		173
	•				The state of the s		1 1 1 1 1 1 1 1 1 1 1 1 1 1 1 1 1 1 1	

Service of

τ
п
==
π
Ť
-=
7
ŭ
×
- 5
Ç
•

	% CHANGE BUDG FY11 BUDG FY12	2.2% 4.7% 4.2% 4.0%	17.9% 17.9% 2.8% 3.2.8% 3.0% 1.03% 0.3% 0.3% 0.3% 0.3% 0.3% 0.3% 0.3%
	BUDGET FY12	8,109,216 1,613,802 6,788,439 371,536 16,882,992	257,784 2,724,646 5,519,258 487,603 138,813 44,646 190,643 231,911 63,063 720,000 401,576 78,788 83,7479 1,547,616 1,547,616 1,547,616 1,547,616 1,547,616 1,547,616
	% CHANGE PROJ FY10 BUDG FY11	7.5% -6.2% 2.1% 4.3% 3.8%	9.0% 6.9% -0.9% 0.6% 1.1% 4.6% 8.2% 15.5% 11.3% 2.5% 14.5% -16.5% 97.2% 65.6% 65.6%
	BUDGET FY11	7,932,855 1,541,590 6,514,844 357,082 16,346,370	250,264 2,319,866 5,366,764 474,123 134,969 43,362 185,102 225,405 63,224 700,000 391,008 69,581 813,227 1,521,383 124,017 1,521,383 4,532 69,732
	PROJECTED ACTUAL FY10	7,380,395 1,643,592 6,379,967 342,431 15,746,384	229,563 2,170,260 5,239,275 478,430 134,150 42,896 194,014 208,370 69,419 605,813 351,281 67,900 686,810 1,778,496 148,604 9,986 2,386 12,489,662
dua natantostino	PUBLISHEO 1 BUDGET FY10	8,139,509 1,340,792 6,760,686 310,543 16,551,531	257,801 2,388,462 6,334,591 556,752 144,513 51,039 3,7792 271,195 53,211 1,029,073 404,898 127,498 11,556,459 127,880 13,300 14,400 14,400 14,400 14,400
	ACTUAL FY09	7,571,893 1,498,661 6,161,033 273,100 15,504,688	219,517 2,215,059 5,107,701 473,738 133,738 174,294 214,215 51,904 740,341 315,564 63,980 683,804 1,792,333 141,865 6,740 7,012
		LABOR 501011 Bus Operator Pay 501013 Bus Operator OT 501021 Other Salanes 501023 Other OT	FRINGE BENEFITS 502011 Medicare/Soc. Sec. 502021 Retirement 502021 Medical Ins 502041 Dental Ins 502041 Dental Ins 502045 Vision Ins 502045 Vision Ins 502061 Life Ins/AD&D 502061 Life Ins/AD&D 502061 Life Ins/AD&D 502061 Life Disability Ins 502061 Long Term Disability Ins 502071 State Unemployment ins (SUI) 502071 State Unemployment ins (SUI) 502101 Holiday Pay 502101 Holiday Pay 502101 Annual Leave 50211 Annual Leave 50211 Other Paid Absence 502251 Phys. Exams 502253 Driver Lic Renewal 502253 Driver Lic Renewal

11/2010

Consolidated

SANTA CRUZ METROPOLITAN TRANSIT DISTRICT
FY11 & FY12 FINAL OPERATING BUDGET
Consolidated Expenses

SERVICES 503011 Accting/Audit Fees 80,015 503011 Accting/Audit Fees 1858	BUDGET FY18	ACTUAL FY10	BUDGET FY11	PROJ FY10 BUDG FY11	BUDGET FY12	BUDG FY11 BUDG FY12
,	15 103 250	117,069	95,250	-18.6%	95,250	%0.0
		152,323	259,350	70.3%	315,389	21.6%
		140,267	225,132	60.5%	250,559	11.3%
		90,000	103,400	14.9%	106,502	3.0%
		21,432	55,000	156.6%	55,000	0.0%
503033 Eager Celvices 12,530 Franciscoment Exams		12,221	7,300	40.3%	7,519	3.0%
		283,824	,	~100.0%	•	0.0%
503161 Chelodial Services 68,499	99 66,100	61,569	50,000	-18,8%	20,000	0.0%
		28,354	33,600	18.5%	34,100	1.5%
	,	341,364	374,332	8.7%	360,664	-3.7%
		10,937	29,100	166.1%	29,793	2.4%
ļ.		•	٠	0.0%	,	%0.0
SUBSEC Legal Aus	4 000		4.000	100.0%	4,000	%0.0
202222 Glaping Celvices		75.000	100,000	33.3%	100,000	0.0%
Repair = Diug & Ittipi	50 412 872	467.840	576,490	23.2%	581,621	%6.0
Nepall - Equipment		320.412	410.000	28.0%	410,000	0.0%
		26.040	25,000	4.0%	25,000	0.0%
503354 Kepair - Non Rev Venicie Enaasa Har Mat Dispusai		53,726	49,500	7.9%	49,500	0.0%
Totais 1,9	2,3	2,202,383	2,397,454	8.9%	2,474,897	3,2%
MOBILE MATERIALS & SUPPLIES	57 207.400	139.052	151,100	8.7%	151,100	%0`0
-	65	1,682,279	2,095,000	24.5%	2,135,000	1.9%
504021 Tires & Tubes 180,368		194,804	243,000	24.7%	247,000	1.6%
5000 Sundies Sundies 8.580		431	5	-100.0%	•	0,0%
46	w	636,045	625,000	-1.7%	635,000	1,6%
s 2.	59 4,492,700	2,652,610	3,114,100	17.4%	3,168,100	1.7%

hateligated

SANTA CRUZ METROPOLITAN TRANSIT DISTRICT FY11 & FY12 FINAL OPERATING BUDGET

% CHANGE BUDG FY11 BUDG FY12	0.0% 2.5% 0.0% -18.9% -1.5% 2.3% 0.0% 0.0% 0.0% 0.0%	0.0% 0.0% 0.5% 0.2%	0.0% 0.0% 0.0% 0.0% 0.0%
BUDGET E FY12	2,500 23,984 - 83,156 5,903 72,229 116,300 33,100 45,000 45,000 45,000 33,000 333,873	225,000 150,000 170,000 545,000	115,000 525,300 750 150,000
% CHANGE PROJ FY10 BUDG FY11	58.7% 99.2% 0.0% 67.7% 788.9% 41.1% -6.2% 6.3% 368.3% 2186.4% 102.0% 51.6%	21.6% 11.0% 7.5% 14.0%	42.3% 14.9% -29.7% 315.% 0.0%
BUDGET F	2,500 23,400 102,487 6,000 70,617 16,300 33,100 45,000 8,700 3,000 3,000	225,000 150,000 169,000 544,000	115,000 525,300 750 150,000
PROJECTED ACTUAL FY10	1,575 12,368 61,112 67,112 67,972 11,552 35,282 35,282 37,646 9,609 2,252 1,485	185,000 135,132 157,167 477,299	80,790 457,208 1,067 36,110
PUBLISHED P BUDGET FY40	3,600 26,266 101,137 9,900 88,240 33,500 59,200 59,200 57,300 53,550 10,500 2,700	229,212 128,171 147,578 504,961	121,898 525,300 800 150,000
ا.	1,981 9,129 - 76,063 4,783 57,066 12,084 30,517 45,034 46,034 46,034 1,364 1,364	183,850 131,072 116,428 431,350	71,469 481,462 711 162,577 (30,744) s
	Totais	Totals	Totals
	ACCOUNT OTHER MATERIALS & SUPPLIES 504205 Freight Out 504214 Promotional Items 504217 Photo Supplies 504317 Office Supplies 504317 Cheaning Supplies 504317 Cheaning Supplies 504409 Repair/Maint Supplies 504421 Non-Inventory Parts 504511 Small Tools 504515 Employee Tool Replacement	UTILITIES 505011 Gas & Electno 505021 Water & Garbage 505031 Telecommunications	CASUALTY & LIABILITY 506011 insurance - Property 506015 insurance - PL/PD 506021 insurance - Other 506123 Settlement Costs 506127 Repairs - District Prop

7/1/2010

SANTA CRUZ METROPOLITAN TRANSIT DISTRICT	FY11 & FY12 FINAL OPERATING BUDGE!
--	------------------------------------

ACCOUNT		ACTUAL FY09	PUBLISHED BUDGET FY10	PROJECTED ACTUAL FY10	BUDGET FY11	% CHANGE PROJ FY10 BUDG FY11	BUDGET FY12	% CHANGE BUDG FY11 BUDG FY12
TAXES 507051 Fuel Tax 507051 Licenses & Permits		10,183 12,652 21,012	14,510 15,800 27,000	12,350 22,712 24,026	14,000 23,000 30,000	13.4% 1.3% 24.9%	14,000 23,300 30,000	0.0% 1.3% 0.0%
	Totals -	43,847	57,310	59,087	67,000	13.4%	67,300	0.4%
PURCHASED TRANS, 503406 Contract/Paratransit		176,002	250,000	320,210	250,000	-21.9%	250,000	0.0%
	Totals	176,002	250,000	320,210	250,000	-21.9%	250,000	0.0%
MISC EXPENSE		62 021	66.820	62,141	66,025	6.3%	68,747	4.1%
509065 Advertising - Rev Prod			1	•	, F	%0.0	1	0.0%
509101 Employee Incentive Program		8.094	34,600	8,821	34,600	292.3%	35,533	2.7%
509121 Employee Training		22,935	63,065	18,562	55,575	199.1%	55,967	0.7%
509123 Travel		36,260	86,780	33,887	90,780	167.9%	93,443	2.9%
509125 Local Meeting Expense		4,474	4,950	2,664	4,950	85.8%	5,099	3.0%
509127 Board Director Fees		10,350	13,200	7,575	13,200	74.3%	13,596	3.0%
500150 Contributions		22	650	2,970	650	-78.1%	650	%0.0
509198 Cash Over/Short		492	200	159	200	214.5%	200	0.0%
	Totals T	144,648	270,565	136,798	266,280	94.7%	273,535	2.7%
LEASES & RENTALS		0 0 0	2000	577 773	340 000	-34 4%	346 300	.3.5%
512011 Facility Lease 512061 Enuoment Rental		15.976	29,860	13,133	22,700	72.9%	22,927	1.0%
	Totals	744,326	552,217	560,406	381,700	-31.9%	369,227	-3.3%
		100	1000	200 000	78 446 670	L.	30 354 935	4.3%
PERSONNEL TOTAL		2/,9/4,/Ub	31,172,313	20,230,040	53, 10,023	3	2	
NON-PERSONNEL TOTAL		6,544,328	9,762,994	7,215,489	8,162,688	13.1%	8,272,982	1.4%
TOTAL OPERATING EXPENSES		34,519,035	40,935,309	35,451,535	37,279,317	5.2%	38,627,918	3,6%

Consolidated

FY11 TDA Claim

Santa Cruz Metropolitan Transit District

FY11 Final Preliminary Capital Budget

SANTA CRUZ METROPOLITAN TRANSIT DISTRICT FY11 FINAL CAPITAL BUDGET

TOTAL	2,000,000 2,362,000 2,075,000 1,750,000 1,165,000 140,505 185,000 195,000 195,000 195,000 195,000 195,000 181,500 5,000 84,000 84,000
	. I
LOCAL FUNDS	
STATE TRANSIT ASSIST. (STA)	95,000
S TH ASSI	9 9 9 9 9 9 9 9 9 9 9 9 9 9 9 9 9 9 9
STATE FUNDS	891,938 267,464 617,333 - 440,505 185,000 195,000

FEDERAL FUNDS	\$ 1,108,062 \$ 1,999,536 \$ 1,457,667 \$ 1,750,000 \$ 1,165,000
PHO.JECT/ACTIVITY	Grant-Funded Projects MetroBase Maintenance Facility (5309) / (PTMISEA) Purchase Smartcard Farebox System (ARRA) (5311) Purchase of 425 Front Street (FTA) / (TCRP) Purchase 27 ParaCruz Vehicles (ARRA) Transit Mgmt. info. Technology (ARRA) Comprehensive Security & Surveillance Sys (OHS-1B) Facilities Video Surveillance Project (OHS-1B) Fleet - Land Mobile Radio Project (OHS-1B) Subtotal Replace Fleet & Facilities Maintenance Software HR Software Upgrade (NTE \$165K + 10%) Trapeze Pass Customer Certification Software Automated Purchasing System Software Subtotal

FY11 FINAL Capital Budget ATT D 0625101

6/29/2010

SANTA CRUZ METROPOLITAN TRANSIT DISTRICT FY11 FINAL CAPITAL BUDGET

FY11 FINAL Capital Budget ATT D 0625101

6/29/2010

SANTA CRUZ METROPOLITAN IHANSII VISIIIIOI FY11 FINAL CAPITAL BUDGET

STATE TRANSIT LOCAL ASSIST. (STA) FUNDS TOTAL	\$ 7,480,265 \$ 2,500,000 \$ 891,938 \$ 267,464 \$ 267,464 \$ 617,333 614,500	\$ - \$ 5 614,500 \$ - \$ 13,192,005
STATE TRANSIT FUNDS ASSIST. (ST	2,500,000 891,938 820,505 267,464 -	\$ 5,097,240 \$
FEDERAL FUNDS	\$ 7,480,265 \$ \$ \$ \$ \$ \$	\$ 7,480,265
PROJECT/ACTIVITY	CAPITAL PROGRAM FUNDING Federal Grants State Funds - Detail Measure A - (VTA) PTMISEA (1B) State Security Bond Funds (1B) CalTrans Section 5311 Statewide Transportation Improvement Program (STIP) Traffic Congestion Relief Program - (TCRP) State Transit Assistance (STA) (Carryover)-Prior Years	Local Funds - Detail Local Reserves (Lawsuit & Sakata Proceeds)

FY11 FINAL Capital Budget ATT D 0625101

6/29/2010

SANTA CRUZ METROPOLITAN TRANSIT DISTRICT

DATE: August 13, 2010

TO: Board of Directors

FROM: Angela Aitken, Finance Manager & Acting Assistant General Manager

SUBJECT: AUTHORIZATION FOR DISPOSAL OF EIGHT (8) - SXL 48 BUILD ALL

PARTS WASHERS, ONE (1) -HBS-916 JET METAL CUTTING BAND SAW, ONE (1) - 350 "SOLAR" BATTERY CHARGER, ONE (1) - CT800

SNAP-ON BATTERY LOAD TESTER, ONE (1) – 500 "SOLAR" BATTERY CHARGER, ONE (1) - J23920 KENT MOORE ENGINE STAND, TWO (2) - SIOUX VALVE GRINDING MACHINES, ONE (1) - STAR SHOP VACUUM, ONE (1) - TRANSMISSION STAND, ONE (1) SET ARI HETRA LIFTS, ONE (1) - HAND OPERATED WASTE FLUID PUMP, ONE (1) - 1986 CHEVROLET CELEBRITY, ONE (1) TENNANT

FLOOR SCRUBBER, ONE (1) 1984 CARGO TRAILER, ONE (1) 1986

CARGO TRAILER

I. RECOMMENDED ACTION

That the Board of Directors declare as excess eight (8) - SXL 48 Build All parts washers, one (1) -HBS-916 jet metal cutting band saw, one (1) - 350 "Solar" battery charger, one (1) - CT800 Snap-On battery load tester, one (1) - 500"Solar" battery charger, one (1) - j23920 Kent Moore engine stand, two (2) - Sioux valve grinding machines, one (1) - Star shop vacuum, one (1) - transmission stand, one (1) set ARI Hetra lifts, one (1) - hand operated waste fluid pump, one (1) - 1986 Chevrolet Celebrity, one (1) Tennant floor scrubber, one (1) 1984 cargo trailer, one (1) 1986 cargo trailer and direct staff to use appropriate action for disposal.

II. SUMMARY OF ISSUES

- In accordance with Santa Cruz METRO's policy on disposal of fixed assets and inventoriable items, at least once per year the Finance Manager shall recommend to the Board of Directors a list of items to be declared excess with appropriate action for disposal.
- Eight (8) SXL 48 Build All Parts Washers, one (1) -HBS-916 Jet Metal Cutting Band Saw, one (1) 350 "Solar" Battery Charger, one (1)- CT800 Snap-On Battery Load Tester, one (1) 500 "Solar" Battery Charger, one (1)- J23920 Kent Moore Engine Stand, two (2) Sioux Valve Grinding Machines, one- (1) Star Shop Vacuum, one (1) Transmission Stand, one (1) set ARI Hetra Lifts, one (1) Hand Operated Waste Fluid Pump, one (1) 1986 Chevrolet Celebrity, one (1) Tennant Floor Scrubber, one (1) 1984 Cargo Trailer, one (1) 1986 Cargo Trailer that are no longer required by Santa Cruz METRO.

• Staff is recommending that the Board of Directors declare the above items as excess and direct staff to use appropriate action for disposal.

III. DISCUSSION

In accordance with Santa Cruz METRO's policy on disposal of fixed assets and inventoriable items, at least once per year the Finance Manager shall recommend to the Board of Directors a list of items to be declared excess with appropriate action for disposal.

Eight (8) - SXL 48 Build All Parts Washers, one (1) -HBS-916 Jet Metal Cutting Band Saw, one (1) - 350 "Solar" Battery Charger, one (1) - CT800 Snap-On Battery Load Tester, one (1) - 500 "Solar" Battery Charger, one (1) - J23920 Kent Moore Engine Stand, two (2) - Sioux Valve Grinding Machines, one- (1) Star Shop Vacuum, one (1) - Transmission Stand, one (1) set - ARI Hetra Lifts, one (1) - Hand Operated Waste Fluid Pump, one (1) 1986 Chevrolet Celebrity, one (1) Tennant Floor Scrubber, one (1) 1984 Cargo Trailer, one (1) 1986 Cargo Trailer that are no longer required by Santa Cruz METRO.

Staff is recommending that the Board of Directors declare the items on Attachment A as excess and direct staff to use appropriate action for disposal.

The current market value of these items range from \$25 to \$500.

IV. FINANCIAL CONSIDERATIONS

None of these items have any remaining book value. Any revenue generated from the sale of these items will be recorded as income in the current operating budget.

V. ATTACHMENTS

Attachment A: List of Assets designated for disposal as of June 30, 2010.

Prepared By: Robert Cotter, Maintenance Manager

Date Prepared: July 9, 2010

Santa Cruz METRO

EXCESS ASSETS LIST

As of 06/30/10

ASSET TAG NO.	<u>DESCRIPTION</u>	CONDITION	Mari	cet Value	
1357	SXL 48 BUILD ALL PARTS WASHER	FAIR	\$	50.00	
1522	SXL 48 BUILD ALL PARTS WASHER	FAIR	\$	50.00	
1494	SXL 48 BUILD ALL PARTS WASHER	FAIR	\$	50.00	
1495	SXL 48 BUILD ALL PARTS WASHER FAIR \$ 50				
818	SXL 48 BUILD ALL PARTS WASHER FAIR \$ 50.0				
816	SXL 48 BUILD ALL PARTS WASHER FAIR \$ 50.0				
817	SXL 48 BUILD ALL PARTS WASHER FAIR \$ 50.				
1523	SXL 48 BUILD ALL PARTS WASHER FAIR \$ 50.0				
1190	HBS-916 JET METAL CUTTING BAND SAW FAIR \$ 200				
1352	350 "SOLAR" BATTERY CHARGER POOR \$ 2		25.00		
1360	CT800 SNAP-ON BATTERY LOAD TESTER POOR \$		50.00		
3197	500 "SOLAR" BATTERY CHARGER POOR \$		25.00		
2672	J23920-A KENT MOORE ENGINE STAND GOOD \$ 200.				
1213	SIOUX VALVE GRINDING MACHINE FAIR \$ 200.0				
1818	SIOUX VALVE GRINDING MACHINE FAIR \$ 200.0				
1154	STAR SHOP VACUUM POOR \$ 25				
1168	TRANSMISSION STAND	GOOD	\$	150.00	
	ARI HETRA LIFTS (ONE SET OF FOUR)	GOOD	\$	400.00	
4932	HAND OPERATED WASTE FLUID PUMP	GOOD	\$	25.00	
8027	1986 CHEVROLET CELEBRITY POOR \$ 500.00				
704	TENNANT FLOOR SCRUBBER POOR \$ 100.00				
900	1984 CARGO TRAILER FAIR \$ 100.00				
901	1986 CARGO TRAILER FAIR \$ 100.0				

SANTA CRUZ METROPOLITAN TRANSIT DISTRICT

DATE: August 13, 2010

TO: Board of Directors

FROM: Angela Aitken, Finance Manager, and Acting Assistant General Manager

SUBJECT: RATIFY PAYMENT MADE FOR ANNUAL RENEWAL OF PROPERTY

INSURANCE COVERAGE FOR FY11

I. RECOMMENDED ACTION

That the Board of Directors ratify payment made for the annual renewal of property insurance coverage with QBE Insurance Corporation.

II. SUMMARY OF ISSUES

- Santa Cruz METRO carries property insurance on all its owned facilities and on leased facilities in accordance with lease agreements, as well as on building contents.
- The property insurance annual renewal for FY11 is \$33,065.
- Policy coverage begins on July 1, 2010 and ends on June 30, 2011, with the annual premium payment due within 30 days of renewal, or by July 30, 2010. It is in Santa Cruz METRO's best interest that the policy not be cancelled due to non-payment; therefore action was taken in response to the cancellation of the July 23, 2010 Board of Director's meeting, due to lack of quorum, and the payment was mailed on July 26, 2010.
- Santa Cruz METRO staff is recommending ratification of its action of paying the property insurance premium in the amount of \$33,065.

III. DISCUSSION

Barney & Barney (formerly Saylor & Hill), Santa Cruz METRO's property insurance broker, has arranged for renewal of property insurance coverage with QBE Insurance Corporation. This is all risk coverage, excluding earthquake and flood, and includes buildings and contents, employee tools, telephone system, and other equipment, with a \$5,000 deductible.

The QBE Insurance Corporation is rated A, IX by A. M. Best.

Santa Cruz METRO carries flood insurance on two locations, 1200 River Street, and 1200 B River Street under two separate policies.

The renewal quote decreased by 22% from last year's premium, due to the deletion of the 370 Encinal Street location.

Board of Directors August 13, 2010 Page 2

IV. FINANCIAL CONSIDERATIONS

The insurance cost of \$33,065 is included in the FY11 final budget.

V. ATTACHMENTS

None.

Prepared by: Debbie Kinslow, Assistant Finance Manager

Date Prepared: July 12, 2010 Date Amended: July 27, 2010

SANTA CRUZ METROPOLITAN TRANSIT DISTRICT

DATE: August 13, 2010

TO: Board of Directors

FROM: Leslie White, General Manager

SUBJECT: CONSIDERATION OF DESIGNATING METRO'S HUMAN RESOURCES

MANAGER AS METRO'S OFFICIAL REPRESENTATIVE TO THE CALIFORNIA STATE ASSOCIATION OF COUNTIES (CSAC) EXCESS

INSURANCE AUTHORITY (EIA), THE AUTHORITY.

I. RECOMMENDED ACTION

Adopt the attached resolution which designates the Human Resources Manager as METRO's Official Designated Representative to CSAC EIA, the Authority.

II. SUMMARY OF ISSUES

- In 2007, METRO became a participating member of CSAC EIA (Authority) in order to obtain excess workers' compensation insurance at reasonable rates.
- The Authority is now requiring METRO to adopt a resolution identifying an Official Designated Representative to act on METRO's behalf in order to carry out the purposes and functions of the Authority.
- Currently, Robyn D. Slater, the Human Resources Manager is listed as the Primary Contact on the CSAC EIA web site.
- The Attached Resolution would designate the incumbent in the Human Resources Manager position to be METRO's official representative to the Authority.

III. DISCUSSION

In 2007, METRO became a member of the newly created CSAC Excess Insurance Authority enabling it to access excess workers' compensation insurance benefits. Santa Cruz METRO was already a participating member of CSAC for various other insurance functions.

The Authority recently informed METRO that an Official Designated Representative must be appointed by METRO's Board of Directors in order to ensure that an individual is authorized to fully act on behalf of METRO in matters relating to the Authority. This designation can be facilitated through passage of the attached resolution.

Robyn D. Slater, Human Resources Manager, is responsible for the Workers' Compensation program for Santa Cruz METRO and is the primary contact person for the Authority at this time. Through this contact designation, the Human Resources Manager has received all

communication regarding matters related to the Authority such as notifications, requests for information, renewal premium quotes and invoices. However, the Authority does not have any designation record regarding whether the Human Resources Manager has the authority by the METRO governing Board to act upon official matters such as executing Memorandums of Understanding and entering into service agreements. The Authority desires to ensure that the individuals executing such documents and agreements are authorized to do so. Therefore, they are requiring the governing board of each member to designate a representative who is authorized to do so.

In reviewing the Resolution itself, it should be noted that any action or agreement which would bind METRO would require Board of Director approval before execution of the documents, therefore, this designation will only authorize the Human Resources Manager to take those actions which do not require approval of the METRO Board of Directors.

IV. FINANCIAL CONSIDERATIONS

None

V. ATTACHMENTS

Attachment A: Resolution

BEFORE THE BOARD OF DIRECTORS OF THE SANTA CRUZ METROPOLITAN TRANSIT DISTRICT

Resolution No.	
On the Motion of Director	
Duly seconded by Director	
The following Resolution is Adopted:	_

A RESOLUTION DELEGATING AUTHORITY TO THE HUMAN RESOURCES MANAGER TO ACT ON BEHALF OF SANTA CRUZ METRO

WHEREAS, the CSAC Excess Insurance Authority (Authority) has determined that it is necessary for each member of the Authority to delegate to a person or position authority to act on the member's behalf in matters relating to the member and the Authority; and

WHEREAS, except as to those actions that must be approved by the Santa Cruz Metropolitan Transit District, such delegation of authority is necessary in order to carry out the purposes and functions of the Authority with its members; and

WHEREAS, in order to ensure a person or position is delegated with authority to act on the member's behalf in matters relating to the member and the Authority, action by the member's governing body is necessary; and

NOW THEREFORE, BE IT RESOLVED by the Santa Cruz Metropolitan Transit District as follows:

Except as to actions that must be approved by the Santa Cruz Metropolitan Transit District, the Human Resources Manager is hereby appointed to act in all matters relating to the member and the Authority.

PASSED AND ADOPTED at a regular meeting of the Santa Cruz Metropolitan Transit District, Santa Cruz, California, this 13th day of August, 2010, by the following vote:

AYES:	Directors -	
NOES:	Directors –	
ABSTAIN:	Directors –	
ABSENT:	Directors -	
		APPROVEDELLEN PIRIE Chairperson
ATTESTLESLIE R. WHITE General Manager		
APPROVED AS TO FORM:		
MARGARE District Cou	ET GALLAGHER	

NOTICE OF ACTION TAKEN IN CLOSED SESSION MEMORANDUM

DATE: August 13, 2010

TO: Board of Directors

FROM: Margaret Gallagher, District Counsel

SUBJECT: Notification of Action Taken In Closed Session Regarding the Personal Injury

and Property Damage Settlements with Phyllis Dias and State Farm Insurance

(Subrogating for Phyllis Dias); Claim #'s 10-0008 and 10-0009

Settlements of <u>Phyllis Dias and State Farm Insurance (Subrogating for Phyllis Dias);</u> Claim # 10-0009

On May 28, 2010, in closed session the Board of Directors authorized two settlements for the incident that occurred on February 22, 2010 in Watsonville, California, in which a METRO bus collided with Ms. Dias' garage, causing damage to her vehicle which was inside the garage. The Board of Directors authorized a settlement in the amount of Three Thousand Nine Hundred Fourteen and 24/100 Dollars (\$3,914.24) to State Farm Insurance for the property damage incurred to Dias' vehicle and a settlement in the amount of Four Hundred Thirty Seven and 58/100 Dollars (\$437.58) to Phyllis Dias for the rental reimbursement related to this incident. The following directors authorized the settlement: Hagen, Hinkle, Leopold, Robinson, Stone and Tavantzis. There were no Directors that opposed the settlement. Directors Bustichi, Pirie, Graves, Rivas and Rotkin were absent.

Settlement of Phyllis Dias; Claim # 10-0008

On June 11, 2010, in closed session the Board of Directors authorized a settlement in the amount of Five Thousand and 00/100 Dollars (\$5,000.00), to fully settle all claims related to Ms. Dias' medical condition and pain and suffering resulting from the accident which occurred on February 22, 2010 in Watsonville, California, in which a METRO bus collided with Ms. Dias' garage. The following directors authorized the settlement: Bustichi, Graves, Hagen, Hinkle, Leopold, Pirie, Robinson, and Tavantzis. There were no Directors that opposed the settlement. Directors Rivas, Rotkin and Stone were absent.

Pursuant to this direction, three fully executed releases were received from the claimants and two District warrants were issued; one in the sum of \$5,437.58 payable to Phyllis Dias and the other in the sum of \$3,914.24 made payable to State Farm Insurance.

NOTICE OF ACTION TAKEN IN CLOSED SESSION MEMORANDUM

DATE: July 23, 2010

TO: Board of Directors

FROM: Margaret Gallagher, District Counsel

SUBJECT: Notification Of Action Taken In Closed Session Regarding Property Damage

Settlement with the Santa Cruz City School District (Claim Administrated by

Keenan & Associates); Claim #10-0010

Settlement of Santa Cruz City School District; Claim #10-0010

On June 25, 2010, in closed session the Board of Directors authorized a settlement in the amount of Seventeen Thousand Two Hundred Eighty One and 75/100 Dollars (\$17,281.75), for the accident that occurred on March 5, 2010 in Santa Cruz, California involving a Santa Cruz City School District vehicle. The following directors authorized the settlement: Bustichi, Graves, Hagen, Hinkle, Leopold, Pirie, Robinson, and Stone, There were no Directors that opposed the settlement. Directors Rivas, Rotkin and Tavantzis, were absent.

Pursuant to this direction, a fully executed release was received from the claimant and a District warrant was issued in the sum of \$17,281.75.

STAFF REPORT

DATE: August 13, 2010

TO: Board of Directors

FROM: Margaret Gallagher, District Counsel

SUBJECT: CONSIDERATION OF REVIEW OF METRO'S CONFLICT OF

INTEREST CODE TO DETERMINE IF ANY PROPOSED

AMENDMENTS ARE NECESSARY

I. RECOMMENDED ACTION

Review METRO's Conflict of Interest Code to Determine Whether any Amendment is Necessary Pursuant to the 2010 Local Biennial Notice.

II. SUMMARY OF ISSUES

- Every agency, including all local government agencies and special districts are required by Government Code §87300 to adopt and promulgate a Conflict of Interest Code.
- The Political Reform Act requires every local government agency to review its Conflict of Interest Code biennially.
- The Code must be reviewed every two years and amended when circumstances change, such as when new positions are created or duties of existing positions change.
- The County of Santa Cruz requires each agency to submit a notice indicating whether or not an amendment is necessary. This year, this notice is required to be provided to the County Board of Supervisors no later than October 1, 2010.

III. DISCUSSION

The Political Reform Act (the PRA) controls conflicts of interests of public officials through disclosure of financial interests and prohibitions on participation in the making of decisions in which the official knows or has reasons to know he or she has a financial interest. The PRA's standards are found in California Government Code Sections 81000 et seq. The Fair Political Practices Commission (FPPC) has also adopted regulations implementing the PRA, see Title 2 of the California Code of Regulations Section 18109 et. seq., and issues formal opinions and advice letters on the application of the PRA to particular situations. The FPPC maintains a website at www.fppc.ca.gov which contains the PRA regulations, opinions and advice letter summaries.

In accordance with the PRA, all government agencies must adopt and promulgate a Conflict of Interest Code. This code must be reviewed every two years and amended when circumstances change, such as when new positions are created or duties of existing positions change. The code must be consistent with the minimum requirements of the PRA. Such Conflict of Interest Code has the force of law and violation of the Conflict of Interest has the force of law and any

Board of Directors Board Meeting of August 13, 2010 Page 2

violation of the Conflict of Interest Code by a designated employee shall be deemed a violation of Government Code §87300, et seq.

The Political Reform Act requires every local government agency to review its conflict of-interest code biennially. Not later than October 1 of each even-numbered year, each agency must submit to the County Board of Supervisors a notice indicating whether or not an amendment is necessary.

The letter dated June 28, 2010 attached hereto as Attachment A was received by METRO on July 2, 2010. Also attached as Attachment B, is the 2010 Local Agency Biennial Notice for METRO to complete and return to the County by October 1, 2010. Attachments C and D are informational handouts provided by the California Fair Political Practices Commission: Attachment C: "How to Amend a Conflict-of-Interest Code" and Attachment D: "How to Review a Conflict-of-Interest Code."

If the Board determines that changes are necessary to METRO's Conflict of Interest Code, a Public Hearing will be held to discuss the proposed changes to METRO's Conflict of Interest Code and a 45-day comment period will ensue. METRO's Conflict of Interest Code is attached as Attachment E, for the Board's review and determination if changes are necessary.

IV. FINANCIAL CONSIDERATIONS

None

V. ATTACHMENTS

Attachment A: Letter dated June 28, 2010 from the County of Santa Cruz

Attachment B: 2010 Local Agency Biennial Notice

Attachment C: FPPC Handout- How to Amend a Conflict-of-Interest Code

Attachment D: FPPC Handout- How to Review a Conflict-of-Interest Code

Attachment E: METRO's Conflict of Interest Code




County of Santa Cruz

COUNTY CLERK / ELECTIONS

701 OCEAN STREET, ROOM 210, SANTA CRUZ, CA 95060-4076
831-454-2060 TOLL-FREE: 866-282-5900 FAX: 831 454-2445 TDD: 831-454-2123
E-MAIL: gail.pellerin@co.santa-cruz.ca.us
Web Sites: www.sccoclerk.com & www.votescounl.com

June 28, 2010

Cindi Thomas Santa Cruz Metropolitan Transit District 370 Encincal St., Suite 100 Santa Cruz, CA 95060



The Political Reform Act requires every local government agency to review its conflict of-interest code biennially. No later than October 1 of each even-numbered year, each agency must submit to the County Board of Supervisors a notice indicating whether or not an amendment is necessary. The enclosed, "2010 Local Biennial Notice," form must be returned to the County Clerk no later than October 1, 2010. Please submit a copy of your current code.

Please review the enclosed fact sheets. If amendments to an agency's conflict-of-interest code are necessary, the amended code must be forwarded to the Board for approval within **90 days** of filing the biennial notice. For example, if your agency files its notice on October 1, 2010, indicating that an amendment is necessary, the amendment is due to the Board of Supervisors by December 30, 2010. An agency's amended code is <u>not effective</u> until it has been approved by the Board of Supervisors. The procedure to follow is to send the amended code to the County Clerk's office and our office will put it on the Board's agenda. If you have **ANY** questions please call Crystal Bertheau at 454-2408

The Fair Political Practices Commission offers free seminars on how to amend a conflict-of-interest code. To register for a seminar, call the FPPC at (866) ASK-FPPC, and press 4. Information is also available on the FPPC's website at www.fppc.ca.gov.

Send the Biennial Notice and copy of your current code to:

Crystal Bertheau Santa Cruz County Clerk/ Elections Department 701 Ocean St., Room 210 Santa Cruz, CA 95060

2010 Local Agency Biennial Notice

Name of Agency:					
Mailing Address:					
Contact Person:	Office Phone No:				
E-mail					
Accurate disclosure is essential to monitor wh to help ensure public trust in government. This code and has determined that (Check one box).	ether officials have conflicts of interest and sagency has reviewed its conflict-of-interest				
An amendment is required. The following a (Mark all that apply)	amendments are necessary:				
O Include new positions (including consultan	ts) that must be designated.				
O Delete positions that manage public invest	tments from the list of designated positions				
O Revise disclosure categories.					
O Revise the titles of existing positions.					
O Delete titles of positions that have been abolished.					
O Other (describe)					
☐ No amendment is required.					
Verification	all the state of the making of				
The agency's code accurately designates all positions governmental decisions, the disclosure categories as disclosure of all investments, business positions, inteforeseeably be affected materially by the decisions mode includes all other provisions required by Governments.	signed to those positions accurately require the rests in real property, and sources of income that may ade by those holding the designated positions, and the				
Signature of Chief Executive Officer	Date				

Complete this notice regardless of how recently your code was approved or amended. Please return this notice no later than October 1, 2010, to:

Crystal Bertheau, 701 Ocean Street, Room 210, Santa Cruz, CA 95060

PLEASE DO NOT RETURN THIS FORM TO THE FPPC.

California Fair Political Practices Commission

www fppc ca gov/866-ASK-FPPC 6/2010

How to Amend a Conflict-of-Interest Code

The following are the FPPC's guidelines of the steps necessary to amend a conflict-of-interest code. Additional information may be required depending on the specific amendment. The FPPC's website, www.fppc.ca.gov, has available all of the necessary forms and documents to prepare an amendment. When the code reviewing body is a City Council or Board of Supervisors, contact the local code reviewing body concerning their code amendment procedures.

Non-Substantive Amendments

- 1 Provide a letter or memorandum describing the positions that have been deleted or renamed.
- 2. Include a copy of the entire code showing the changes in strikeout/underscore format.
- 3. Include a declaration by the chief executive officer

Substantive Amendments

- 1. Prepare the proposed amendment using strikeout/underscore format.
- Prepare a Notice of Intention and conduct a public comment period. Multi-county agencies
 must have a 45-day comment period. Other local agencies must follow the city's or county's
 requirements. Provide a copy of the notice to:
 - a. Members of the public and to each employee affected by the proposed amendment
 - b. Multi-county agencies should also forward the notice to the FPPC
- 3. Submit to the code reviewing body the proposed code amendment in strikeout/underscore format. Multi-county agencies must provide the following:
 - a. A declaration by the Chief Executive Officer
 - b. A summary of any hearing, including the names and addresses of any participants
 - c Copies of all written comments
 - d. Written justification for all changes
 - e. The most current organizational chart of the agency
 - Job descriptions of all positions being added or whose disclosure category is being changed
 - g. Minutes of the last two agency board meetings, if applicable

Example strikeout/underscore format

1 Maintenance Superintendent 2 2. Maintenance Supervisor. 2 2. Asst. Maintenance Superintendent 2 3. Senior Equipment Technician 3 3. Equipment Services Technician 3 • The Public Works Office became the Maintenance Division • The Asst. Maintenance Superintendent was reclassified to Maintenance Supervisor. • The Equipment Services Technician position has been deleted

California Fair Political Practices Commission

Page 1 of 1

www fppc ca gov/866-ASK-FPPC 6/2010

How to Review a Conflict-of-Interest Code¹

Who is a Designated Employee?



Designate these Positions:

High level positions that have authority to vote on a matter, appoint a person, obligate or commit his or her agency to a course of action, or enter into any contractual agreement on behalf of his or her agency

Mid-Level positions that have authority to negotiate decisions on behalf of the agency, without significant substantive review; or

Employees that advise or make recommendations to the decision-maker by conducting research or an investigation, preparing or presenting a report, analysis or opinion that requires the exercise of judgment on the part of the employee and the employee is attempting to influence the decision

A designated employee is an officer, employee, member, or consultant of an agency whose position is designated in the code because the position entails the making or

participation in the making of governmental decisions that may foreseeably have a

material effect on his or her financial interest (Government Code Section 82019)

City Managers

 City Attorneys City Treasurers

· Other city, county, and local agency public

officials who manage public investments

Who Should Not be Designated?



Do Not Designate these Positions:

- Board of Supervisors Mayors
- Chief Administrative Officers
- District Attorneys County Counsels
- County Treasurers
- Planning Commissioners
- City Council Members

Solely clerical, ministerial, or manual positions

- Unsalaried members of boards or commissions that are solely advisory
- Review:

First, eliminate positions outlined above that are not designated employees

Check Duty Statements Review Disclosure Categories



Second. evaluate the remaining employees, committees, officers, or consultants Top level management personnel are normally broad policy makers and should be designated Beyond that, read duty statements and talk to supervisors Each position should be analyzed to determine if it makes decisions. Be sure all positions that have authority to authorize contracts are designated

Next, review the disclosure categories Employees should only disclose economic interests that relate to their job Do not assign the same disclosure to every position as jobs are different. The disclosure category assignments must adequately differentiate between positions

Contact other counties for examples and guidance. The FPPC also posts model disclosure categories on its website

California Fair Political Practices Commission

Page 1 of 1

www fppc ca gov/866-ASK-FPPC 6/2010

¹ This information sheet should not be used to determine whether an agency is required to adopt a conflict-of-interest code Contact the FPPC for assistance in making that determination

SANTA CRUZ METROPOLITAN TRANSIT DISTRICT

Regulation Number: AR-1025

Computer Title:

conflict int

Effective Date:

December 15, 2006

Pages:

4

TITLE:

CONFLICT OF INTEREST CODE FOR DESIGNATED

OFFICIALS, EMPLOYEES, MEMBERS AND CONSULTANTS

Procedure History		
NEW POLICY	SUMMARY OF POLICY	APPROVED
12-15-06	Consolidation of Policies and requirements into regulation format and specific use of required language, including designated positions including Senior Account Technician, and disclosure categories.	M.R.
12-19-08	Amending list of designated positions in Appendix A	9B

I. POLICY

- 1.01 The Political Reform Act, Government Code Section 81000, et seq., requires state and local government agencies to adopt and promulgate Conflict of Interest Codes. The Fair Political Practices Commission (FPPC) has adopted a regulation, Article 2 of the California Code of Regulations Section 18730, which contains the terms of a standard conflict of interest code. The terms of Article 2 of the California Code of Regulations Section 18730 and any amendments to it duly adopted by the Fair Political Practices Commission (FPPC) are hereby incorporated by reference and, all officials, employees, members and consultants designated herein and disclosure categories set forth herein, constitute the Conflict of Interest Code of the Santa Cruz Metropolitan Transit District (METRO).
- Designated Officials, Employees, Members and Consultants shall file Statements of Economic Interests (Form 700) with the METRO at its Administrative Offices Iocated at 370 Encinal Street, Suite 100, Santa Cruz, California 95060 on forms prescribed by the FPPC and supplied by the METRO at the times specified in Title 2of the California Code of Regulations, Section 18730. Such forms can be obtained from METRO's Administrative Services Coordinator.
- 1.03 METRO will retain the completed Form 700s prepared by all designated officials, employees, members and consultants. METRO will make the For 700s available for public inspection and reproduction upon request.

Policy and Regulation Page 2 of 4

Designated Officials, Employees, Members and Consultants violating any provision of this regulation are subject to the administrative, criminal and civil sanctions provided in the Political Reform Act, Government Code Sections 81000-91014. Additionally, any violation may subject a METRO employee to disciplinary action up to and including employment termination.

II. DESIGNATED POSITIONS

- 2.01 The persons holding positions listed in Appendix A are designated Officials, Employees, Members or Consultants for purposes of METRO's Conflict of Interest Code. It has been determined that these persons through their METRO employment position or their status as a METRO Official, Member or Consultant make or participate in the making of governmental decisions which may foreseeably have a material effect on economic or financial interests of their own or others.
- 2.02 METRO Officials, Employees and Members listed in Appendix A shall complete their Form 700s pursuant to the Disclosure Category set forth in Appendix A.
- 2.03 Consultants listed in Appendix A shall disclose pursuant to the broadest disclosure category (Category 1) unless METRO's General Manager determines in writing that a particular Consultant, although holding a "designated position," is hired to perform a range of duties that is limited in scope and thus is not required to comply fully with the disclosure requirements described in this section. Such determination shall include a description of the consultant's duties and, based upon that description, a statement of the extent of disclosure requirements. The General Manager's determination is a public record and shall be retained for public inspection in the same manner and location as this Conflict of Interest Code.
- An individual holding one of the positions listed in Appendix A may contact the Fair Political Practices Commission for assistance or written advice regarding their filing obligations if he/she believes that their position has been categorized incorrectly. The Fair Political Practices Commission makes the final determination whether a position is covered by Government Code Section 87200 and as a result the individual holding such position is required to complete a Statement of Economic Interest (Form 700).

III. DISCLOSURE CATEGORIES (Form 700):

3.01 Disclosure Categories are the following:

Full Disclosure-Category 1:

All interests in real property located within the jurisdiction, as well as investments, business positions and sources of income, including gifts, loans and travel payments.

Full Disclosure (excluding interest in real property)-Category 2:

All investments, business positions in business entities, and sources of income, including gifts, loans and travel payments.

f:\frontoffice\filesyst\r\regs\conflict int 12-19-08 doc

Policy and Regulation Page 3 of 4

Interests in Real Property-Category 3

All interests in real property located in the jurisdiction.

General Contracting Categories-Category 4

- a) All investments, business positions and income, including gifts, loans and travel payments, from sources that provide leased facilities, goods, equipment, vehicles, machinery or services, including training or consulting services, of the type utilized by the METRO.
- b) All investments, business positions and income, including gifts, loans and travel payments, from sources that provide leased facilities, goods, equipment, vehicles, machinery or services, including training or consulting services, of the type utilized by the employee's department or area of authority.

Grant/Service Providers/Agencies that Oversee Programs-Category 5

- a) A designated employee in this category must report all investments, business positions and income, including gifts, loans and travel payments, or income from a nonprofit organization, if the source is of the type to receive grants or other monies from or through the METRO.
- b) All investments, business positions and income, including gifts, loans and travel payments, or income from a nonprofit organization, if the source is of the type to offer or provide consulting, rehabilitative or educational services concerning the prevention, treatment or rehabilitation of persons suffering from (alcohol related problems/drug abuse).

IV. DISQUALIFICATION

- 4.01 No designated individual shall make, participate in making, or in any way attempt to use his or her official position to influence the making of any governmental decision which he or she knows or has reason to know will have a reasonably foreseeable material financial effect, distinguishable form its effect on the public generally, on the official or a member of his or her immediate family in violation of 2 Cal. Code of Regs. Section 18730.
- 4.02 No designated employee shall be prevented from making or participating in making of any decision to the extent his or her participation is legally required for the decision to be made. The fact that the vote of a designated employee who is on a voting body is needed to break a tie does not make his or her participation legally required for purposes of this section.

Policy and Regulation Page 4 of 4

Appendix A

Assigned Disclosure Category Position METRO Directors Category 1 General Manager Category 1 District Counsel Category 1 Category 1 Assistant General Manager Category 1 Maintenance Manager Finance Manager Category 1 Category 1 Assistant Finance Manager Project Manager Category I Purchasing Agent Category 4a Senior Account Technician Category 4a (Purchasing Department Only) Designated Consultants Who meet the Category 1 Requirements Herein Human Resources Manager Category 4b Assistant Human Resources Manager Category 4b Information Technology Manager Category 4b Senior Database Administrator Category 4b Paratransit Superintendent Category 4b Assistant Paratransit Superintendent Category 4b Operations Manager Category 4b Category 4b Fixed Route Superintendent Facilities Maintenance Supervisor Category 4b

DATE: August 13, 2010

TO: Board of Directors

FROM: Frank L. Cheng, Project Manager

SUBJECT: CONSIDERATION OF AN AMENDMENT TO THE CONTRACT WITH

WEST BAY BUILDERS, INC. EXTENDING THE CONTRACT EXPIRATION DATE FOR THE METROBASE MAINTENANCE BUILDING TO DECEMBER 31, 2010, WHILE MAINTAINING THE CONSTRUCTION COMPLETION DATE OF AUGUST 30, 2009.

I. RECOMMENDED ACTION

That the Board of Directors approve an amendment to the contract with West Bay Builders Inc. that extends the contract expiration date to December 31, 2010, while maintaining the construction completion date of August 30, 2009.

II. SUMMARY OF ISSUES

- On October 27, 2006 the Board of Directors approved a contract with West Bay Builders, Inc. for the construction of the Maintenance Building component of the MetroBase Project pending Labor Harmony provisions. On November 20, 2006, METRO received signed copies of IFB 06-01 from West Bay Builders including agreement to Labor Harmony provisions included in award letter.
- The construction bid submitted by West Bay Builders identified a 974 calendar day construction period and therefore the construction contract was written for a 974 calendar day period commencing November 27, 2006 and ending July 28, 2009.
- Current change orders and delays have modified the construction completion date to August 30, 2009.
- On March 9, 2009, the Board of Directors approved a contract extension to January 28, 2010.
- On August 28, 2009, the Board of Directors approved a contract extension to July 28, 2010.
- In order to continue making payments for contract work by West Bay Builders, an extension is necessary.
- It is recommended that the contract with West Bay Builders, Inc. be amended to extend the expiration date to December 31, 2010. This action will not change the construction completion date in the contract.

Board of Directors Board Meeting of August 13, 2010 Page 2

III. DISCUSSION

On October 27, 2006 the Board of Directors approved a contract with West Bay Builders, Inc. for the construction of the Maintenance Building component of the MetroBase Project pending Labor Harmony provisions. On November 20, 2006, METRO received signed copies of IFB 06-01 from West Bay Builders including agreement to Labor Harmony provisions included in award letter. The construction bid submitted by West Bay Builders identified a 974 calendar day construction period and therefore the construction contract was written for a 974 calendar day period commencing November 27, 2006 and ending July 28, 2009. Current change orders and delays have modified the construction completion date to August 30, 2009. On March 9, 2009, the Board of Directors approved a contract extension to January 28, 2010. On August 28, 2009, the Board of Directors approved a contract extension to July 28, 2010. In order to continue making payments for contract work by West Bay Builders, an extension is necessary.

It is recommended that the contract with West Bay Builders, Inc. be amended to extend the expiration date to December 31, 2010. This action will not change the construction completion date in the contract.

IV. FINANCIAL CONSIDERATIONS

The amendment of the contact with West Bay Builders, Inc. to extend the expiration date of the current contract will not have a financial impact on the MetroBase Project or the METRO Budget.

V. ATTACHMENTS

Attachment A: Contract Amendment #3-West Bay Builders, Inc./Santa Cruz Metropolitan Transit District

SANTA CRUZ METROPOLITAN TRANSIT DISTRICT THIRD AMENDMENT TO CONTRACT NO. 06-01 FOR CONSTRUCTION OF THE METROBASE MAINTENANCE BUILDING AND RELATED SITE WORK

This Second Amendment to Contract No. 06-01 for construction of the MetroBase fueling and servicing facility and related site work is made effective September 1, 2009 between the SANTA CRUZ METROPOLITAN TRANSIT DISTRICT, a political subdivision of the State of California ("District") and WEST BAY BUILDERS, INC. ("Contractor").

I. RECITALS

- 1.1 District and Contractor entered into a Contract for construction of the MetroBase Maintenance Building and related site work ("Contract") on November 27, 2006.
- 1.2 District desires to extend the contract until December 31, 2010 without extending the project completion date.

Therefore, District and Contractor amend the Contract as follows:

II. TERM

2.1 Article 3.02 Term is amended to include the following language:

The term of this contract is extended to December 31, 2010. This action does not constitute an extension of the project completion date of August 30, 2009.

III. REMAINING TERMS AND CONDITIONS

3.1 All other provisions of the Contract that are not affected by this amendment shall remain unchanged and in full force and effect.

IV. AUTHORITY

4.1 Each party has full power to enter into and perform this Second Amendment to the Contract and the person signing this Second Amendment on behalf of each has been properly authorized and empowered to enter into it. Each party further acknowledges that it has read this Second Amendment to the Contract, understands it, and agrees to be bound by it.

SIGNATURES ON NEXT PAGE

Signed on
DISTRICT
SANTA CRUZ METROPOLITAN TRANSIT DISTRICT
Leslie R. White
General Manager
CONTRACTOR
WEST BAY BUILDERS, INC.
By
Paul Thompson President
riesident
Approved as to Form:
Margaret R. Gallagher
District Counsel

DATE: August 13, 2010

TO: Board of Directors

FROM: Frank L. Cheng, Project Manager

SUBJECT: CONSIDERATION OF AN AMENDMENT TO THE CONTRACT OF RNL

DESIGN, INC. IN THE AMOUNT OF \$46,671.34 FOR ENGINEERING SERVICES AND HARRIS & ASSOCIATES IN THE AMOUNT OF \$11,945.17 FOR SPECIALTY INSPECTIONS REQUESTED BY WEST BAY BUILDERS AND A DEDUCTIVE CHANGE ORDER TO WESTBAY BUILDERS CONTRACT IN THE AMOUNT OF \$58,616.51 FOR THE MAINTENANCE BUILDING COMPONENT OF THE METROBASE

PROJECT

I. RECOMMENDED ACTION

That the Board of Directors authorize the General Manager to execute an amendment to the contract with RNL Design, Inc. in the amount of \$46,671.34 for engineering services and Harris & Associates in the amount of \$11,945.17 for specialty inspections requested by West Bay Builders and a deductive change order to West Bay Builders's contract in the amount of \$58,616.51 for the Maintenance Building component of the MetroBase Project.

II. SUMMARY OF ISSUES

- The Maintenance Building component of the MetroBase Project required the contractor to obtain a mechanical engineering services for verification on noncompliance items.
- Non-compliance items: Roof Screen Redesign, out of alignment anchor bolts, steel beams, and welding.
- On December 18, 2009, the Board of Directors approved a deductive change order to West Bay Builders in the amount of \$21,724.10 via RNL Design.
 - o Increase in RNL Design's contract in the amount of \$21,734.10
 - o Deductive Change Order to West Bay Builders in the amount of \$21,734.10
- Additional work was needed by West Bay Builders in the amount of \$58,616.51
 - o Increase in RNL Design's contract in the amount of \$46,671.34
 - o Increase in Harris & Associates's contract in the amount of \$11,945.17
 - o Deductive Change Order to West Bay Builders in the amount of \$58,616.51

III. DISCUSSION

The Maintenance Building component of the MetroBase Project required the contractor to obtain mechanical engineering services for verification on non-compliance items. West Bay Builders is the general contractor for this component and is working to complete the project. West Bay Builders requested the use of Mesiti-Miller Engineering, a sub consultant of RNL Design, to resolve the non-compliance items. The non-compliance items are roof screen redesign, out of alignment anchor bolts, steel beams, and welding. The total invoice from RNL Design dated November 24, 2009 is \$21,734.10 and will increase RNL Design's contract by that amount. This amount was brought to the Board of Directors on December 19, 2009. Another set of invoices dated January 14, 2010 with additional services requested by West Bay Builders in an amount of \$58,616.51 was submitted to METRO. A deductive change order to West Bay Builders in the same amount will be processed to the West Bay Builder's contract.

Staff has reviewed the engineering services and recommends that the Board of Directors authorize the General Manager to execute an amendment to the contract with RNL Design, Inc. in the amount of \$46,671.34 for engineering services and Harris & Associates in the amount of \$11,945.17 for specialty inspections requested by West Bay Builders and a deductive change order to West Bay Builder's contract in the amount of \$58,616.51 for the Maintenance Building component of the MetroBase Project.

IV. FINANCIAL CONSIDERATIONS

No cost impact to METRO.

V. ATTACHMENTS

None

DATE: August 13, 2010

TO: Board of Directors

FROM: Ciro Aguirre, Operations Manager

SUBJECT: CONSIDERATION OF AMENDING CONTRACTS WITH CREATIVE

BUS SALES, INC. FOR PURCHASE OF TWENTY-TWO RAISED-TOP PARATRANSIT VANS AND FIVE PARATRANSIT MINI-VANS TO ADD A FIRE TRACE AUTOMATIC FIRE SUPPRESSION SYSTEM, SYNERGY SEAT COVERS AND A TDSS UNDER SEAT TIE DOWN RETRACTOR SYSTEM FOR A TOTAL ADDITIONAL AMOUNT NOT

TO EXCEED \$122,540.

ACTION REQUESTED AT THE AUGUST 13, 2010 BOARD MEETING

I. RECOMMENDED ACTION

That the Board of Directors authorize the General Manager to execute contract amendments with Creative Bus Sales, Inc. to add Synergy seat covers and a TDSS under seat tie down retractor system to the contract for the purchase of twenty-two (22) each raised-top paratransit vans and a Fire Trace automatic fire suppression system to the contracts for the purchase of twenty-two (22) each raised-top paratransit vans and for five (5) each low-floor paratransit mini-vans for a total additional amount not to exceed \$122.540.

II. SUMMARY OF ISSUES

- On April 4, 2010, Santa Cruz METRO entered into a contract with Creative Bus Sales, Inc. for the purchase of twenty-two raised-top paratransit vans for a total amount not to exceed \$1,135,000.
- On June 1, 2010, Santa Cruz METRO entered into a contract with Creative Bus Sales, Inc. for the purchase of five each low-floor paratransit mini-vans for a total amount not to exceed \$231,077.
- Staff requests the addition of Synergy seat covers and a TDSS (tie down storage system) under seat tie down retractor system to the contract for the twenty-two raised top paratransit vans.
- Staff requests the addition of a Fire Trace automatic fire suppression system for all twenty-seven paratransit vans to be installed at the factory during the vehicle manufacture.

III. DISCUSSION

On April 4, 2010, Santa Cruz METRO entered into a contract with Creative Bus Sales, Inc. for the purchase of twenty-two raised-top paratransit vans for a total amount not to exceed \$1,135,000. On June 1, 2010, Santa Cruz METRO entered into a contract with Creative Bus Sales, Inc. for the purchase of five each low-floor paratransit mini-vans for a total amount not to exceed \$231,077.

Staff requests the addition of Synergy seat covers and a TDSS (tie down storage system) under seat tie down retractor system to the contract for the twenty-two raised top paratransit vans. The seat covers allow for increased comfort for the riders and easier cleaning in the event of a bio hazard occurrence. The TDSS retractor system supplies storage area for the Q'straint wheel chair securement system when it is not in use. The additional cost for the Synergy seat covers option is \$560.00 plus tax per vehicle. The additional cost for the TDSS system is \$360 plus tax per vehicle.

Staff requests the addition of a fire suppression system for all twenty-seven paratransit vans to be installed at the factory during the vehicle manufacture. This added safety feature will extinguish a vehicle engine fire and allow the driver additional time to safely extract passengers from the van in an emergency situation. The additional cost for the fire suppression system is \$3,717.58 per vehicle including tax.

Staff is recommending that the Board of Directors authorize the General Manager to execute contract amendments with Creative Bus Sales, Inc. to add Synergy seat covers and a TDSS under seat tie down retractor system to the contract for the purchase of twenty-two (22) each raised-top paratransit vans and a Fire Trace automatic fire suppression system to both contracts for the purchase of twenty-two (22) each raised-top paratransit vans and for five (5) each low-floor paratransit mini-vans for an additional total amount not to exceed \$122,540.

IV. FINANCIAL CONSIDERATIONS

Funds to support the contract amendments are included in the FY11 Final Capital Budget under Grant Funded Projects (ARRA funding).

V. ATTACHMENTS

Attachment A: Contract Amendment with Creative Bus Sales, Inc. No. 10-22

Attachment B: Contract Amendment with Creative Bus Sales, Inc. No. 10-26

Prepared By: Lloyd Longnecker, Purchasing Agent

Date Prepared: August 02, 2010

SANTA CRUZ METROPOLITAN TRANSIT DISTRICT FIRST AMENDMENT TO CONTRACT FOR PURCHASE OF TWENTY-TWO EACH RAISED TOP PARATRANSIT VANS

This First Amendment to the Contract for purchase of twenty-two each raised top paratransit vans is made effective August 13, 2010 between the Santa Cruz Metropolitan Transit District, a political subdivision of the State of California ("Santa Cruz METRO") and Creative Bus Sales, Inc. ("Contractor").

1. RECITALS

- 1.1 Santa Cruz METRO and Contractor entered into a Contract for purchase of twenty-two each raised top paratransit vans ("Contract") on April 5, 2010.
- 1.2 Santa Cruz METRO desires to add an optional Fire Trace automatic fire suppression system to each paratransit van.
- 1.3 Santa Cruz METRO desires to add optional Synergy seat covers to each paratransit van.
- 1.4 Santa Cruz METRO desires to add an optional TDSS under seat tie down retractor system to each paratransit van.

Therefore, Santa Cruz METRO and Contractor amend the Contract as follows:

2. COMPENSATION

- 2.1 Santa Cruz METRO agrees to compensate Contractor an additional \$3,717.58 including tax for installation of a Fire Trace fire suppression system to each paratransit van.
- 2.2 Santa Cruz METRO agrees to compensate Contractor an additional \$560.00 plus sales tax for installation of Synergy seat covers to each paratransit van.
- 2.3 Santa Cruz METRO agrees to compensate Contractor an additional \$360.00 plus sales tax for installation of a TDSS under seat tie down retractor system to each paratransit van.
- 2.4 Total additional compensation to this contract is \$103,950. New contract total not to exceed \$1,238,950.

3. REMAINING TERMS AND CONDITIONS

3.1 All other provisions of the Contract that are not affected by this amendment shall remain unchanged and in full force and effect.

4. AUTHORITY

4.1 Each party has full power to enter into and perform this First Amendment to the Contract and the person signing this First Amendment on behalf of each has been properly authorized and empowered to enter into it. Each party further acknowledges that it has read this First Amendment to the Contract, understands it, and agrees to be bound by it.

SIGNATURES ON NEXT PAGE

Signed on
SANTA CRUZ METROPOLITAN TRANSIT DISTRICT
Leslie R. White General Manager
CONTRACTOR CREATIVE BUS SALES, INC.
Зу
Anthony Matijevich President
Approved as to Form:
Margaret R. Gallagher District Counsel

SANTA CRUZ METROPOLITAN TRANSIT DISTRICT FIRST AMENDMENT TO CONTRACT PURCHASE OF FIVE EACH LOW FLOOR PARATRANSIT MINI-VANS

This First Amendment to the Contract for purchase of five each low floor paratransit mini-vans is made effective August 13, 2010 between the Santa Cruz Metropolitan Transit District, a political subdivision of the State of California ("Santa Cruz METRO") and Creative Bus Sales, Inc. ("Contractor").

1. RECITALS

- 1.1 Santa Cruz METRO and Contractor entered into a Contract for purchase of five each low floor paratransit mini-vans ("Contract") on June 1, 2010.
- 1.2 Santa Cruz METRO desires to add an optional Fire Trace automatic fire suppression system to each paratransit van.

Therefore, Santa Cruz METRO and Contractor amend the Contract as follows:

2. COMPENSATION

- 2.1 Santa Cruz METRO agrees to compensate Contractor an additional \$3,717.58 including tax for installation of a Fire Trace fire suppression system to each paratransit van.
- 2.2 Total additional compensation to this contract is \$18,588. New contract total not to exceed \$249,665.

3. REMAINING TERMS AND CONDITIONS

3.1 All other provisions of the Contract that are not affected by this amendment shall remain unchanged and in full force and effect.

4. AUTHORITY

4.1 Each party has full power to enter into and perform this First Amendment to the Contract and the person signing this First Amendment on behalf of each has been properly authorized and empowered to enter into it. Each party further acknowledges that it has read this First Amendment to the Contract, understands it, and agrees to be bound by it.

SIGNATURES ON NEXT PAGE

Signed on
SANTA CRUZ METROPOLITAN TRANSIT DISTRICT
Leslie R. White General Manager
CONTRACTOR CREATIVE BUS SALES, INC.
ByAnthony Matijevich
President Approved as to Form:
Margaret R. Gallagher
District Counsel

DATE: August 13, 2010

TO: Board of Directors

FROM: Robyn Slater, Human Resources Manager

SUBJECT: PRESENTATION OF EMPLOYEE LONGEVITY AWARDS

I. RECOMMENDED ACTION

Staff recommends that the Board of Directors recognize the anniversaries of those District employees named on the attached list and that the Board Chair present them with awards.

II. SUMMARY OF ISSUES

None.

III. DISCUSSION

Many employees have provided dedicated and valuable years to the Santa Cruz Metropolitan Transit District. In order to recognize these employees, anniversary awards are presented at five-year increments beginning with the tenth year. In an effort to accommodate those employees that are to be recognized, they will be invited to attend the Board meetings to receive their awards.

IV. FINANCIAL CONSIDERATIONS

None.

V. ATTACHMENTS

Attachment A: Employee Recognition List

Prepared by: Tony Tapiz, Administrative Services Coordinator

Date Prepared: August 6, 2010

SANTA CRUZ METROPOLITAN TRANSIT DISTRICT EMPLOYEE RECOGNITION

TEN YEARS

John Thomas, Bus Operator

Francisco Estrada, Bus Operator

Edward Elliott, Bus Operator

Harry Price, Mechanic II

FIFTEEN YEARS

None

TWENTY YEARS

None

TWENTY-FIVE YEARS

Manuel Martinez, Transit Supervisor

Andrew Hill, Bus Operator

Darryl Juan, Bus Operator

THIRTY YEARS

None

STAFF REPORT

DATE: August 13, 2010

TO: Board of Directors

FROM: Margaret Gallagher, District Counsel

Angela Aitken, Finance Manager and Acting Assistant General Manager

SUBJECT: CONSIDERATION OF ADOPTING SANTA CRUZ METRO'S

PROPOSED DISADVANTAGED BUSINESS ENTERPRISE (DBE) GOAL

OF 2.12% FOR FEDERAL FISCAL YEAR 2011 (FFY11) AND THE

METHODOLOGY USED TO SET THE GOAL

I. RECOMMENDED ACTION

Adopt Santa Cruz METRO's proposed Disadvantaged Business Enterprise (DBE) Goal of 2.12% for FFY11 and the methodology used to set the goal.

II. SUMMARY OF ISSUES

- As a recipient of Federal Transit Administration (FTA) Funds, Santa Cruz METRO is required to comply with Title 49 of the Code of Federal Regulations, Part 26 (49 CFR Part 26), which states that grantees must establish and implement a Disadvantaged Business Enterprise (DBE) program and annually set DBE participation targets.
- Caltrans created methodology for calculating the Annual Anticipated DBE Percentage Level (AADPL), which includes Underutilized DBEs.
- Santa Cruz METRO Staff calculated the DBE Goal for FFY11 using the Caltrans methodology.
- Santa Cruz METRO's Public Notice announcing its DBE Goal for FFY11 was published in general circulation media, minority-focused media and trade association publications.
- A Public Hearing was held on June 25, 2010 to receive public comments on Santa Cruz METRO's proposed DBE goal and its rationale. Public comments were accepted through July 16, 2010, and none were received.

III. DISCUSSION

As an eligible recipient of federal-aid funding, the Santa Cruz Metropolitan Transit District (Santa Cruz METRO) is required to comply with Title 49 of the Code of Federal Regulations, Part 26 (49 CFR Part 26), which states that grantees must establish and implement a Disadvantaged Business Enterprise (DBE) program and annually set DBE participation targets. As part of this program, Santa Cruz METRO must establish an annual target for DBE

Board of Directors Board Meeting of August 13, 2010 Page 2

participation in all new contracts that are eligible to be funded with federal funds. A DBE firm is defined as a for-profit "small business concern" that is at least 51 percent owned and controlled by one or more socially and economically disadvantaged individuals. California DBE firms are certified as such through the California United Certification Program (CUCP).

The purpose of the DBE program is to increase the opportunities for minority and women-owned small businesses to participate in federally funded projects. The primary objective of the DBE program is to provide a level playing field on which DBEs can compete fairly for Department of Transportation (DOT) assisted contracts. Establishing a level playing field helps to guarantee nondiscrimination in the award and administration of DOT-assisted contracts. The CUCP certifies that only firms that fully meet 49 CFR Part 26 eligibility standards are permitted to participate as DBEs in California.

It is the policy of Santa Cruz METRO to ensure that DBEs have an equal opportunity to receive and participate in DOT-assisted contracts. Santa Cruz METRO will never exclude any person from participating in, deny any person the benefits of, or otherwise discriminate against anyone in connection with the award and performance of any contract covered by 49 CFR Part 26 on the basis of race, color, sex, national origin, disability or sexual orientation.

In previous years, Santa Cruz METRO used the Federal Transit Administration's (FTA) methodology to establish its DBE goal. In the Spring of 2009, the California Department of Transportation (Caltrans) published methodology for calculating the Annual Anticipated DBE Percentage Level (AADPL), which includes Underutilized DBEs (UDBE). UDBEs are DBE classes that have been determined in the 2007 Caltrans Disparity Study to have a statistically significant disparity in their utilization in previously awarded transportation contracts. UDBEs include Black Americans, Native Americans, Asian Pacific Americans, and females. The UDBEs represent the Race-Conscious portion of Santa Cruz METRO's AADPL.

Santa Cruz METRO executed a contract with Caltrans, which required Santa Cruz METRO to follow the Caltrans methodology to calculate its DBE goal for FFY10 and future years. Santa Cruz METRO must meet the maximum feasible portion of its AADPL by using Race-Neutral means of facilitating DBE participation. Race-Neutral measures focus on developing the business practices of all small businesses. Santa Cruz METRO must establish contract goals for UDBEs to meet any portion of Santa Cruz METRO's AADPL that is not met through Race-Neutral means. Santa Cruz METRO's boilerplate language for formal bids and proposals includes language regarding the required use of DBE firms.

Santa Cruz METRO is proposing an overall DBE goal of 2.12% for U.S. DOT-assisted contracts for FFY11, approximately 0.36% of which it projects to meet through Race-Neutral means and 1.76% through Race-Conscious means (see *Attachment A*). To obtain the Race-Conscious portion of Santa Cruz METRO's AADPL, Staff substituted UDBEs (i.e. Black Americans, Native Americans, Asian Pacific Americans, and female-owned DBEs) for DBEs in the Caltrans DBE formula. In the final step, the Race-Neutral portion of AADPL is calculated by taking the overall AADPL minus the Race-Conscious portion.

F\Lega\Board\Regulations\DBE\DBE 2011\Staff Report#3-08.13.10.doc

Board of Directors Board Meeting of August 13, 2010 Page 3

Outreach/Public Comment Period

Beginning on May 24, 2010, Santa Cruz METRO published its Public Notices in English and Spanish, announcing the proposed DBE goal for FFY11, announcing the Public Hearing on June 25, 2010, and informing members of the local community that the DBE goal and its supporting rationale were available for public inspection at Santa Cruz METRO's Administrative Offices. The Public Notice was published in general circulation media, minority-focused media and trade association publications. A public hearing to receive comments on the DBE goal for FFY11 was held on June 25, 2010 at the Santa Cruz City Council Chambers. This meeting was televised and a Spanish Interpreter was available. During the public comment period, Santa Cruz METRO's DBE Goal for FFY11 and supporting information regarding Santa Cruz METRO's DBE Program was available for public inspection at Santa Cruz METRO's Administrative Offices, the Santa Cruz Central Branch Library and the Watsonville Main Library through July 16, 2010. Santa Cruz METRO accepted written comments on its proposed DBE Goal for FFY11 and its rationale through July 16, 2010. No public comments were received during the public comment period.

Additionally, Santa Cruz METRO staff attended the Elderly and Disabled Transportation Advisory Committee (E&D TAC) meeting on June 8, 2010 and the Metro Advisory Committee (MAC) meeting on June 16, 2010. At these meetings, staff explained the methodology used for calculating Santa Cruz METRO's DBE goal for FFY11, and comments were accepted. Both committees accepted Santa Cruz METRO's DBE goal for FFY11, using the Caltrans methodology.

IV. FINANCIAL CONSIDERATIONS

There are no financial considerations at this time.

V. ATTACHMENTS

A: DBE Spreadsheet

Santa Cruz Metropolitan Transit District DBE Calculations for FFY 2011

7,		%	%	%	%	%	%	%	%	%	%	%	%
RN AADPL		0.00%	0.04%	0.00%	0.04%	0.01%	0.05%	0.01%	0.00%	0.00%	0.04%	0.00%	0.17%
RC AADPL		0.00%	0.08%	0.17%	0.07%	0.07%	0.09%	0.02%	0.28%	0.03%	0.64%	0.13%	0.19%
AADPL		0.00%	0.12%	0.17%	0.11%	0.08%	0.14%	0.03%	0.28%	0.03%	0.67%	0.13%	0.36%
Weight		55.76%	2.5%	1.5%	3.5%	2.1%	1.8%	0.1%	22.0%	2.7%	1.6%	3.9%	2.5%
%UDBE		0.00%	3.2%	10.9%	2.1%	3.2%	5.1%	15.4%	1.3%	1.2%	40.4%	3.3%	7.7%
%DBE		0.00%	4.8%	10.9%	3.2%	3.7%	7.6%	25.8%	1.3%	1.2%	42.8%	3.3%	14.8%
Project Cost		\$ 2,267,000	102,088	62,571	143,370	85,000	75,000	4,000	892,997	110,000	64,000	160,000	99,948
Total Establishments in Districts 04 & 05 (Denominator)		14	2,140	46	95	757	1,086	786	79	172	285	30	568
# of UDBEs		0	69	2	2	24	55	121	1	2	115	-	44
# of DBEs (Numerator)		0	102	5	3	28	82	203	1	2	122	~	84
Category Description	-	Totalizing Fluid Meter & Counting Device Manufacturing	Electrical Contractors & other wiring installation Contractors	Photographic Equipment & Supplies	Radio Broadcasting & Wireless Communications Equipment	Computer Equipment & Software	Commercial & Institutional Building Construction	All Other Specialty Trade Contractors	Direct Health & Medical Insurance Carriers	Direct Life Insurance Carriers	Public Relations Agencies	Tire & Tube Merchant Wholesalers	Poured Concrete Foundation & Structure Contractors
NAIC		334514	238210	423410	334220	423430	236220	238990	524114	524113	541820	423130	238110
Contracts to be Awarded		Smartcard Farebox System (purchase)	Facilities Video Surveillance Project (installation)	Facilities Video Surveillance Project (cameras & equipment)	ject	Automated Purchasing System Software	Metro Center Shelter Replacement (lane 4)	Repair/Reseal parking lot at Operations	rance for	Disability or Employees	Lobbying Services	Purchase of Tires	Concrete Finishing (Golf Club Drive)

DATE: August 13, 2010

TO: Board of Directors

FROM: Angela Aitken, Finance Manager and Acting Assistant General Manager

SUBJECT: CONSIDERATION OF AUTHORIZING THE GENERAL MANAGER TO

EXECUTE A NEW CONTRACT FOR TRANSIT SERVICES WITH THE UNIVERSITY OF CALIFORNIA AT SANTA CRUZ (UCSC) BEGINNING

SEPTEMBER 1, 2010

I. RECOMMENDED ACTION

Authorize the General Manager to execute a Contract with University of California at Santa Cruz (UCSC) to begin September 1, 2010 for an initial 1-year term, which includes an option to extend the contract by executing an Extension Amendment.

II. SUMMARY OF ISSUES

- Santa Cruz Metropolitan Transit District (METRO) entered into a written Contract for Transit Services with UCSC on September 1, 2003, which set the cost per ride through August 31, 2010.
- METRO and UCSC have negotiated a new contract, which is attached as Attachment A. This new contract specifies the new cost per ride for the period of September 1, 2010 through August 31, 2011, as well as other costs and charges for Supplemental Services.
- The new contract also allows an option to extend the contract beyond the first year, if the parties mutually agree, by executing an extension to the contract.

III. DISCUSSION

METRO and UCSC entered into a written Contract for Transit Services on 9/1/03, setting the cost per ride for each school year from September 1, 2003, through August 31, 2010. METRO and UCSC have negotiated a new contract which sets forth the new cost per ride, as well as specifying the costs and charges for Supplemental Services. These costs are detailed in the proposed Contract, attached as Attachment A.

IV. FINANCIAL CONSIDERATIONS

The cost per ride will be \$1.232 for the period from September 1, 2010 through August 31, 2011.

V. ATTACHMENTS

Attachment A: Contract for Transit Services with Regents of the University of California

SANTA CRUZ METROPOLITAN TRANSIT DISTRICT

CONTRACT FOR TRANSIT SERVICES WITH REGENTS OF THE UNIVERSITY OF CALIFORNIA

This contract for transit services is made effective September 1, 2010 between the Santa Cruz Metropolitan Transit District, a political subdivision of the State of California, hereinafter called "METRO", and the Regents of the University of California, on behalf of the University of California Santa Cruz, hereinafter called "University"

I. RECITALS

- 1.01 Whereas METRO provides public transportation services throughout the County of Santa Cruz according to published schedules;
- 1.02 Whereas, METRO desires to provide transportation for students, faculty and staff of the University, to and from the University and throughout the County of Santa Cruz; and
- 1.03 Whereas, University desires that students, faculty and staff utilize the transit service to the maximum extent possible at an affordable rate.

Now therefore, METRO and University agree as follows:

II. SCOPE OF AGREEMENT

- 2.01 University will issue a METRO approved "UCSC Bus Pass" to its current students, faculty and staff under such terms and conditions as University deems appropriate in its sole discretion, which shall be valid without payment of an additional fare on any METRO fixed route bus, except those in operation on the Highway 17 Express route.
- 2.02 University shall provide METRO with any changes to the "UCSC Bus Pass" 120 days in advance of any implementation.
- 2.03 University agrees to expeditiously implement this agreement and to identify a Transportation Coordinator whose job functions shall include marketing transit resources to the University community.

III. COMPENSATION

- 3.01 METRO shall bill University on a monthly basis for each time a "UCSC Bus Pass" is used on a METRO bus. The cost per ride shall be set at the rate of \$1.232 per ride for the period of September 1, 2010 through August 31, 2011.
- 3.02 On an **annual** basis, beginning September 1, 2011, the cost per ride shall be adjusted based upon the increase in the Consumer Price Index (CPI). The basis for computing the

adjustment is the Consumer Price Index for All Urban Consumers (base year 1982-84 = 100) for San Francisco-Oakland-San Jose published by the United States Department of Labor, Bureau of Labor Statistics ("Index"). In April of each year, the most recent "Annual" index shall be compared to the "Annual" index for the previous year. The cost per ride currently in effect shall be increased by the percentage increase of the CPI, if any. METRO shall within a reasonable time after calculating the increase, notify the University in writing of the adjusted rate which will become effective September 1st. In the event that the Index shall cease to be published, then the successor or most nearly comparable index shall be used.

IV. SUPPLEMENTAL SERVICES

- 4.01 At the request of the University, the METRO shall consider the operation of Supplemental services, which are defined as transit services that are not currently in regular operation or provided for in the METRO budget. These Supplemental Services shall only be provided on a Route Guarantee Basis with the costs paid for by the University and are limited to the following Routes:
 - A. 16N
 - B. 19N
 - C. 20D

METRO shall provide a budget to the University for the supplemental services requested. Reimbursement for these services shall be based on the rates set forth in §4.03 of providing the service less all revenues collected on the supplemental services which include farebox revenues and UCSC bus pass revenue.

- 4.02 The request from the University for Supplemental Services shall be in writing and forwarded to METRO's General Manager. The General Manager will review the METRO's budget to determine whether the requested service is already included in the METRO's budget. If he/she determines that the METRO's budget does not fund the service and if the METRO is willing to provide the supplemental service, then the General Manager shall advise the University of the variable cost that the METRO would incur should the service be provided. The University shall advise the METRO whether it would be willing to fund the service, which shall be in writing, using the funding mechanism described herein. Upon receipt of the University's willingness to fund the service, the METRO shall operate the service at the reimbursement level as determined utilizing Section 4.01 and agreed to by the University.
- 4.03 METRO shall bill the University on a monthly basis for the supplemental services provided along with the normal billing at the following rates:

A. Supervisor Rate.

i. The Supervisor rate shall be billed at the rate of \$63.87/hour.

ii. The Supervisor Rate shall be billed to the University for 4 hours per day for any school term day in which the supplemental service runs.

B. Bus Hourly Rate.

- i. The Bus Hourly rate shall be billed at the rate of \$97.71/hour.
- ii. The Bus Hourly rate shall be billed to the University for every service hour that is provided for the supplemental service runs.
- 4.04 Either party may terminate the Supplemental services operated under this section by providing the other party with 90 days notice of termination.

V. TERM AND TERMINATION

- 5.01 The initial term of this Contract shall be one (1) year, commencing on September 1, 2010, and shall continue through August 31, 2011. This contract may be renewed for succeeding one-year periods by the parties executing extensions to this contract.
- 5.02 Either party may terminate this agreement with 120 days advance notice in writing to the other party.

VI. NOTICES

6.01 The addresses where notices shall be sent are as follows:

UNIVERSITY:

Larry Pageler
Director, Transportation and Parking Services
University of California
MS: TAPS Carriage House
1156 High Street
Santa Cruz, CA 95064

And

John Bono Manager, Procurement and Business Contracts University of California MS: Purchasing 1156 High Street Santa Cruz, CA 95064

METRO:

Santa Cruz Metropolitan Transit District 110 Vernon Street Santa Cruz, CA 95060 Attention: General Manager

VII. MISCELLANEOUS PROVISIONS

- 7.01 In the event suit is brought to enforce or interpret any part of this Contract, the prevailing party shall be entitled to recover as an element of its costs of suit, and not as damages, reasonable attorneys' fess to be fixed by the court. The "prevailing party" shall be the party that is entitled to recover its costs of suit, whether or not the suit proceeds to find judgment. A party not entitled to recover its costs shall not recover attorney's fees. No sum for attorney's fees shall be counted in calculating the amount of judgment for purposes of determining whether a party is entitled to recover its costs or attorney's fees.
- 7.02 This Contract, together with all subordinate and other documents incorporated by reference herein, constitutes the entire agreement between the parties with respect to the subject matter contained herein and may only be modified by an amendment executed in writing by both parties hereto. All prior agreements, representations, statements, negotiations, understandings and undertakings are superseded hereby.
- 7.03 University represents that it currently has no interest, and shall not have any interest, direct or indirect, that would conflict in any manner with the performance of services required under this contract.
- 7.04 In connection with the distribution and use of "UCSC Bus Passes" and METRO Transit Services, University and METRO shall not on the grounds of race, color, creed, ancestry, national origin, religion, sex, sexual preference, marital status, age, medical condition or disability discriminate or permit discrimination against any person or group or persons in any manner prohibited by Federal, State or local laws.
- 7.05 University and METRO agree to comply with the provisions of Section 504 of the Rehabilitation Act of 1973, as amended, pertaining to the prohibition of discrimination against qualified handicapped persons in federally assisted programs
- 7.06 No term or provision hereof shall be deemed waived and no breach excused, unless such waiver or consent shall be in writing and signed by the party claimed to have waived or consented. Any consent by any party to, or waiver of, a breach by the other, whether express or implied, shall not constitute a consent to, waiver of, or excuse for any other different or subsequent breach.
- 7.07 University shall not assign or transfer any interest in this contract without prior, written consent of METRO. Any attempted assignment or transfer shall be void.

- 7.08 Time is of the essence in this Contract.
- 7.09 Each party to this contract shall maintain books, accounts, records and data related to this contract in accordance with applicable state and federal requirements and shall maintain those books, accounts, records and data for three (3) years after the termination of this conflict. For the duration of the contract and for a period of three years thereafter, either party's representatives and representatives of the United States Department of Transportation, the Controller General of the United States and the Auditor General of the State of California shall have the right to examine these books, accounts, records. data and other information relative to this contract for the purpose of auditing and verifying statements, invoices, bills and revenues pursuant to this contract.
- 7.10 University agrees to submit to METRO any and all advertising, sales promotion, and other publicity matter relating to any METRO Transit service wherein METRO's name is mentioned or language used from which the connection of METRO's name therewith may, within reason, be inferred or implied. University further agrees not to publish or use any such advertising, sales promotion, or publicity matter without the prior written consent of the METRO.
- 7.11 Each party has full power and authority to enter into and perform this contract and the persons signing this agreement on behalf of each party has been properly authorized to enter into it. Each party further acknowledges that it has read this contract, understands it, and agrees to be bound by it.

IN WITNESS WHEREOF, the parties hereto have set their hands the day and year first written above.

SANTA CRUZ METROPOLITAN TRANSIT DISTRICT	REGENTS OF THE UNIVERSITY OF CALIFORNIA					
BY: Leslie R. White General Manager	John Bono Business Contracts Administrator					
Approved as to form:	Approved as to form:					
Margaret Gallagher	Counsel to University of California					

DATE: August 13, 2010

TO: Board of Directors

FROM: Angela Aitken, Finance Manager and Acting Assistant General Manager

SUBJECT: CONSIDERATION OF AUTHORIZING THE GENERAL MANAGER TO

EXECUTE AN AMENDMENT TO EXTEND THE CURRENT

CONTRACT FOR TRANSIT SERVICES WITH CABRILLO COLLEGE

I. RECOMMENDED ACTION

Authorize the General Manager to execute an Amendment to the Contract with Cabrillo College to extend the term and set a new rate for riders.

II. SUMMARY OF ISSUES

- Santa Cruz Metropolitan Transit District (METRO) entered into a written Contract for Transit Services with Cabrillo College on September 1, 2006 for a four (4) year term which expires on August 31, 2010.
- METRO wishes to extend the term of the contract for a one (1) year period, and increase the fare for students, according to the CPI.
- METRO and Cabrillo have discussed the proposed changes to the current contract, which are detailed in the Amendment, attached as Attachment A.

III. DISCUSSION

METRO and Cabrillo entered into a written Contract for Transit Services on September 1, 2006 for a 4-year Contract, which detailed the cost per ride for each individual year of the contract. This current contract expires on August 31, 2010. An Amendment, which is attached as Attachment A, sets forth changes to the current contract as follows: 1.Extends the 2006 Agreement through August 31, 2011; 2. Sets the cost per ride for the period from September 1, 2010 through August 31, 2011; and, 3.Updates the addresses of the parties to which notices shall be sent.

IV. FINANCIAL CONSIDERATIONS

The cost per ride will be \$1.232 for the period from September 1, 2010 through August 31, 2011.

V. ATTACHMENTS

Attachment A: First Amendment to Contract for Transit Services with Cabrillo College

SANTA CRUZ METROPOLITAN TRANSIT DISTRICT

FIRST AMENDMENT TO CONTRACT FOR TRANSIT SERVICES WITH CABRILLO COLLEGE

THIS FIRST AMENDMENT TO CONTRACT FOR TRANSIT SERVICES is made effective September 1, 2010 between the SANTA CRUZ METROPOLITAN TRANSIT DISTRICT, a political subdivision of the State of California, hereinafter called "METRO", and CABRILLO COLLEGE, hereinafter called "College."

I. RECITALS

- 1.01 On September 1, 2006 METRO and College entered into a Contract for transit services throughout the County of Santa Cruz according to published schedules wherein METRO provides transportation for students, faculty and staff of the College, to and from the College and throughout the County of Santa Cruz to utilize the transit service to the maximum extent possible at an affordable rate;
- 1.02 According to Paragraph 6.13 of the Contract, the Contract can only be modified by mutual agreement of the Parties through an amendment executed in writing by duly authorized representatives.
- 1.03 Through this First Amendment, the parties intend to extend the 2006 Agreement through August 31, 2011, set the new cost per ride and update the addresses of the parties to which notices shall be sent.

Therefore, METRO and College amend the Contract as follows:

II. COMPENSATION

A. Section 3.01 of the Contract is amended to read:

METRO shall bill College on a monthly basis for each time a Cabrillo student, faculty or staff member uses a "Cabrillo Bus Pass" on a METRO bus. The cost per ride shall be set at the following rates:

<u>PERIOD</u> <u>RATE</u> September 1, 2010 – August 31, 2011 \$1.232/ride

B. Section 3.02 of the Contract is amended to read:

If the parties mutually agree to extend the contract, then the new rate will be determined by the following method:

H:\mail\attach\Attachment A.08-13-101.doc

On an **annual** basis, beginning September 1, 2011, the cost per ride shall be adjusted based upon the increase in the Consumer Price Index. The basis for computing the adjustment is the Consumer Price Index for All Urban Consumers (base year 1982-84 = 100) for San Francisco-Oakland-San Jose published by the United States Department of Labor, Bureau of Labor Statistics ("Index"). In April of each year, the most recent "Annual" index shall be compared to the "Annual" index for the previous year. The cost per ride listed in 3.01 of this Agreement shall be increased by the percentage increase, if any. METRO shall within a reasonable time after calculating the increase, notify the College in writing of the adjusted rate which will become effective September 1st. In the event that the Index shall cease to be published, then the successor or most nearly comparable index shall be used.

III. TERM AND TERMINATION

Section 4.01 of the Contract is amended to read:

This contract shall commence on September 1, 2006 and shall continue through August 31, 2011. This contract may be extended by mutual written agreement of both parties.

IV. NOTICES

Section 5.01 of the Contract is amended to read:

The addresses where notices shall be sent are as follows:

Cabrillo College 6500 Soquel Drive Aptos, CA 95003

Attention: Victoria Lewis, Vice-President Administrative Services

Santa Cruz Metropolitan Transit District 110 Vernon Street Santa Cruz, CA 95060 Attention: Leslie White, General Manager

V. EFFECTIVENESS OF CONTRACT

Except as set forth in this First Amendment to Contract, all provisions of the Contract shall remain unchanged and in full force and effect.

VI. AUTHORITY

Each party has full power and authority to enter into and perform this First Amendment to Contract, and the person signing this Amendment on behalf of each has been properly authorized and empowered to enter into this First Amendment to Contract. Each party

H:\mail\attach\Attachment A.08-13-101.doc

further acknowledges that it has read this First Amendment to Contract for Transit Services, understands it, and agrees to be bound by it.

IN WITNESS WHEREOF, the parties hereto have set their hands the day and year first written above.

SANTA CRUZ METROPOLITAN TRANSIT DISTRICT	CABRILLO COLLEGE
BY:	_ BY: Victoria Lewis Vice-President Administrative Services
Approved as to form:	Approved as to form:
Margaret Gallagher District Counsel	Cabrillo College Counsel