REVISED

SANTA CRUZ METROPOLITAN TRANSIT DISTRICT

BOARD OF DIRECTORS REGULAR MEETING AGENDA MAY 8, 2009 (Second Friday of Each Month) *SCMTD ENCINAL CONFERENCE ROOM* *370 ENCINAL STREET, SUITE 100* SANTA CRUZ, CALIFORNIA 9:00 a.m. – 11:00 a.m.

THE BOARD AGENDA PACKET CAN BE FOUND ONLINE AT <u>WWW.SCMTD.COM</u> OR AT METRO'S ADMINISTRATIVE OFFICES LOCATED AT 370 ENCINAL STREET, SUITE 100, SANTA CRUZ, CA

NOTE: THE BOARD CHAIR MAY TAKE ITEMS OUT OF ORDER

SECTION I: OPEN SESSION - 9:00 a.m.

- 1. ROLL CALL
- 2. ORAL AND WRITTEN COMMUNICATION TO THE BOARD OF DIRECTORS
 - a. None
- 3. LABOR ORGANIZATION COMMUNICATIONS
- 4. ADDITIONAL DOCUMENTATION TO SUPPORT EXISTING AGENDA ITEMS

CONSENT AGENDA

- 5-1. ACCEPT AND FILE PRELIMINARILY APPROVED CLAIMS FOR THE MONTH OF APRIL 2009
- 5-2. ACCEPT AND FILE MONTHLY BUDGET STATUS REPORT FOR MARCH 2009
- 5-3. CONSIDERATION OF TORT CLAIMS: None
- 5-4. ACCEPT AND FILE THE METRO ADVISORY COMMITTEE (MAC) AGENDA FOR MAY 20, 2009 AND MINUTES OF MARCH 18, 2009
- 5-5. ACCEPT AND FILE PARACRUZ OPERATIONS STATUS REPORT FOR THE MONTH OF FEBRUARY 2009
- 5-6. ACCEPT AND FILE HIGHWAY 17 STATUS REPORT FOR MARCH 2009
- 5-7. ACCEPT AND FILE MARCH 2009 RIDERSHIP REPORT

Regular Board Meeting Agenda

May 8, 2009 Page 2

REVISED

- 5-8. ACCEPT AND FILE UNIVERSITY OF CALIFORNIA, SANTA CRUZ SERVICE UPDATE FOR THE MONTH OF MARCH 2009
- 5-9. ACCEPT AND FILE UNIVERSITY OF CALIFORNIA, SANTA CRUZ WINTER QUARTER SERVICE UPDATE
- 5-10. CONSIDERATION OF THE FINANCIAL IMPACT OF LOST REVENUE BY THE REDUCTION OF STUDENT FARE RATES
- 5-11. CONSIDERATION OF AUTHORIZING THE GENERAL MANAGER TO EXECUTE A CONTRACT EXTENSION WITH PAT PIRAS CONSULTING FOR REVIEW OF THE ADA PATRANSIT ELIGIBILITY PROCESS THROUGH AUGUST 31, 2009

REGULAR AGENDA

- 6. PRESENTATION OF EMPLOYEE LONGEVITY AWARDS Presented by: Chair Bustichi THIS PRESENTATION WILL TAKE PLACE AT THE MAY 22, 2009 BOARD MEETING
- 7. PUBLIC HEARING: CONSIDERATION OF ADOPTING A RESOLUTION AUTHORIZING AN APPLICATION TO CALTRANS FOR FUNDING FROM THE AMERICAN RECOVERY AND REINVESTMENT ACT OF 2009 (ARRA) TO PURCHASE A SMARTCARD SYSTEM (FAREBOX) FOR THE SANTA CRUZ METROPOLITAN TRANSIT DISTRICT Presented by: Angela Aitken, Finance Manager PUBLIC HEARING WILL TAKE PLACE AT THE MAY 22, 2009 BOARD MEETING
- 8. CONSIDERATION OF APPOINTING AN ALTERNATE TO THE SANTA CRUZ COUNTY REGIONAL TRANSPORTATION COMMISSION TO REPLACE DALE SKILLICORN Presented by: Leslie R. White, General Manager
- 9. CONSIDERATION OF THE APPOINTMENT OF THE CONSTRUCTION REVIEW COMMITTEE OF THE BOARD OF DIRECTORS OF THE SANTA CRUZ METROPOLITAN TRANSIT DISTRICT Presented by: Leslie R. White, General Manager
- 10. CONSIDERATION OF PROVIDING COMMENTS TO STAFF AND CONSULTANTS REGARDING THE PROPOSED METRO WEBSITE DESIGN Presented By: Harlan Glatt, Senior Database Administrator ACTION REQUESTED AT THE MAY 8, 2009 BOARD MEETING
- 11. ORAL ANNOUNCEMENT: NOTIFICATION OF MEETING LOCATION FOR MAY 22, 2009 – CAPITOLA CITY COUNCIL CHAMBERS, 420 CAPITOLA AVE, CAPITOLA Presented by: Vice Chair Pirie <u>ACTION REQUESTED AT THE MAY 8, 2009 BOARD MEETING</u>

Regular Board Meeting Agenda

May 8, 2009 Page 3

REVISED

- 12. REVIEW OF ITEMS TO BE DISCUSSED IN CLOSED SESSION: District Counsel
- 13. ORAL AND WRITTEN COMMUNICATIONS REGARDING CLOSED SESSION

SECTION II: CLOSED SESSION

- 1. CONFERENCE WITH LEGAL COUNSEL EXISTING LITIGATION (Pursuant to Government Code Section 54956.9)
 - a. Name of Case: Claim of Macerich Partnership, L.P.
 - b. Name of Case: Mary & Joseph Bell vs. Santa Cruz Metropolitan Transit District

SECTION III: RECONVENE TO OPEN SESSION

14. REPORT OF CLOSED SESSION

ADJOURN

NOTICE TO PUBLIC

Members of the public may address the Board of Directors on a topic not on the agenda but within the jurisdiction of the Board of Directors or on the consent agenda by approaching the Board during consideration of Agenda Item #2 "Oral and Written Communications", under Section I. Presentations will be limited in time in accordance with District Resolution 69-2-1.

When addressing the Board, the individual may, but is not required to, provide his/her name and address in an audible tone for the record.

Members of the public may address the Board of Directors on a topic on the agenda by approaching the Board immediately after presentation of the staff report but before the Board of Directors' deliberation on the topic to be addressed. Presentations will be limited in time in accordance with District Resolution 69-2-1.

The Santa Cruz Metropolitan Transit District does not discriminate on the basis of disability. The Encinal Conference Room is located in an accessible facility. Any person who requires an accommodation or an auxiliary aid or service to participate in the meeting, please contact Cindi Thomas at 831-426-6080 as soon as possible in advance of the Board of Directors meeting. Hearing impaired individuals should call 711 for assistance in contacting METRO regarding special requirements to participate in the Board meeting.

SANTA CRUZ METROPOLITAN TRANSIT DISTRICT CHECK JOURNAL DETAIL BY CHECK NUMBER ALL CHECKS FOR ACCOUNTS PAYABLE

NUMBER DATE NAME TYPE NUMBER DESCRIPTION AMOUNT 22345 04/06/09 1.9 6.03 001193 AA GLASS SHOP 7 26310 REPAIDS/NAIMEDANCE 56.03 22345 04/06/09 1.9 0.00 1.9 7 26310 REPAIDS/NAIMEDANCE 56.00 22345 04/06/09 1.0 0.01 ASSCHART CNULVEE 26370 APE LTD INS 1.0<	CHECK NUMBER	CHECK DATE	CHECK VENDOR AMOUNT	VENDOR NAME	VENDOR TYPE	TRANS. NUMBER	TRANSACTION DESCRIPTION	TRANSACTION COMMENT AMOUNT
32333 04/06/09 55.03 001193 AA GLASS SUOP 7 26310 BEFALRS/ARLTVERAURUE 55.03 32345 04/06/09 15.63 001193 AA GLASS SUOP 26317 NARL MAINTERS/ARLTVERAURUE 55.03 32345 04/06/09 15.01 00 5117 ANDERSON, NORMA J. 26317 NARL MAINTERS/ARLTVERAURUE 55.03 32345 04/06/09 15.01 00 511 ANSIT 26317 NARL MAINTERSON, NORMA J. 26317 NARL MAINTERSON, NORMA J. 32345 04/06/09 152.01 02189 BIS & EQUIPMENT 26307 NARL MAINTERSON, NORMA J. 26307 NEW YERL RATIS 51.88 51.88 32345 04/06/09 125.07 CITY OF SCOTTS VALLEY 26307 NARTS 1115-1/15 KINGS V.D. 55.77 32373 04/06/09 121.04 00 10113 CLARKE, SUSAN 7 26336 31/15 LONOFLT 7,822.50 32373 04/06/09 184.00 367 CORFCO 26327 1115-1/15 KINGS V.D. 7,94 32373 04/06/09 184.00 367 CORFCO 26327 1100 ANDOFLT 7,83 32373 04/06/09 37,037.08 800 DELTA DENTL FLAN <td></td> <td></td> <td></td> <td></td> <td></td> <td></td> <td></td> <td></td>								
32346 04/06/09 1.976.99 328 AIRTEC SERVICE 26217 MAR MARINT/ARPAIRS 1.976.99 32365 04/06/09 18.00.40 941 ASSUGATION, NORMA J. 26322 223 PT COUPONS 59.00 32365 04/06/09 63.164 001 ATT 26337 34PE IDT LIN 69.00 32365 04/06/09 612.31 002189 BIS & EQUIPRENT 26368 REW THE PARTS 1.6.6.9 32310 04/06/09 125.00 DOLL13 CLARKS, SUSAN 7 26224 EX BUS ANNON/ARCHARTS 1.8.7.0 32310 04/06/09 125.00 DOLL13 CLARKS, SUSAN 7 26224 EX BUS ANNON/ARCHARTS 1.8.7.0 32313 04/06/09 184.00 367 COMMUNITY TELEVISION OF 26633 CLARMING SUPPLIES 3.7.5.9 32317 04/06/09 37.037.08 800 DELTA DENTAL PLAN 26237 MIA ING/ARCHARTS 1.8.7.03 32317 04/06/09 3.633.44 DELTA DENTAL PLAN 26311 APR LIFLAND	32363	04/06/09	56.03 001193	AA GLASS SHOP	7	26310	REPAIRS/MAINTENANCE	56.03
32356 04/06/09 69.00 T187 ANDERSON, NORMA J. 26322 23 PT COUPONS 69.00 32367 04/06/09 830.64 001 ATST 26372 APP LTD INB GOLF 772.75 32358 04/06/09 122.31 001189 RTST 20378 04/06/09 152.61 772.75 32358 04/06/09 122.40 002189 RTS 20378 04/06/09 125.00 125.62 6201718 722.75 32370 04/06/09 125.00 001113 CLEAN STRAND 26017 RTTST 26373 11/15-1/15 KINSS VLG 55.77 621 32370 04/06/09 125.00 001113 CLEAN STRAND 7 26224 EXT BUS ANNOUNADDT 125.00 32370 04/06/09 51.73 637 CORT PAPER & SUPPLY INC. 26238 31/1 LIG/FLT 6.263.21 32370 04/06/09 14.63 002063 CORT PAPER & SUPPLY INC. 26234 CLEAN STRAND 7 7.04 32376 04/06/09 561.31 085 DIXON & SON TIRE, INC. 26374 HADD PROCESS/0255 7.59 32380 04/06/09 561.31 085	32364	04/06/09	1,976.99 382	AIRTEC SERVICE		26217	MAR MAINT/REPAIRS	1,976.99
32366 04/05/09 16.109.40 41 ASUBANT EMPLOYEE EMMETTS 26370 APR LTD INS 16.109.40 32367 04/05/09 612.211 002169 BUS & EQUIPMENT 26379 REP LTD INS 16.109.40 32370 04/05/09 125.69 0020393 BUS & EQUIPMENT 26379 RED PROMES/COLFYMB 57.81 32370 04/05/09 125.00 0020393 ECUIPMENT 26370 11/15-1/15 KINGS VLG 55.77 32371 04/05/09 125.00 00113 CLEAM ENERGY 26355 3/14 LMC/FLT 6.263.21 32373 04/05/09 134.00 0103 COAST PAPER A SUPERY INC. 26355 1/19 LMC/FLT 6.263.21 32373 04/05/09 134.00 02063 COAST PAPER A SUPERY INC. 26372 1/14 LMC/FLT 6.263.21 32373 04/05/09 134.00 02065 COAST PAPER A SUPERY INC. 26372 1/10 LMC/FLT 6.263.21 32373 04/05/09 37.037.08 002063 COAST PAPER A SUPERY INC. 26372 1/10 LMC/FLT 6.263.21 32370 04/05/09 361.11 UMC MUS AND THALE, T	32365	04/06/09	69.00 T187	ANDERSON, NORMA J.		26322	23 PT COUPONS	69.00
32350 04/06/09 630.64 001 ATXT 26313 MAR PHONES/C38 GOLF 772.76 32369 04/06/09 612.31 002189 BUS & EQUIPMENT 26367 FEB PHONES/C38 FORM 57.48 32389 04/06/09 15.67 07037 CEA COT SCOTTS VALLEY 26268 REV VEN PARES 612.31 32370 04/06/09 15.67 CEA CEA 26357 04104107 05.077 32371 04/06/09 125.00 031113 CLARKE, SISAN 7 26224 EXT BUS ANNOWADELT 7.2.76 32373 04/06/09 87.89 075 CORST FAPER & SUPPLY INC. 26335 3/19 LNO/FLT 7.232.50 32374 04/06/09 14.63 0307 CORST FAPER & SUPPLY INC. 26337 14007LT 7.222.50 32375 04/06/09 14.63 0307 CORST FAPER & SUPPLY INC. 26327 FHOTO PROCES/CSE 7.59 32375 04/06/09 561.91 CORST FAPER & SUPPLY INC. 26327 FHOTO PROCES/CSE 7.59	32366	04/06/09	18,109.40 941	ASSURANT EMPLOYEE BENEFITS		26370	APR LTD INS	18,109.40
32366 04/06/09 612.31 002189 BUS & EQUIENENT 26379 FEB FUNRES/GOLF/MB 57.68 32365 04/06/09 126.69 002898 CEB CEB 26167 CA TORT 09 UPDATE 126.69 32370 04/06/09 12.51.70 CEBAN SURERY 26167 CA TORT 09 UPDATE 126.69 32371 04/06/09 12.51.00 01113 CLANKE, SUBAN 7 26257 EN BOS ANDINA ADDIT 7.231.73 32373 04/06/09 12.41.74.40 01124 CLANKE, SUBAN 7 26365 3/17 LNG/FLT 7.225.70 32373 04/06/09 18.40.00 367 COMMUNITY TELEVISION OF 26362 TV COVERAGE 2/27 184.00 32375 04/06/09 14.63 002063 CONTO 26227 PHOTO PROCESS/OFS 7.04 32375 04/06/09 37.037.08 000 DELTA DENTAL FLEN 26317 ARE DUTLES 37.037.03 37.037.03 30.337.037.03 30.337.037.03 30.337.037.03 30.337.037.03 30.337.037.03 30.337.037.03 30.337.037.03 30.337.037.03 30.337.037.03 30.337.037.03 30.37.037.03 <td< td=""><td>32367</td><td>04/06/09</td><td>830.64 001</td><td>AT&T</td><td></td><td>26313</td><td>MAR PHONES/138 GOLF</td><td>772.76</td></td<>	32367	04/06/09	830.64 001	AT&T		26313	MAR PHONES/138 GOLF	772.76
32368 04/06/09 612.31 002189 BUS & EQUINNENT 26268 REV VEL PARTS 612.31 32370 04/06/09 126.69 020896 CFB 2616 CATTOR 09 UPENTE 126.69 32370 04/06/09 12.00 01113 CLEANE, SUBAR 7 26239 3/14 HATSS 55.77 32370 04/06/09 12.417.44 00113 CLEANE, SUBAR 7 26239 3/14 HATSS 55.77 32370 04/06/09 18.400 0367 COMMUNITY TELEVISION OF 26327 3/14 HAGENTRES 7.031.73 32370 04/06/09 14.63 002063 COSTCO 26226 PHOTO PROCESS/OFS 7.04 32376 04/06/09 37.037.06 800 DELTA DENTAL PLAN 26371 ARR DENTAL 37.037.08 301.37 304.06 301.37 301.4106.07 26327 PHOTO PROCESS/OFS 7.04 32370 04/06/09 3.603.44 001.45 HARR PROC 26317 HEADMAYS/HITC 3.3						26379	FEB PHONES/GOLF/MB	57.88
32326 04/06/09 126.69 002898 CEB 22167 CATORT 09 UPDATE 126.69 32310 04/06/09 125.00 001113 CLARKE, SUSAN 7 26224 EXT BUS ANNON/AUDIT 125.00 32310 04/06/09 125.00 001124 CLARKE, SUSAN 7 26224 EXT BUS ANNON/AUDIT 125.00 32370 04/06/09 12.60 001124 CLARKE, SUSAN 7 26224 EXT BUS ANNON/AUDIT 125.00 322370 04/06/09 18.00 307 COART PAREE & SUPELY INC. 26365 3/19 IMG/ELT 7.227.50 32375 04/06/09 18.00 0517 CONTON THEN IT TELEVISION OF 262.72 FWOTO PROCESS/OPS 7.53 32376 04/06/09 5.131 085 DIXON & SON THEE, INC. 26347 MAR THESS & TUESS 561.91 32370 04/06/09 6.144.85 OILTA DENTAL PLAN 2617 TEMPAC W/Z 7.22 32380 04/06/09 6.144.85 DIXON & SON THEE, INC. 26347 TEADAWAIS/MIC 6.148.85 32380 04/06/09 24.66 215 INO OFFICE SOLUTIONS 26347	32368	04/06/09	612.31 002189	BUS & EQUIPMENT		26268	REV VEH PARTS	612.31
32370 04/06/09 15.77 667 CITY OF SCOTTS VALLEY 26390 11/15-1/15 KINSS VLG 55.77 32371 04/06/09 125.00 001113 CLARKE, SUSAN 7 26224 EXT BIG ANNOVADET 125.00 32372 04/06/09 21.417.44 001124 CLARKE, SUSAN 7 26237 3/14 LMO/FLT 7.231.73 32373 04/06/09 14.63 002063 COMMUNITY TELEVISION OF 2636 7/14 LMO/FLT 7.83 32373 04/06/09 14.63 002063 COMMUNITY TELEVISION OF 2636 7/14 COMECALE 2/27 184.00 32375 04/06/09 37.037.08 900 DELTA DITAL FLAIN 26317 APR DENTAL 37.037.08 7.93 32375 04/06/09 9.00.00 32.55 EXPRESS EMPLOYMENT PROS 26317 TEMP/FAC W/S 3/22 990.00 32375 04/06/09 9.3.33.44 001745 HARTFORD LITE AND ACCIDENT INS 26317 TEMP/FAC W/S 3/22 990.00 32380 04/06/09 <td>32369</td> <td>04/06/09</td> <td>126.69 002898</td> <td>CEB</td> <td></td> <td>26167</td> <td>CA TORT 09 UPDATE</td> <td>126.69</td>	32369	04/06/09	126.69 002898	CEB		26167	CA TORT 09 UPDATE	126.69
32371 04/06/09 125.00 001113 CLARKE, SUSAN 7 2624 EXT BUS ANNOW/ADDIT 125.00 32372 04/06/09 21,417.44 001124 CLEAN ELERGY 26355 3/19 LNO/FLT 6.2631.21 32373 04/06/09 87.89 075 COAST PAPER & SUPPLY INC. 26216 26236 CLEANING SUPPLIES 87.83 32374 04/06/09 184.00 367.00 COAST PAPER & SUPPLY INC. 26237 174 COVERAGE 2/125 7.53 32375 04/06/09 14.63 002063 COSTCO 26237 HOTO PROCESS/075 7.53 32376 04/06/09 51.91 085 DIKON 5 SON TIEL, INC. 26237 HOTO PROCESS/075 7.53 32370 04/06/09 5,63.44 DIKON 5 SON TIEL, INC. 2637 HOTO PROCESS/075 7.53 32330 04/06/09 5,63.44 DOITA DENTAL PLAN 26317 TEMP/FAC W/S 3/22 90.00 32330 04/06/09 228.57 166 HOSE SHOP, THE 26107 REPARS/MAINTENANCE 2.36 32380 04/06/09 20.4.66 15 </td <td>32370</td> <td>04/06/09</td> <td>55.77 667</td> <td>CITY OF SCOTTS VALLEY</td> <td></td> <td>26309</td> <td>11/15-1/15 KINGS VLG</td> <td>55.77</td>	32370	04/06/09	55.77 667	CITY OF SCOTTS VALLEY		26309	11/15-1/15 KINGS VLG	55.77
32372 04/06/09 21,417.44 001124 CLEAN ENERGY 26257 3/14 ING/FLT 7,231.73 32373 04/06/09 B7.89 075 COAST PAPER & SUPPLY INC. 26385 3/17 ING/FLT 7,232.50 32373 04/06/09 184.00 367 COMMUNITY TELEVISION OF 26326 2/17 184.00 32375 04/06/09 184.00 02063 COSTCO 26226 PHOTO PROCESS/OPS 7.04 32375 04/06/09 37,037.08 800 DELTA DENTAL PLAN 26371 APR DENTAL 37.037.68 32375 04/06/09 51.91 985 DIXON & SON THE, INC. 26217 PHOTO PROCESS/OPS 7.04 32370 04/06/09 51.91 985 DIXON & SON THE, INC. 26371 APR DENTAL 37.037.68 32370 04/06/09 51.91 985 DIXON & SON THE, INC. 26371 APR DENTAL 37.63.44 32380 04/06/09 261.57 166 HORE PROPER DENTS 26170 REPAIRS/MAINTENANCE 23.92 32384 04/06/09 223.57 166 HORF THE SOLUTIONS 26302 26160 2/19.57 25.965.00 32385 04/06/09 233.86 039 KINK	32371	04/06/09	125.00 001113	CLARKE, SUSAN	7	26224	EXT BUS ANNOUN/AUDIT	125.00
22373 04/06/09 87.89 075 COAST PAPER & SUPPLY INC. 26385 3/17 LIG/FLT 7.922.50 32374 04/06/09 184.00 367 COMMINITY TELEVISION OF 26362 YT COVERAGE 2/27 184.00 32375 04/06/09 14.63 002063 COSTCO 26226 PHOTO PROCESS/OPS 7.04 32376 04/06/09 37.037.06 800 DELTA DENTAL PLAN 26217 HAWA TIRES & TUBES 561.91 32376 04/06/09 561.91 DIXON & SON TIRE, INC. 26247 HAWA TIRES & TUBES 561.91 32375 04/06/09 3.633.44 001745 HARTORD LIFE AND ACCIDENT INS 26347 HEADMARS/MATTELMANCE 23.61.91 32380 04/06/09 204.66 215 TKON OFFICE SOLUTIONS 26347 REPAIRS/MAINTELANNCE 23.90 32380 04/06/09 28.386 039 KINKO'S INC. 26267 CONSTROT SVES/MB 21.96 32385 04/06/09 23.86 039 KINKO'S INC. 26237 CONSTROT SVE	32372	04/06/09	21,417.44 001124	CLEAN ENERGY		26257	3/14 LNG/FLT	7,231.73
32373 04/06/09 87.89 075 COAST PAPER & SUPPLY INC. 26336 3/17 LNO/FLT 7,922.80 32373 04/06/09 184.00 367 COMMUNITY TELEVISION OF 26342 TU COVERAGE 2/27 184.00 32375 04/06/09 184.00 367 COMMUNITY TELEVISION OF 26326 TV COVERAGE 2/27 184.00 32375 04/06/09 37,037.08 800 DELTA DENTAL PLAN 26371 ARC DECESS/OPS 7.59 32375 04/06/09 561.91 085 DIXON & SON TIRE, INC. 2674 MR TIRES & TUBES 561.91 32379 04/06/09 561.91 085 DIXON & SON TIRE, INC. 2674 MR TIRES & TUBES 561.91 32378 04/06/09 5,63.44 01145 HAFTORE PRESS INC 26312 APP LIFE/ADD NS 6,33.44 32380 04/06/09 228.57 166 HOR OFFICE SOLUTIONS 26360 2/19-3/18 MAINT/ADM 204.66 32384 04/06/09 233.66 039 KINKO'S INC. 26227 CONSTRUCT SVCS/MB 24.19.83 32385 04/06/09 233.66 039 KINKO'S INC. 26342 CONSTRUCT SVCS/MB 24.19.83 32385 04/06/09 233.66 039 </td <td></td> <td></td> <td></td> <td></td> <td></td> <td>26385</td> <td>3/19 LNG/FLT</td> <td>6,263.21</td>						26385	3/19 LNG/FLT	6,263.21
32373 04/06/09 87.89 075 COAST PAPER & SUPPLY INC. 26234 CLEANING SUPPLIES 87.89 32374 04/06/09 14.63 002063 COMMUNITY TLEVISION OF 26326 PHOTO PROCESS/OPS 7.64 32375 04/06/09 37,037.08 800 DELTA DENTAL PLAN 26371 APR DENTAL 37,037.08 37,037.08 800 DELTA DENTAL PLAN 26371 APR DENTAL 37,037.08 37,037.08 37,037.08 37,037.08 37,037.08 37,037.08 37,037.08 37,037.08 37,037.08 37,037.08 37,037.08 37,037.08 37,037.08 37,037.08 37,037.08 37,037.08 37,037.08 37,037.08 32370 47/06/09 6,148.85 561.91 37,037.08 32370 47/06/09 3,633.44 001745 HARKS PRESS INC 26347 APR LIFE/ADD INS 3,633.44 001745 HARTYRKE PRESS INC 26342 APR LIFE/ADA INS 3,633.44 001261 JC HARTYRC ADD INS 26342 APR LIFE/ADA INS 26343 204.06 3,36 3,36 32380 04/06/09 204.66 215 IKON OFFICE SOLUTIONS 26360						26386	3/17 LNG/FLT	7,922.50
32374 04/06/09 184.00 367 COMMUNITY TELEVISION OF 26362 TV COVERAGE 2/27 184.00 32375 04/06/09 14.63 002063 COSTCO 26227 PHOTO PROCESS/OPS 7.59 32375 04/06/09 37,037.08 800 DELTA DENTAL PLAN 26371 APR DENTAL 37,037.08 32375 04/06/09 561.91 055 DIXON \$ SON TIRE, INC. 26274 MAR TIRES 4 TUBES 561.91 32375 04/06/09 561.44 001745 DIXON \$ SON TIRE, INC. 26377 TEMP/AC W/2 3/22 990.00 32370 04/06/09 5.633.44 001745 HARTFORD LIFE AND ACCIDENT INS 26371 REPAIRS/MAINTENANCE 3.633.44 32380 04/06/09 224.66 215 IXON OFFICE SOLUTIONS 26362 CONSTRUCT SVCS/MB 2.419.83 32380 04/06/09 28,384.83 001254 JOS. J. ALBANESE, INC. 26328 CONSTRUCT SVCS/MB 2.419.83 32380 04/06/09 291.96 002240 KLEEN-RITE PRESSURE MASHERS 7 26341 OUT RE COUPANC 291.96 32388 04/06/09 339.84 041 MINSTON UNIFORM 26373 DWY FEES	32373	04/06/09	87.89 075	COAST PAPER & SUPPLY INC.		26234	CLEANING SUPPLIES	87.89
32375 04/06/09 14.63 002063 COSTCO 26226 PHOTO PROCESS/OPS 7.04 32376 04/06/09 37,037.08 800 DELTA DENTAL PLAN 26371 APR DENTAL 37,037.08 32377 04/06/09 561.91 085 DIXON & SON TIRE, INC. 26371 APR DENTAL 37,037.08 32377 04/06/09 561.91 085 DIXON & SON TIRE, INC. 26317 TEMP/FAC W/E 3/22 990.00 32379 04/06/09 5,613.85 01158 FRICKE PARKS PRESS INC 26317 TEMP/FAC W/E 3/22 990.00 32380 04/06/09 3,633.44 001745 HARTFORD LIFE AND ACCIDENT INS 26372 APR LIFE/ADSD INS 3,633.44 32381 04/06/09 204.66 215 IKON OFFICE SOLUTIONS 26360 2/19-3/18 MAINTENANCE 3.36 32385 04/06/09 28,384.83 001254 JC. HEATING & 26327 CONSTRUCT SVCS/ME 25,965.00 32385 04/06/09 231.96 032240 KINKO'S INC. 26327 CONSTRUCT SVCS/ME 2,419.83 32385 04/06/09 231.96 032400 KINKO'S INC. 26331 DUT PR EQUIP/MICT	32374	04/06/09	184.00 367	COMMUNITY TELEVISION OF		26362	TV COVERAGE 2/27	184.00
32376 04/06/09 37,037.08 800 DELTA DENTAL PLAN 26227 PHOTO PROCESS/OFS 7,53 32377 04/06/09 561.91 085 DIKON & SON TIRE, INC. 26274 MAR TIRES & TUBES 561.91 32378 04/06/09 6,148.65 001158 FRICKE PARKS PRESS INC 26347 TEMP/FAC W/S 3/22 990.00 32380 04/06/09 268.57 166 HOSE SHOP, THE 26170 REPAIRS/MAINTENANCE 3.36 32382 04/06/09 204.66 215 IKON OFFICE SOLUTIONS 26342 REPAIRS/MAINTENANCE 201.29 32382 04/06/09 204.384.93 001261 JC HEATING 6 226266 REMOVE WALL FURNACE 650.00 32385 04/06/09 28.384.93 001241 JOS. J. ALBANESE, INC. 26327 CONSTRUCT SVCS/MB 2.419.83 32385 04/06/09 291.96 002240 KLEEN-RITE PRESSURE WASHERS 7 26331 ORT REQUIP/MIC 291.96 32386 04/06/09 339.84 041 MANAGED HEALTH NETWORK<	32375	04/06/09	14.63 002063	COSTCO		26226	PHOTO PROCESS/OPS	7.04
32376 04/06/09 37,037.08 800 DELTA DENTAL PLAN 26371 APR DENTAL 37,037.08 32377 04/06/09 561.91 085 DIXON & SON TIRE, INC. 26371 TEMP/FAC W/E 3/22 990.00 32377 04/06/09 9.61.48.85 00115E FRICKE PARKS PRESS INC 26371 TEMP/FAC W/E 3/22 990.00 32378 04/06/09 3.633.44 001745 HARTFORD LIFE AND ACCIDENT INS 26372 APR LIFE/ADAD INS 3.633.44 32381 04/06/09 204.66 215 HON OFFICE SOLUTIONS 26360 2/19-3/18 NAINT/ADM 204.66 32382 04/06/09 204.66 215 ICON OFFICE SOLUTIONS 26360 2/19-3/18 NAINT/ADM 204.66 32385 04/06/09 28,384.83 001254 JOS. J. ALBANESE, INC. 26327 CONSTRUCT SVCS/MB 2.5,965.00 32385 04/06/09 233.86 039 KINKO'S INC. 26373 DAV FEES 75.00 32386 04/06/09 233.86 039 KINKO'S INC. 26373 DAV FEES 75.00 32386 04/06/09 339.84 041 MARGED HEALTH NETWORK 26373 DAV FEES 75.00 32389 04/06/09 339.84 041 MINGSION UNIFORM 26368 PEE UNIF/LAUNDRY/FLT 49.2						26227	PHOTO PROCESS/OPS	7.59
32377 04/06/09 561.91 085 DIXON & SON TIRE, INC. 26274 MAR TIRES & TUBES 561.91 32378 04/06/09 990.00 432 EXPRESS EMPLOYMENT PROS 26317 TEMP/FAC WE 3/22 990.00 32378 04/06/09 3,63.44 001745 HARTTORD LIFE AND ACLIDENT INS 26317 TEMP/FAC WE 3/22 990.00 32380 04/06/09 3,63.44 001745 HARTTORD LIFE AND ACLIDENT INS 26317 TEMP/FAC WE 3/22 990.00 32381 04/06/09 268.57 166 HOSE SHOP, THE 26170 REPAIRS/MAINTENANCE 23.92 32382 04/06/09 204.66 215 IKON OFFICE SOLUTIONS 26360 2/19-3/18 MAINTENANCE 23.92 32385 04/06/09 28,384.83 001254 JOS. J. ALBANESE, INC. 26328 CONSTRUCT SVCS/MB 2.419.83 32386 04/06/09 233.66 039 KINKO'S INC. 26323 26337 DUT FRE DUIF/MIC 291.96 32386 04/06/09 231.96 002240 KLEEN-RIT	32376	04/06/09	37,037.08 800	DELTA DENTAL PLAN		26371	APR DENTAL	37,037.08
32378 04/06/09 990.00 432 EXPRESS EMPLOYMENT PROS 26317 TEMP/FAC W/E 3/22 990.00 32379 04/06/09 3,633.44 001745 HARTFORD LIFE AND ACCIDENT INS 26347 HEADWARS/MIC 6,148.85 32380 04/06/09 3,633.44 001745 HARTFORD LIFE AND ACCIDENT INS 26372 APR LIFE/ADD INS 3,633.44 32380 04/06/09 226.57 166 HOSE SHOP, THE 26170 REPAIRS/MAINTENANCE 23.36 32382 04/06/09 204.66 215 IKON OFFICE SOLUTIONS 26360 2/19-3/18 MAINTENANCE 204.66 32383 04/06/09 28,384.03 001261 JC HEATING & 26237 CONSTRUCT SVCS/MB 2,965.00 32385 04/06/09 233.86 039 KINKO'S INC. 26237 CONSTRUCT SVCS/MB 2,419.33 32386 04/06/09 251.96 002240 KLEEN-RITE PRESSURE WASHERS 7 26313 DUT FRE DUTP/TC 291.96 32386 04/06/09 339.84	32377	04/06/09	561.91 085	DIXON & SON TIRE, INC.		26274	MAR TIRES & TUBES	561.91
32379 04/06/09 6,148.85 001158 FRICKE PARKS PRESS INC 26347 HEADWAYS/MTC 6,148.85 32380 04/06/09 228.57 166 HOSE SHOP, THE 26372 APR LIFE/ADSD INS 3,633.44 32380 04/06/09 228.57 166 HOSE SHOP, THE 26372 APR LIFE/ADSD INS 3,633.44 32380 04/06/09 204.66 215 IKON OFFICE SOLUTIONS 26342 REPAIRS/MAINTENANCE 201.29 32382 04/06/09 28,384.83 001254 JOS. J. ALBANESE, INC. 26322 CONSTRUCT SVCS/MB 25,965.00 32385 04/06/09 233.86 039 KINKO'S INC. 26328 CONSTRUCT SVCS/MB 2,419.83 32380 04/06/09 291.96 002240 KLEEN-RITE PRESSURE MASHERS 7 26310 OUT RF EQUIP/MTC 291.96 32380 04/06/09 339.84 041 MINSION UNIFORM 26116 UNIF/LAUNDRY/FLT 291.96 32380 04/06/09 339.84 041 MISSION UNIFORM 26117 UNIF/LAUNDRY/FLT 149.28 32390 04/06/09 <td< td=""><td>32378</td><td>04/06/09</td><td>990.00 432</td><td>EXPRESS EMPLOYMENT PROS</td><td></td><td>26317</td><td>TEMP/FAC W/E 3/22</td><td>990.00</td></td<>	32378	04/06/09	990.00 432	EXPRESS EMPLOYMENT PROS		26317	TEMP/FAC W/E 3/22	990.00
32380 04/06/09 3,633.44 001745 HARTFORD LIFE AND ACCIDENT INS 26372 APR LIFE/ADAD INS 3,633.44 32381 04/06/09 228.57 166 HOSE SHOP, THE 26170 REPAIRS/MAINTENANCE 23.92 32382 04/06/09 204.66 215 IKON OFFICE SOLUTIONS 26360 2/19-3/18 MAINT/ADM 204.66 32384 04/06/09 28,384.83 001264 JOS. J. ALBANESE, INC. 26326 CONSTRUCT SVCS/ME 25,965.00 32385 04/06/09 233.86 039 KINKO'S INC. 26327 CONSTRUCT SVCS/ME 2,965.00 32386 04/06/09 231.86 039 KINKO'S INC. 26328 CONSTRUCT SVCS/ME 2,965.00 32386 04/06/09 291.96 002240 KLEEN-RITE PRESSURE WASHERS 7 26331 OUT RPE CQUE/MTC 291.96 32386 04/06/09 339.84 041 MISSION UNIFORM 26161 UNIF/LAUNDRY/FLT 149.28 32389 04/06/09 100.00 905 MONTEREY SALINAS TRANSIT 26378 DAV FEES 75.00 32390 04/06/09 100.00 905 MONTEREY SALINAS TRANSIT 26378 HART LIPE/ADNDRY/FLT 1	32379	04/06/09	6,148.85 001158	FRICKE PARKS PRESS INC		26347	HEADWAYS/MTC	6,148.85
32381 04/06/09 228.57 166 HOSE SHOP, THE 26170 REPAIRS/MAINTENANCE 3.36 32382 04/06/09 204.66 215 IKON OFFICE SOLUTIONS 26342 REPAIRS/MAINTENANCE 201.29 32382 04/06/09 850.00 001261 JC HEATING & 26326 2/19-3/18 MAINT/ADM 204.66 32384 04/06/09 28,384.83 001254 JC. HEATING & 26327 CONSTRUCT SVCS/MB 25,965.00 32385 04/06/09 233.86 039 KINKO'S INC. 26327 CONSTRUCT SVCS/MB 25,965.00 32386 04/06/09 291.96 002240 KLEEN-RITE PRESSURE WASHERS 7 26381 OUT RPR EQUIP/MTC 291.96 32388 04/06/09 75.00 E41 LOAN, SERGIO GONZALEZ 26337 DWI FEES 75.00 32389 04/06/09 832.00 001145 MANAGED HEALTH NETWORK 26320 APR EAP PREMIUM 832.00 32389 04/06/09 100.00 905 MONTEREY SALINAS TRANSIT 26317 UNIF/LAUNDRY/FLT 43.26 23290 04/06/09 100.00 905 MONTEREY SALINAS TRANSIT 26387 W/C ADMIN SVC FEE 550.02 32391 04/06/09 100.00 905 MONTEREY SALINAS TRANSIT 26387 W/C ADMIN S	32380	04/06/09	3,633.44 001745	HARTFORD LIFE AND ACCIDENT IN	IS	26372	APR LIFE/AD&D INS	3,633.44
26171 REPAIRS/MAINTENANCE 23.92 32382 04/06/09 204.66 215 IKON OFFICE SOLUTIONS 26360 2/19-3/18 MAINTENANCE 201.29 32384 04/06/09 850.00 001261 JC HEATING & 26360 2/19-3/18 MAINTENANCE 850.00 32384 04/06/09 28,384.83 001254 JOS, J. ALBANESE, INC. 26327 CONSTRUCT SVCS/MB 25,965.00 32385 04/06/09 233.86 039 KINKO'S INC. 26328 CONSTRUCT SVCS/MB 25,965.00 32386 04/06/09 251.00 602240 KLEEN-RITE PRESSURE WASHERS 7 26381 OUT RPR EQUIP/MTC 291.96 32389 04/06/09 75.00 6410 LONA, SERGIO GONZALEZ 26373 DWV FEES 75.00 32389 04/06/09 339.84 041 MISSION UNIFORM 26117 UNIF/LAUNDRY/FLT 149.28 32390 04/06/09 100.00 905 MONTEREY SALINAS TRANSIT 26378 4/6-4/9 EMP TRAINING 100.00	32381	04/06/09	228.57 166	HOSE SHOP, THE		26170	REPAIRS/MAINTENANCE	3.36
22342 04/06/09 204.66 215 IKON OFFICE SOLUTIONS 26342 REPAIRS/MAINTENANCE 201.29 32383 04/06/09 850.00 001261 JC HEATING & 26266 REMOVE WALL FURNACE 850.00 32384 04/06/09 28,384.83 001254 JOS. J. ALBANESE, INC. 26322 CONSTRUCT SVCS/MB 25.965.00 32385 04/06/09 23.386 039 KINKO'S INC. 26328 CONSTRUCT SVCS/MB 2.419.63 32386 04/06/09 291.96 002240 KLEEN-RITE PRESSURE WASHERS 7 26381 OUT RPR EQUIP/MTC 291.96 32386 04/06/09 75.00 Edito LONA, SERGIO GONZALEZ 26373 DWY FEES 75.00 32388 04/06/09 339.84 041 MISSION UNIFORM 26116 UNIF/LAUNDRY/FLT 439.28 32390 04/06/09 100.00 905 MONTEREY SALINAS TRANSIT 26378 4/6 -4/9 EMP TRAINING 100.00 32391 04/06/09 100.00 905 MONTEREY SALINAS TRANSIT 26378						26171	REPAIRS/MAINTENANCE	23.92
32382 04/06/09 204.66 215 IKON OFFICE SOLUTIONS 26360 2/19-3/18 MAINT/ADM 204.66 32383 04/06/09 28,384.83 001254 JC HAITING & 26266 REMOVE WALL FURNACE 850.00 32385 04/06/09 28,384.83 001254 JOS. J. ALBANESE, INC. 26327 CONSTRUCT SVCS/MB 2,419.83 32386 04/06/09 233.86 039 KINKO'S INC. 26328 CONSTRUCT SVCS/MB 2,419.83 32386 04/06/09 291.96 002240 KLEEN-RITE PRESSURE WASHERS 7 26310 OUT PRE EQUIP/MTC 291.96 32386 04/06/09 75.00 E410 LONA, SERGIO GONZALEZ 26373 DWY FEES 75.00 32386 04/06/09 339.84 041 MINAGED HEALTH NETWORK 26120 APR EAP PREMIUM 832.00 32390 04/06/09 100.00 905 MONTEREY SALINAS TRANSIT 26374 4/6-4/9 20.00 32390 04/06/09 100.00 905 MONTEREY SALINAS TRANSIT 26378 4/6-4/9 20.00 32390						26342	REPAIRS/MAINTENANCE	201.29
32383 04/06/09 850.00 001261 JC HEATING & 26266 REMOVE WALL FURNACE 850.00 32384 04/06/09 28,384.83 001254 JOS. J. ALBANESE, INC. 26327 CONSTRUCT SVCS/MB 25,965.00 32386 04/06/09 233.86 039 KINKO'S INC. 26327 SOLAR PANEL BROCHURE 16.70 32386 04/06/09 291.96 002240 KLEEN-RITE PRESURE WASHERS 7 26343 OUT RPR EQUIP/MTC 291.96 32389 04/06/09 75.00 e410 LONA, SERGIO GONZALEZ 26373 DMV FEES 75.00 32389 04/06/09 339.84 041 MISSION UNIFORM 26116 UNIF/LAUNDRY/FLT 149.28 32390 04/06/09 100.00 905 MONTEREY SALINAS TRANSIT 26378 4/6-4/9 EMP TRAINING 100.00 32390 04/06/09 100.00 905 MONTEREY SALINAS TRANSIT 26378 4/6-4/9 EMP TRAINING 100.00 32390 04/06/09 100.00 905 MONTEREY SALINAS TRANSIT 26378 4/6-4/9 EMP TRAINING 100.00 32392 04/06/09 100.00 905 MONTEREY SALINAS TRANSIT 26378 4/6-4/9 EMP TRAINING 100.00 32393 04/06/09 25.46 107A PROBULLD 26378 4/6	32382	04/06/09	204.66 215	IKON OFFICE SOLUTIONS		26360	2/19-3/18 MAINT/ADM	204.66
32384 04/06/09 28,384.83 001254 JOS. J. ALBANESE, INC. 26327 CONSTRUCT SVCS/MB 25,965.00 32385 04/06/09 233.86 039 KINKO'S INC. 26297 SOLAR PANEL BROCHURE 16.70 32386 04/06/09 291.96 002240 KLEEN-RITE PRESSURE WASHERS 7 26343 SPRING BLOCK SHEETS 217.16 32386 04/06/09 75.00 E410 LONA, SERGIO GONZALEZ 26373 DWV FEES 75.00 32389 04/06/09 832.00 001145 MANAGED HEALTH NETWORK 26310 DWV FEES 75.00 32389 04/06/09 339.84 041 MISSION UNIFORM 26116 UNIF/LAUNDRY/FLT 149.28 32390 04/06/09 100.00 905 MONTEREY SALINAS TRANSIT 26378 4/6-4/9 EMP TRAINING 100.00 32391 04/06/09 100.00 905 MONTEREY SALINAS TRANSIT 26378 4/6-4/9 EMP TRAINING 100.00 32393 04/06/09 25.46 107A PIED PIPER EXTERMINATORS, INC. 26387 W/C ADMIN SVC FEE 550.02 32394 04/06/09 1,137.00 623 ROSSBRO ENGINEERING LTD. 26220 PEXT CONTROL/PT 410.00 32395 04/06/09 96.55 107 SAN LORENZO LUMBER 26248	32383	04/06/09	850.00 001261	JC HEATING &		26266	REMOVE WALL FURNACE	850.00
32385 04/06/09 233.86 039 KINKO'S INC. 26328 CONSTRUCT SVCS/MB 2.44.9.83 32385 04/06/09 291.96 002240 KLEEN-RITE PRESSURE WASHERS 7 26381 OUT RPR EQUIP/MTC 291.96 02240 32387 04/06/09 75.00 E410 LONA, SERGIO GONZALEZ 26331 DUT RPR EQUIP/MTC 291.96 32388 04/06/09 832.00 001145 MANAGED HEALTH NETWORK 26320 APR EAP PREMIUM 832.00 32389 04/06/09 339.84 041 MISSION UNIFORM 26116 UNIF/LAUNDRY/FLT 149.28 232390 04/06/09 100.00 905 MONTEREY SALINAS TRANSIT 26378 4/6-4/9 ENP TRAINING 100.00 32390 04/06/09 100.00 905 OCTAGON RISK SERVICES, INC. 26378 4/6-4/9 ENP TRAINING 100.00 32392 04/06/09 410.00 481 PIED PIPER EXTERMINATORS, INC. 26329 PEST CONTROL/PT 410.00 32392 04/06/09 2.5.4	32384	04/06/09	28,384.83 001254	JOS. J. ALBANESE, INC.		26327	CONSTRUCT SVCS/MB	25,965.00
32385 04/06/09 233.86 039 KINKO'S INC. 26297 SOLAR PANEL BROCHURE 16.70 32386 04/06/09 291.96 002240 KLEEN-RITE PRESSURE WASHERS 7 26381 SPRING BLOCK SHEETS 217.16 32386 04/06/09 75.00 E410 LONA, SERGIO GONZALEZ 26373 DWY FES 75.00 32386 04/06/09 832.00 001145 MANAGED HEALTH NETWORK 26320 APR EAP PREMIUM 632.00 32389 04/06/09 339.84 041 MISSION UNIFORM 26116 UNIF/LAUNDRY/FLT 149.28 26391 UNIF/LAUNDRY/FLT 32.00 00.00 905 MONTEREY SALINAS TRANSIT 26378 4/6-4/9 EMP TRAINING 100.00 32390 04/06/09 100.00 905 MONTEREY SALINAS TRANSIT 26378 4/6-4/9 EMP TRAINING 100.00 32391 04/06/09 550.02 001080 OCTAGON RISK SERVICES, INC. 26387 W/C ADMIN SVC FEE 550.02 32392 04/06/09 410.00 481 PIED PIPER EXTERMINATORS, INC. 26387 W/C ADMIN SVC FEE 550.02 32393 04/06/09 25.46 107A PROBUILD 26083 REPAIRS/MAINTENANCE 6.34						26328	CONSTRUCT SVCS/MB	2,419.83
32386 04/06/09 291.96 002240 KLEEN-RITE PRESSURE WASHERS 7 26381 OUT RPR EQUIP/MTC 291.96 32387 04/06/09 75.00 E410 LONA, SERGIO GONZALEZ 26373 DMV FEES 75.00 32386 04/06/09 832.00 001145 MANAGED HEALTH NETWORK 26320 APR EAP PREMIUM 832.00 32389 04/06/09 339.84 041 MISSION UNIFORM 26116 UNIF/LAUNDRY/FLT 149.28 26117 UNIF/LAUNDRY/FLT 95.23 26118 UNIF/LAUNDRY/FLT 32.07 26129 04/06/09 100.00 905 MONTEREY SALINAS TRANSIT 26378 4/6-4/9 20.00 32390 04/06/09 100.00 905 MONTEREY SALINAS TRANSIT 26378 4/6-4/9 20.00 32392 04/06/09 100.00 905 MONTEREY SALINAS TRANSIT 26378 4/6-4/9 EMP TRAINING 100.00 32392 04/06/09 100.00 481 PIED PIPER EXTERMINATORS, INC. 26329 PEST COMTROL/PT 410.00 32393 04/06/09 2.5.46 107A PROBULD 26023 REPAIRS/MAINTENANCE 6.34 32395 04/06/0	32385	04/06/09	233.86 039	KINKO'S INC.		26297	SOLAR PANEL BROCHURE	16.70
32386 04/06/09 291.96 002240 KLEEN-RITE PRESSURE WASHERS / 26381 OUT RER EQUIP/MIC 291.96 32387 04/06/09 75.00 E410 LONA, SERGIO GONZALEZ 26373 DMV FEES 75.00 32389 04/06/09 339.84 041 MISSION UNIFORM 26116 UNIF/LAUNDRY/FLT 149.28 26117 UNIF/LAUNDRY/FLT 149.28 26117 UNIF/LAUNDRY/FLT 32.00 32390 04/06/09 100.00 905 MONTEREY SALINAS TRANSIT 26378 4/6-4/9 EMP TRAINING 100.00 32391 04/06/09 550.02 001080 OCTAGON RISK SERVICES, INC. 26387 W/C ADMIN SVC FEE 550.02 32393 04/06/09 25.46 107A PROBUILD 26083 REPATRS/MAINTENANCE 6.34 32393 04/06/09 1,137.00 623 ROSSBRO ENGINEERING LTD. 2620 REV VEH PARTS 1,137.00 32395 04/06/09 96.55 107 SAN LORENZO LUMBER 26248 CLEANING SUPPLIES 96.55 19.12 32396 04/06/09 463.03 135 SANTA CRUZ AUTO PARTS, INC. 26236 CPARTS & SMALL TOOL 198.54 26221 PARTS & SMALL TOOL 108.54 26250		A . / A / A .			~	26343	SPRING BLOCK SHEETS	217.16
32387 04/06/09 75.00 E410 LONA, SERGIO GONZALEZ 26373 DMV FEES 75.00 32388 04/06/09 832.00 001145 MANAGED HEALTH NETWORK 26320 APR EAP PREMIUM 832.00 32389 04/06/09 339.84 041 MISSION UNIFORM 26116 UNIF/LAUNDRY/FLT 149.28 2389 04/06/09 339.84 041 MISSION UNIFORM 26116 UNIF/LAUNDRY/FLT 95.23 26118 UNIF/LAUNDRY/FLT 43.26 26369 FEB UNIF/LAUNDRY/FLT 43.26 23290 04/06/09 100.00 905 MONTEREY SALINAS TRANSIT 26378 4/6-4/9 EMP TRAINING 100.00 32391 04/06/09 550.02 001080 OCTAGON RISK SERVICES, INC. 26387 W/C ADMIN SVC FEE 550.02 32392 04/06/09 410.00 481 PIED FIPER EXTERMINATORS, INC. 26387 W/C ADMIN SVC FEE 550.02 32393 04/06/09 1,137.00 623 ROSSBRO ENGINEERING LTD. 26083 REPAIRS/MAINTENANCE 6.34 32395 04/06/09 1,137.00 623 ROSSBRO	32386	04/06/09	291.96 002240	KLEEN-RITE PRESSURE WASHERS	/	26381	OUT RPR EQUIP/MTC	291.96
32388 04/06/09 832.00 001145 MANAGED HEALTH NETWORK 26320 APR EAP PRENIUM 832.00 32389 04/06/09 339.84 041 MISSION UNIFORM 26116 UNIF/LAUNDRY/FLT 149.28 26117 UNIF/LAUNDRY/FLT 95.23 26118 UNIF/LAUNDRY/FLT 32.07 26119 UNIF/LAUNDRY/FLT 32.07 26119 UNIF/LAUNDRY/FLT 32.07 32390 04/06/09 100.00 905 MONTEREY SALINAS TRANSIT 26378 4/6-4/9 EMP TRAINING 100.00 32391 04/06/09 550.02 00180 OCTAGON RISK SERVICES, INC. 26387 W/C ADMIN SVC FEE 550.02 32392 04/06/09 25.46 107A PROBUILD 26083 REPAIRS/MAINTENANCE 6.34 32394 04/06/09 1,137.00 623 ROSSBRO ENGINEERING LTD. 26221 PARTS & SUPPLIES 19.12 32395 04/06/09 9.655 107 SAN LORENZO LUMBER 26248 CLEANING SUPPLIES 96.55 VOIDED 32395 04/06/09 -96.55 107 SAN LORENZO LUMBER 26248 CLEANING SUPPLIES 96.55 *VOIDED </td <td>32387</td> <td>04/06/09</td> <td>/5.00 E410</td> <td>LONA, SERGIO GONZALEZ</td> <td></td> <td>26373</td> <td>DMV FEES</td> <td>75.00</td>	32387	04/06/09	/5.00 E410	LONA, SERGIO GONZALEZ		26373	DMV FEES	75.00
32389 04/06/09 339.84 041 MISSION UNIFORM 26116 UNIF/LAUNDRY/FLT 149.28 26117 UNIF/LAUNDRY/FLT 95.23 26118 UNIF/LAUNDRY/FLT 32.07 26119 UNIF/LAUNDRY/FLT 43.26 26309 100.00 905 MONTEREY SALINAS TRANSIT 2637 4/6-4/9 EMP TRAINING 100.00 32391 04/06/09 550.02 001080 OCTAGON RISK SERVICES, INC. 2637 W/C ADMIN SVC FEE 550.02 32392 04/06/09 410.00 481 PIED PIPER EXTERMINATORS, INC. 26329 PEST CONTROL/PT 410.00 32393 04/06/09 25.46 107A PROBUILD 26083 REPAIRS/MAINTENANCE 6.34 26221 PARTS & SUPPLIES 19.12 32395 04/06/09 1,137.00 623 ROSSBRO ENGINEERING LTD. 26226 REV VEH PARTS 1,137.00 32395 04/06/09 96.55 107 SAN LORENZO LUMBER 26248 CLEANING SUPPLIES 96.55 VOIDED 32396 04/06/09 463.03 135 SANTA CRUZ AUTO PARTS, INC. 26236 CLEANING SUPPLIE	32388	04/06/09	832.00 001145	MANAGED HEALTH NETWORK		26320	APR EAP PREMIUM	832.00
26117 UNIF/LAUNDRY/FLT 95.23 26118 UNIF/LAUNDRY/FLT 32.07 26119 UNIF/LAUNDRY/FLT 43.26 26369 FEB UNIF/LAUNDRY/FLT 43.26 26369 FEB UNIF/LAUNDRY/FLT 43.26 26329 04/06/09 550.02 001080 CCTAGON RISK SERVICES, INC. 26378 4/6-4/9 EMP TRAINING 100.00 32391 04/06/09 550.02 001080 CCTAGON RISK SERVICES, INC. 26387 W/C ADMIN SVC FEE 550.02 32393 04/06/09 410.00 481 PIED PIPER EXTERMINATORS, INC. 26329 PEST CONTROL/FT 410.00 32393 04/06/09 25.46 107A PROBUILD 26083 REPAIRS/MAINTENANCE 6.34 32395 04/06/09 1,137.00 623 ROSSBRO ENGINEERING LTD. 26250 REV VEH PARTS 1,137.00 32395 04/06/09 96.55 107 SAN LORENZO LUMBER 26248 CLEANING SUPPLIES 96.55 VOIDED 32396 04/06/09 463.03 135 SANTA CRUZ AUTO PARTS, INC. 26236 CLEANING SUPPLIES -96.55	32389	04/06/09	339.84 041	MISSION UNIFORM		26116	UNIF/LAUNDRY/FLT	149.28
23390 04/06/09 100.00 905 MONTEREY SALINAS TRANSIT 26378 4/6-4/9 EB UNIF/LAUNDRY/FAC 20.00 32390 04/06/09 550.02 001080 OCTAGON RISK SERVICES, INC. 26378 4/6-4/9 EMP TRAINING 100.00 32391 04/06/09 550.02 001080 OCTAGON RISK SERVICES, INC. 26387 W/C ADMIN SVC FEE 550.02 32392 04/06/09 410.00 481 PIED PIPER EXTERMINATORS, INC. 26387 W/C ADMIN SVC FEE 550.02 32393 04/06/09 25.46 107A PROBUILD 26083 REPAIRS/MAINTENANCE 6.34 32395 04/06/09 1,137.00 623 ROSSBRO ENGINEERING LTD. 26250 REV VEH PARTS 1,137.00 32395 04/06/09 96.55 107 SAN LORENZO LUMBER 26248 CLEANING SUPPLIES 96.55 VOIDED 32396 04/06/09 463.03 135 SANTA CRUZ AUTO PARTS, INC. 26237 PARTS & SMALL TOOL 198.54 26252 OTHER MOBILE SUPP 44.98 26252 OTHER MOBILE SUPP 44.98						26117	UNIF/LAUNDRY/FLT	95.23
23390 04/06/09 100.00 905 MONTEREY SALINAS TRANSIT 26369 FEB UNIF/LAUNDRY/FAC 20.00 32391 04/06/09 550.02 001080 OCTAGON RISK SERVICES, INC. 26387 W/C ADMIN SVC FEE 550.02 32392 04/06/09 410.00 481 PIED PIPER EXTERMINATORS, INC. 26387 W/C ADMIN SVC FEE 550.02 32393 04/06/09 25.46 107A PROBUILD 26083 REPAIRS/MAINTENANCE 6.34 23294 04/06/09 1,137.00 623 ROSSBRO ENGINEERING LTD. 26221 PARTS 1,137.00 32395 04/06/09 96.55 107 SAN LORENZO LUMBER 26248 CLEANING SUPPLIES 96.55 VOIDED 32396 04/06/09 -96.55 107 SAN LORENZO LUMBER 26248 CLEANING SUPPLIES -96.55 *VOID 32396 04/06/09 463.03 135 SANTA CRUZ AUTO PARTS, INC. 26226 CLEANING SUPPLIES 212.66 26252 OTHER MOBILE SUPP 44.98 44.98 44.98						26118	UNIF/LAUNDRY/FLT	32.07
32390 04/06/09 100.00 905 MONTEREY SALINAS TRANSIT 26376 FEB UNIF/FAC DURYFAC 20.00 32391 04/06/09 550.02 001080 OCTAGON RISK SERVICES, INC. 26378 4/6-4/9 EMP TRAINING 100.00 32392 04/06/09 410.00 481 PIED PIPER EXTERMINATORS, INC. 26329 PEST CONTROL/PT 410.00 32393 04/06/09 25.46 107A PROBUILD 26083 REPAIRS/MAINTENANCE 6.34 32394 04/06/09 1,137.00 623 ROSSBRO ENGINEERING LTD. 26221 PARTS & SUPPLIES 19.12 32395 04/06/09 96.55 107 SAN LORENZO LUMBER 26248 CLEANING SUPPLIES 96.55 VOIDED 32396 04/06/09 -96.55 107 SAN LORENZO LUMBER 26226 CLEANING SUPPLIES -96.55 **VOID 32396 04/06/09 463.03 135 SANTA CRUZ AUTO PARTS, INC. 26236 CLEANING SUPPLIES 212.66 32396 04/06/09 463.03 135 SANTA CRUZ AUTO PARTS, INC. 26237 PARTS & SMALL TOOL 198.54 26252 OTHER MOBILE SUPP 44.98						26119	UNIF/LAUNDRY/FLT	43.20
32390 04/06/09 100.00 905 MONTERET SALINAS TRANSIT 26376 4/6-4/9 EMP TRAINING 100.00 32391 04/06/09 550.02 001080 OCTAGON RISK SERVICES, INC. 26387 W/C ADMIN SVC FEE 550.02 32392 04/06/09 410.00 481 PIED PIPER EXTERMINATORS, INC. 26387 W/C ADMIN SVC FEE 550.02 32393 04/06/09 25.46 107A PROBUILD 26083 REPAIRS/MAINTENANCE 6.34 32394 04/06/09 1,137.00 623 ROSSBRO ENGINEERING LTD. 26250 REV VEH PARTS 1,137.00 32395 04/06/09 96.55 107 SAN LORENZO LUMBER 26248 CLEANING SUPPLIES 96.55 VOIDED 32396 04/06/09 -96.55 107 SAN LORENZO LUMBER 26248 CLEANING SUPPLIES -96.55 **VOID 32396 04/06/09 463.03 135 SANTA CRUZ AUTO PARTS, INC. 26237 PARTS & SMAL TOOL 198.54 26252 OTHER MOBILE SUPP 44.98	20000	04/06/00	100 00 005	MONICIPAL ON THIS CONTRACTO		20309	A / C 4 / O EMD EDDINING	20.00
32391 04/06/09 550.02 001080 OCTAGON RISK SERVICES, INC. 20367 W/C ADMIN SVC FEE 550.02 32392 04/06/09 410.00 481 PIED PIPER EXTERMINATORS, INC. 26329 PEST CONTROL/PT 410.00 32393 04/06/09 25.46 107A PROBUILD 26083 REPAIRS/MAINTENANCE 6.34 32394 04/06/09 1,137.00 623 ROSSBRO ENGINEERING LTD. 26250 REV VEH PARTS 1,137.00 32395 04/06/09 96.55 107 SAN LORENZO LUMBER 26248 CLEANING SUPPLIES 96.55 VOIDED 32396 04/06/09 -96.55 107 SAN LORENZO LUMBER 26248 CLEANING SUPPLIES -96.55 **VOID 32396 04/06/09 463.03 135 SANTA CRUZ AUTO PARTS, INC. 26226 CLEANING SUPPLIES -96.55 **VOID 32396 04/06/09 463.03 135 SANTA CRUZ AUTO PARTS, INC. 26226 CLEANING SUPPLIES 212.66 26252 OTHER MOBILE SUPP 44.98 44.98 44.98	32390	04/06/09	100.00 905	MONTEREY SALINAS TRANSIT		263/8 26307	4/6-4/9 EMP TRAINING	100.00 550.02
32392 04/06/09 410.00 481 PIED PIPER EXTERMINATORS, INC. 26329 PEST CONTROL/PT 410.00 32393 04/06/09 25.46 107A PROBUILD 26083 REPAIRS/MAINTENANCE 6.34 32394 04/06/09 1,137.00 623 ROSSBRO ENGINEERING LTD. 26220 REV VEH PARTS 1,137.00 32395 04/06/09 96.55 107 SAN LORENZO LUMBER 26248 CLEANING SUPPLIES 96.55 VOIDED 32396 04/06/09 -96.55 107 SAN LORENZO LUMBER 26248 CLEANING SUPPLIES -96.55 **VOID 32396 04/06/09 463.03 135 SANTA CRUZ AUTO PARTS, INC. 26236 CLEANING SUPPLIES 212.66 26252 OTHER MOBILE SUPP 44.98	32391	04/06/09	550.02 001080	DIED DIDED EVWEDNINGOR INC.		2030/	W/C ADMIN SVC FEE	410 00
32393 04/06/09 25.46 10/A PROBULD 20083 REPAIRS/HAINTENANCE 6.34 32394 04/06/09 1,137.00 623 ROSSBRO ENGINEERING LTD. 26221 PARTS & SUPPLIES 19.12 32395 04/06/09 96.55 107 SAN LORENZO LUMBER 26248 CLEANING SUPPLIES 96.55 VOIDED 32396 04/06/09 -96.55 107 SAN LORENZO LUMBER 26248 CLEANING SUPPLIES -96.55 **VOID 32396 04/06/09 463.03 135 SANTA CRUZ AUTO PARTS, INC. 26236 CLEANING SUPPLIES 212.66 26237 PARTS & SMALL TOOL 198.54 26252 OTHER MOBILE SUPP 44.98	34394	04/06/09	410.00 481	PIED FIFER EXTERMINATORS, INC	•	20329	FEST CONTROL/FT	4 J V 4 J V
32394 04/06/09 1,137.00 623 ROSSBRO ENGINEERING LTD. 26221 PARIS & SOPPLIES 19.12 32395 04/06/09 96.55 107 SAN LORENZO LUMBER 26248 CLEANING SUPPLIES 96.55 VOIDED 32395 04/06/09 -96.55 107 SAN LORENZO LUMBER 26248 CLEANING SUPPLIES 96.55 **VOID 32396 04/06/09 -96.55 107 SAN LORENZO LUMBER 26248 CLEANING SUPPLIES -96.55 **VOID 32396 04/06/09 463.03 135 SANTA CRUZ AUTO PARTS, INC. 26236 CLEANING SUPPLIES 212.66 26237 PARTS & SMALL TOOL 198.54 26252 OTHER MOBILE SUPP 44.98	26323	04/00/09	20.46 IU/A	EKOROTIN		20003	REFAIRS/MAINIENANCE	0.34 10 10
32394 04/06/09 1,137.00 625 ROSSBRO ENGINEERING LD. 26230 REV VEH PARTS 1,137.00 32395 04/06/09 96.55 107 SAN LORENZO LUMBER 26248 CLEANING SUPPLIES 96.55 VOIDED 32395 04/06/09 -96.55 107 SAN LORENZO LUMBER 26248 CLEANING SUPPLIES -96.55 *VOID 32396 04/06/09 463.03 135 SANTA CRUZ AUTO PARTS, INC. 26236 CLEANING SUPPLIES 212.66 26237 PARTS & SMALL TOOL 198.54 26252 OTHER MOBILE SUPP 44.98	32204	04/06/00	1 127 00 622	DOCODDO ENCIMEEDING IMD		20221	FARIO & SUFFLIES BEV VEU DADEC	1 137 00
32395 04/06/09 -96.55 107 SAN LORENZO LUMBER 26248 CLEANING SUPPLIES -96.55 *VOID 32396 04/06/09 463.03 135 SANTA CRUZ AUTO PARTS, INC. 26248 CLEANING SUPPLIES -96.55 **VOID 32396 04/06/09 463.03 135 SANTA CRUZ AUTO PARTS, INC. 26236 CLEANING SUPPLIES 212.66 26225 OTHER MOBILE SUPP 44.98 26252 OTHER MOBILE SUPP 44.98	32334	04/06/09	1,137.00 623	RUSSBRU ENGINEERING LIU.		20200	ADV VER PARIS	1,137,00 as 55 votoed
32396 04/06/09 463.03 135 SANTA CRUZ AUTO PARTS, INC. 26236 CLEANING SUPPLIES 290.35 Click of the supplies 212.66 26237 PARTS & SMALL TOOL 198.54 26252 OTHER MOBILE SUPP 44.98	37375	04/06/09	90.00 LU7 06 55 107	SAN LORENZO LUMBER		20240	CLEANING SUPPLIES	-06 55 **VOID
26237 DEFAULD SUPPLIES 212.00 26237 PARTS & SMALL TOOL 198.54 26252 OTHER MOBILE SUPP 44.98	37306	04/06/03	-90.00 IOF	SAN HURBNAU LUMBER Sanda Comz ando Daddo Ing		20240	CIEVNING SALATES	212 66
26257 PARIS & SMALL TOOL 198.34 26252 OTHER MOBILE SUPP 44.98	32330	04/00/09	403.03 133	SANIA CRUZ AUTU PARTS, INC.		20230	CLEANING SUPPLIES	100 54
20252 OTHER MOBILE SUPP 44.98						26257	CRUER MORILE CURP	170.04
						20202	OTHER MOBILE SOLL	44.20

SANTA CRUZ METROPOLITAN TRANSIT DISTRICT CHECK JOURNAL DETAIL BY CHECK NUMBER ALL CHECKS FOR ACCOUNTS PAYABLE

-

5-1.2

						DATE:	04/01/09 THRU 04/30/0
CHECK	CHECK	CHECK VENDOR	VENDOR NAME SANTA CRUZ MUNICIPAL UTILITIES SANTA CRUZ MUNICIPAL UTILITIES SPECIALIZED AUTO AND THE MECHANICS BANK THE MECHANICS BANK TOVAR, DOMINGO UNITED PARCEL SERVICE VERIZON CALIFORNIA WALD, RUHNKE & DOST ARCHITECTS WATSONVILLE CADILLAC, BUICK, WEST BAY BUILDERS, INC. ZEE MEDICAL SERVICE CO. AMERICAN MESSAGING SVCS, LLC AT&T/MCI BAY PHOTO LAB BEMLEYS CLEANING BRINKS AWARDS & SIGNS BUS & EQUIPMENT	TENDOR T	PRANS	TRANSACTION	TRANSACTION COMMENT
					26258	OTHER MOBILE SUPP	6.85
32397	04/06/09	9,355.00 079	SANTA CRUZ MUNICIPAL UTILITIES	3	26330	2/14-3/17 111 DUBOIS	122.14
		-,			26331	2/14-3/17 1200 RIVER	874.15
					26332	2/14-3/17 111 DUBOIS	387.32
					26333	2/14-3/17 138 GOLF	937.58
					26334	2/14-3/17 1200 RIVER	2,676.19
					26335	2/14-3/17 GOLF CLUB	116.33
					26336	2/14-3/17 ENCINAL	183.13
					26337	2/14-3/17 CEDAR	863.33
					26338	2/18-3/17 PACIFIC	92.32
					26339	2/18-3/1/ PACIFIC	2,696.84
					26340	2/14-3/17 VERNON	297.21
22200	04/06/00	250 50 700			26341	2/14-3/1/ VERNON DETRY CROU(EINANCE	108.40
32398	04/06/09	359.50 /88	CRECIALIZED AUTO AND		20321	OUT DDD DEV VEN	55 76
52399	04/00/09	2,104.57 001232	SPECIALIZED AUTO AND		26276	OUT BER REV VEH	308 98
					26277	OUT BPB BEV VEH	55.76
					26278	OUT RPR REV VEH	55.76
					26279	OUT RPR REV VEH	55.76
					26280	CREDIT MEMO	-16.80
					26281	OUT RPR REV VEH	38.87
					26282	OUT RPR REV VEH	127.17
					26283	OUT RPR REV VEH	496.94
					26284	CREDIT MEMO	-16.80
					26285	CREDIT MEMO	-16.80
					26286	CREDIT MEMO	-16.96
					26287	OUT RPR REV VEH	38.87
					26288	OUT RPR REV VEH	38.87
					26289	OUT RPR REV VEH	42.28
				:	26290	OUT KEK KEV VEN	42.20
					26291	OUT RDR REV VEH	161 08
					20292 26296	OUT RPR REV VEH	526.38
32400	04/06/09	19,971 50 970	THE MECHANICS BANK		26365	DEC RETAINAGE/MB	19,971.50 VOIDED
32400	04/06/09	-19.971.50 970	THE MECHANICS BANK	-	26365	DEC RETAINAGE/MB	-19,971.50 **VOID
32401	04/06/09	10.00 E241	TOVAR, DOMINGO	-	26307	DMV FEE	10.00
32402	04/06/09	42.43 007	UNITED PARCEL SERVICE		26311	FRT OUT/FLT	42.43
32403 (04/06/09	54.08 434B	VERIZON CALIFORNIA	ź	26318	MT BIEWLASKI	54.08
32404	04/06/09	14,859.14 001239	WALD, RUHNKE & DOST ARCHITECTS		26363	FEB A&E SVCS/VERNON	14,859.14
32405 0	04/06/09	845.47 001223	WATSONVILLE CADILLAC, BUICK,		26091	REV VEH PARTS	180.21
				2	26293	OUT RPR REV VEH	488.55
				2	26299	REV VEH PARTS	176.71
32406 (04/06/09	179,743.50 002887	WEST BAY BUILDERS, INC.	2	26364	CONST SVC MB 12/31	179,743.50
32407 (04/06/09	72.64 147	ZEE MEDICAL SERVICE CO.	4	26368	SAFETY SUPPLIES	72.64
32408 (04/13/09	266.45 002861	AMERICAN MESSAGING SVCS, LLC	2	26391	APRIL PAGERS	266.45
32409 (04/13/09	4,566.11 001B	AT&T/MCI	2	26394	MAR PHONES	4,566.11
3241U (J4/13/U9	26.88 123	BAY PHOTO LAB	2	26357	PHOTO PROCESS/PT	26.08
32411 (32412 (J4/13/09	//4.00 UII 142 14 001110	BEWLEYS CLEANING	7 2	26367	MAK JANITORIAL/PT	1/4.00
32412 (J4/13/UY D4/13/00	142.14 UUIII2	BRINKS AWARDS & SIGNS	1 2	20312 76351	FLATE/FLAUUE/ADM DEV VEL DADES	144.14 67 89
22413 (74/12/09	01.08 UUST8A	POS & EQUIPMENT	2	20301	REV VER PARIS	07.00

SANTA CRUZ METROPOLITAN TRANSIT DISTRICT CHECK JOURNAL DETAIL BY CHECK NUMBER ALL CHECKS FOR ACCOUNTS PAYABLE

CHECK NUMBER	CHECK DATE	CHECK AMOUNT	VENDOR	VENDOR NAME BUSTICHI, DENE CITY OF SANTA CRUZ CITY OF WATSONVILLE CLARKE, SUSAN CLEAN ENERGY CLUTCH COURIERS COSTCO DELL MARKETING L.P. DIXON & SON TIRE, INC. DOCTORS ON DUTY GRAVES, RON HAGEN, DONALD N. HINKLE, MICHELLE IKON OFFICE SOLUTIONS KENVILLE LOCKSMITHS KLEEN-RITE PRESSURE WASHERS KROLL LABORATORY SPECIALISTS MISSION UNIFORM MUNGIOLI, LARRY NEW PIG CORPORATION PACIFIC GAS & ELECTRIC PALACE ART & OFFICE SUPPLY PENINSULA BUSINESS INTERIORS PINEDO, DINA PIRIE, ELLEN PROBUILD QUILL CORPORATION RECOGNITION SERVICES	VENDOR TYPE	TRANS. NUMBER	TRANSACTION DESCRIPTION	TRANSACTION COMMEN AMOUNT
						0.6417	MAR ROADS MEGO	100.00
32414	04/13/09	100.00	BU18 001340	BUSTICHI, DENE	/	26417	MAR BUARD MIGS	212 50
32415	04/13/09	850.00	001346	CITY OF SANTA CRUZ		26401	PARKING DEF FEES	637 50
22416	04/12/00	100.00	D014	CITY OF WATCONVILLE		26402	MAD BOADD MTCC	100.00
32410	04/13/09	125.00	D014 001113	CITI OF WAISONVILLE	7	26319	FYT BUS ANNOUN AUDIT	125 00
32417	04/13/09	21 295 93	001124	CLEAN ENERCY	'	26383	3/24 LNG/FLT	7 760 93
52410	04/13/09	21,200.00	001124	CDEAM EMERGI		26384	3/21 LNG/FLT	6,777,88
						26414	3/26 LNG/FLT	6,747.02
32419	04/13/09	. 55.00	001084	CLUTCH COURIERS		26323	PROF/TECH SVCS/RISK	55.00
32420	04/13/09	17.47	002063	COSTCO		26222	PHOTO PROCESS/OPS	6.89
00100	01/10/00	_ · • • • ·	002000	000100		26223	PHOTO PROCESS/OPS	1.87
						26344	PHOTO PROCESS/OPS	3.18
						26345	PHOTO PROCESS/OPS	2.53
						26346	PHOTO PROCESS/OPS	3,00
32421	04/13/09	2,815.00	157	DELL MARKETING L.P.		26324	VOIP PROJECT/IT	2,815.00
32422	04/13/09	1,666.39	085	DIXON & SON TIRE, INC.		26272	MAR TIRES & TUBES	1,079.25
						26273	MAR TIRES & TUBES	368.38
						26358	MAR TIRES & TUBES	218.76
32423	04/13/09	35.00	916	DOCTORS ON DUTY		26403	MEDICAL EXAM	35.00
32424	04/13/09	50.00	B023	GRAVES, RON		26418	MAR BOARD MTGS	50.00
32425	04/13/09	100.00	B021	HAGEN, DONALD N.	7	26419	MAR BOARD MTGS	100.00
32426	04/13/09	50.00	B006	HINKLE, MICHELLE	7	26420	MAR BOARD MTGS	50.00
32427	04/13/09	506.45	215	IKON OFFICE SOLUTIONS		26416	12/30-3/29 MAINT/OPS	506.45
32428	04/13/09	2.75	074	KENVILLE LOCKSMITHS	7	26314	PARTS & SUPPLIES	2.75
32429	04/13/09	2,680.74	002240	KLEEN-RITE PRESSURE WASHERS	7	26380	OUT RPR EQUIP	2,680.74
32430	04/13/09	196.00	001093	KROLL LABORATORY SPECIALISTS		26388	FEB/MAR DRUG TESTS	196.00
32431	04/13/09	411.47	041	MISSION UNIFORM		26244	UNIF/LAUNDRY/FLT	31.98
						26245	UNIE/LAUNDRY/FLT	43.20
						26246	UNIF/LAUNDRY/FLT	148.88
						26247	UNIF/LAUNDRY/FLT	90.23
						26315	UNIE/LAUNDRI/FAC	20.70
22422	04/12/00	44.00	P10 C	MUNCTOLT LADDY		26359	MAR UNIF/LAUNDRI/PI	44 00
22432	04/13/09	44.00	001627	NEW DIC CORODATION		20409	DEDATES MATNERANCE	1 129 07
32433	04/13/09	2 120 06	001027	DACTETC CAS & ELECTRIC		20310	2/27-3/26 VERNON	719 72
52454	04/13/09	2,139.90	009	PROIFIC GAS & EDECINIC		26396	2/26-3/27 115 DUBOIS	14.24
						26397	2/27-3/26 1200 BIVER	1.127.01
						26398	2/27-3/26 1122 BIVER	71.55
						26399	2/26-3/27 115 DUBOTS	2.26
						26400	2/26-3/27 115 DUBOIS	205.18
32435	04/13/09	837.16	043	PALACE ART & OFFICE SUPPLY		26308	OFFICE SUPPLY/LGL	279.93
						26404	OFFICE SUPPLY/OPS	557.23
						26405	OFFICE SUPPLY/OPS	22.00
						26406	CREDIT MEMO	-22.00
32436	04/13/09	505.66 (001171	PENINSULA BUSINESS INTERIORS		26325	STEELCASE/MB	505.66
32437	04/13/09	1.00	F188	PINEDO, DINA		26427	CHANGE MACHINE/WTC	1.00
32438	04/13/09	50.00 1	3024	PIRIE, ELLEN	7	26421	MAR BOARD MTGS	50.00
32439	04/13/09	96.55	107A	PROBUILD		26412	CLEANING SUPPLIES	96.55
32440	04/13/09	333.78 (01548	QUILL CORPORATION		26432	OFFICE SUPPLY/ADM	333.78
22441	04/13/09	147 79 (187	RECOGNITION SERVICES		26326	EMP INCENTIVE	147 79

SANTA CRUZ METROPOLITAN TRANSIT DISTRICT CHECK JOURNAL DETAIL BY CHECK NUMBER ALL CHECKS FOR ACCOUNTS PAYABLE

CHECK	CHECK	CHECK	VENDOR	VENDOR NAME	VENDOR	TRANS.	TRANSACTION	TRANSACTION COMMENT
NUMBER	DATE	AMOUNT		ROBINSON, LYNN MARIE ROTKIN, MIKE SAFETY-KLEEN SANTA CRUZ AUTO TECH, INC. SANTA CRUZ AUTO PARTS, INC. SHAW & YODER, INC. SKILLICORN, DALE SPECIALIZED AUTO AND STONE, MARK WATSONVILLE CADILLAC, BUICK, WHITE, LES ZEE MEDICAL SERVICE CO. ADT SECURITY SERVICES INC. ADVANCED MECHANICAL SERVICES AMERICAN SAFETY TRAINING, INC ANDREWS INTERNATIONAL INC AT&T ATCHISON, BARISONE, CONDOTTI & BAY COMMUNICATIONS BORTNICK, ROBERT S. & ASSOC. BOWLES, THOMAS BUS & EQUIPMENT CHANEY, CARCLYN & ASSOC., INC CLARKE, SUSAN CLEAN ENERGY CLUTCH COURIERS COMERICA BANK COSTCO COUNTY OF SANTA CRUZ CRUZ CAR WASH DEPARTMENT OF JUSTICE DIXON & SON TIRE, INC.	TYPË	NUMBER	DESCRIPTION	AMOUNT
32442	04/13/09	100.00	B022	ROBINSON, LYNN MARIE		26422	MAR BOARD MTGS	100.00
32443	04/13/09	100.00	B015	ROTKIN MIKE	7 .	26423	MAR BOARD MTGS	100.00
22440	04/13/00	1 112 26	001370	CDERTY-MIRE	,	26366	UNT WASTE DISD	1 112 36
22444	04/13/09	1,112.50	001379	SAFLII-ALLEN		20300	OVE DDD DEU VEU	100 50
32443	04/13/09	199.58	102/13	SANTA CRUZ AUTO TECH, INC.		20352	DUI KEK KEV VER	T222.00
32446	04/13/09	167.91	135	SANTA CRUZ AUTO PARTS, INC.		20298	REV VEH PARIS	110 00
						26300	REV VEH PARTS	110.98
32447	04/13/09	2,500.00	002267	SHAW & YODER, INC.		26361	MAR LEGISLATIVE SVCS	2,500.00
32448	04/13/09	50.00	B016	SKILLICORN, DALE	7	26424	MAR BOARD MTGS	50.00
32449	04/13/09	1,873.80	001232	SPECIALIZED AUTO AND		26302	OUT RPR REV VEH	200.91
						26303	OUT RPR REV VEH	206.01
						26304	OUT RPR REV VEH	127.17
						26305	OUT RPR REV VEH	725.07
						26306 -	OUT RPR REV VEH	191.67
						26353	OUT RPR REV VEH	422.97
32450	04/13/09	100 00	B017	STONE, MARK	7	26425	MAR BOARD MTGS	100.00
32451	04/13/09	207.73	001223	WATSONVILLE CADILLAC BUICK		26301	REV VEH PARTS	17.85
02401	04/10/00	207.10	001225	WAIDOWVIDDE CADIDING, DOION,		263/9	REV VEH DARTS	189 88
30150	01/12/00	100 00	E105			26428	3/24-3/25 FMP TRAVEL	12 03
52452	04/13/09	123.20	E#90	WRITE, TES		26420	3/6_3/12 EMD TRAVEL	111 25
22452	01/12/00	101 07	1 4 77	EPP MEDICAL CEDUICE CO		20422	CARREY CUDDITES	86.01
32433	04/13/09	121.27	147	ZEE MEDICAL SERVICE CO.		20392	CAFETI SUFFLIES	35 26
00454	0.4.40.0.40.0	c1 00	000			20393	SAFLII SUFFLIES	55.20
32454	04/20/09	61.90	020	ADT SECURITY SERVICES INC.	-	20000	FEB ALARMS	70.00
32455	04/20/09	70.00	001088	ADVANCED MECHANICAL SERVICES	/	20344	BACKELOW IESI	0.00
32456	04/20/09	965.00	001278	AMERICAN SAFETY TRAINING, INC	•	26573	EMP TRAINING/ NJAA,S	965.00
32457	04/20/09	25,744.36	001264	ANDREWS INTERNATIONAL INC		26503	3/1-3/29 SECURITY	20,744.30
32458	04/20/09	396.32	001	AT&T	_	26569	REPEATERS/OPS	390.32
32459	04/20/09	117.00	876	ATCHISON, BARISONE, CONDOTTI &	1	26582	LEGAL SVCS/425 FRONT	117.00
32460	04/20/09	155.75	001856	BAY COMMUNICATIONS	7	26515	REPAIRS/ ENC & DUB	155,75
32461	04/20/09	5,000.00	001365	BORTNICK, ROBERT S. & ASSOC.	7	26434	CALL STOP SURVEY	5,000.00
32462	04/20/09	36.15	R549	BOWLES, THOMAS		26495	DEPOSITION SUBPOENA	36.15
32463	04/20/09	786.01	002189	BUS & EQUIPMENT		26460	REV VEH PARTS	786.01
32464	04/20/09	5,000.00	002346	CHANEY, CAROLYN & ASSOC., INC	•	26265	APR LEGISLATIVE SVCS	5,000.00
32465	04/20/09	58.50	001113	CLARKE, SUSAN	7	26415	EXT BUS ANNOUN/AUDIT	58.50
32466	04/20/09	6,757.00	001124	CLEAN ENERGY		26413	3/28 LNG/FLT	6,757.00
32467	04/20/09	1,000.00	001084	CLUTCH COURIERS		26577	MAR MAIL DELIVERY	1,000.00
32468	04/20/09	13,865.28	002569	COMERICA BANK		26389	WORK COMP FUND	13,865.28
32469	04/20/09	15.40	002063	COSTCO		26407	PHOTO PROCESS/OPS	4.21
						26408	PHOTO PROCESS/OPS	1.88
						26410	PHOTO PROCESS/OPS	6.38
						26411	PHOTO PROCESS/OPS	2.93
32470	04/20/09	7.60	418	COUNTY OF SANTA CRUZ		26477	FEB CNG/FLT	7.60
32471	04/20/09	847 96	001048	CRUZ CAR WASH		26457	MAR VEH WASH/PT	847.96
32472	04/20/09	64 00	002567	DEPARTMENT OF JUSTICE		26508	MAR FINGERPRINTING	64.00
32472	04/20/09	11 200 15	085	DIVINE SON TIPE INC		26465	MAR TIRES & TURES	18.00
52415	01120702	11,200.10	000	DIAGN & DOM TITU, INC.		26466	MAR TIRES & THRES	2.428.53
						26467	MAD TIDEO C TUREO	2 230 56
						20401	NUD WIDEG (WIDEG NUCLIANEG & IODEG	633 15
						20400	MAR IIRES & IUDES MAR MIRES & MURES	102 20
						20409	MAR TIKES & TUBES	102.30 102.30
						20470	MAR TIKES & TUBES	1 701 77
						264/1	MAR TIRES & TUBES	1,/01.//

SANTA CRUZ METROPOLITAN TRANSIT DISTRICT CHECK JOURNAL DETAIL BY CHECK NUMBER ALL CHECKS FOR ACCOUNTS PAYABLE

CHECK NUMBER	CHECK DATE	CHECK VENDOR AMOUNT	VENDOR NAME	VENDOR TYPE	TRANS. NUMBER	TRANSACTION DESCRIPTION	TRANSACTION COMME AMOUNT
			DOGHERRA'S EXPRESS EMPLOYMENT PROS FIRST ALARM GOVDOCS INC. GRAINGER GREENWASTE RECOVERY, INC. HASLER, INC. HOSE SHOP, THE KENVILLE LOCKSMITHS KINKO'S INC. KLEEN-RITE PRESSURE WASHERS LEXISNEXIS MISSION UNIFORM MONTEREY BAY OFFICE PRODUCTS NEXTEL COMMUNICATIONS OLANDER, JOY PACIFIC GAS & ELECTRIC PALACE ART & OFFICE SUPPLY PARADISE LANDSCAPE INC				
					26472	MAR TIRES & TUBES	464.50
					26473	MAR TIRES & TUBES	243.43
					26474	MAR TIRES & TUBES	1,625.75
					26475	MAR TIRES & TUBES	428.54
					26476	MAR TIRES & TUBES	1,290.62
32474	04/20/09	101.00 002388	DOGHERRA'S	7	26462	OUT RPR REV VEH	101.00
32475	04/20/09	1,980.00 432	EXPRESS EMPLOYMENT PROS		26540	TEMP/FAC W/E 3/29	990.00
					26546	TEMP/FAC W/E 4/5	990.00
32476	04/20/09	195.00 002295	FIRST ALARM		26458	MAR PROF SVCS/PT	180.00
					26459	OCT PROF SVCS/PT	15.00
32477	04/20/09	2,011.00 001273	GOVDOCS INC.		26578	4/09-6/09 MAINT/ADM	2,011.00
32478	04/20/09	133.53 282	GRAINGER		26484	PARTS & SUPPLIES	133.53
32479	04/20/09	1,053.85 001097	GREENWASTE RECOVERY, INC.		26522	MAR GARB/GREEN VLY	17.50
					26523	MAR GARB/RESEARCH	210.52
					26524	APR-JUN GARB/AIRPORT	105.00
					26525	APR-JUN GARB/HWY 17	157.50
					26526	MAR GARB/MT HERMON	70.45
			•		26527	APR-JUNE/SOQUEL	52.50
					26528	APR-JUNE/SOOUEL	52.50
					26529	APR-JUN GARB/LOMOND	52.50
					26536	APR-JUN GARB/FREEDOM	52.50
					26537	APR-JUN GARB/FREEDOM	52.50
					26538	APR-JUN GARB/BIG BSN	52.50
					26539	MAR GARB/KINGS VLG	177.88
32480	04/20/09	49 28 510A	HASLER INC		26575	5/1-5/31 RENTAL/ADM	49.28
32400	04/20/09	113 /8 166	HOSE SHOP THE		26548	PARTS & SUPPLIES	112.67
52401 ·	04720700	110:40 100	HODE OHOL, THE		26549	REPAIRS /MAINTENANCE	0.81
32/182 (04/20/09	17 43 074	KENUTLLE LOCKSMITHS	7	26511	PARTS & SUPPLIES	17.43
32483 0	04/20/00	1 70 039	KINKO'S INC	i.	26/98	OFFICE SUPPLY/LGL	1.70
32403 (04/20/09	4 204 82 002240	KINKO SINC.	7	26543	FILTRATION SYSTEM	3.928.47
52404 (04/20/05	4,204.02 002240	KEEEN-KLIE EKESSOKE WASHEKS	,	26545	DEDATES /MAINTENANCE	276 35
22105 (04/20/00	20 00 000	TEVIONEVIO		26797	DDOF/TTCH SVC/DISK	270.00
22403 (04/20/09	50.00 880	MICCION UNIMODM		20497	MAD UNITE / TAUNDRY / FIT	31 98
52400 (04/20/09	090.20 041	MISSION UNIFORM		20379	MAR UNITY LAUNDRY / FUT	43 26
					20373	MAR UNIE/LAUNDRY/FIT	1/9 88
					20370	MAR UNIF/LAUNDRY/FUT	45.00
					20377	MAR UNIF/LAUNDRY/FLW	12 26
					204/0	υπτε/ΤΡΟΝΡΥΙ/ΕΓΙ	40.20 31 AR
					26479	UNIE/LAUNDRI/FLI	150 42
					26480	UNIF/LAUNDRI/FLI	100.42
					26481	UNIF/LAUNDRY/FLI	55 02
22407	04/00/00	201 40 001454	MONGEDEN DAN OFFICE PROPHETE		20012	UNLE/LAUNDRI/FAU	201 49
32487 (04/20/09	201.48 001454	MONTEREY BAY OFFICE PRODUCTS		26433	1/1-3/31 MAINT/ADM	201.40 5 240 41
32488 L	04/20/09	2,340.41 002/21	NEATEL COMMUNICATIONS		26496	Z/ZO-3/Z3 PHUNES	2,34U.41 075 00
32489 (04/20/09	9/5.UU E645	OLANDER, JOY		26509	EMP TRAINING	9/0.00
32490 L	J4/20/09	5,823.48 009	PACIFIC GAS & ELECTRIC		26542	Z/ZO-3/Z/ III DUBOIS	3,892.38
					26571	3//-4// KING VLG	0.45
					26572	3/3-4/1 PACIFIC	1,930.45
32491 (J4/20/09	64.09 043	PALACE ART & OFFICE SUPPLY		26493	OFFICE SUPPLY/MTC	55.34
					26499	OFFICE SUPPLY/LGL	8.75
32402 0	11/20/00	887 00 950	PARADISE LANDSCAPE INC	0	26390	APRIL MAINTENANCE	887.00

SANTA CRUZ METROPOLITAN TRANSIT DISTRICT CHECK JOURNAL DETAIL BY CHECK NUMBER ALL CHECKS FOR ACCOUNTS PAYABLE

CHECK NUMBER	CHECK DATE	CHECK AMOUNT	VENDOR	VENDOR NAME	VENDOR TYPE	TRANS. NUMBER	TRANSACTION DESCRIPTION	TRANSACTION COMMENT AMOUNT
20102	04/20/00	201 00	ло1	PIED PIPER EXTERMINATORS, INC PROBUILD QUILL CORPORATION RAMIREZ, MANUEL SANTA CRUZ AUTO PARTS, INC. SANTA CRUZ AUTO PARTS, INC. SANTA CRUZ MUNICIPAL UTILITIE SETON IDENTIFICATION PRODUCTS SHERATON SEATTLE HOTEL 6 SILENT PARTNER SECURITY SYS. SPECIALIZED AUTO AND SSI STEVE'S UNION SERVICE TELEPATH CORPORATION THANH N. VU MD THOMPSON PUBLISHING GROUP, INC. TOWNSEND'S AUTO PARTS U.S. BANK UNITED PARCEL SERVICE WATSONVILLE CADILLAC, BUICK, WEISS, AMY L. WEST PAYMENT CENTER ADT SECURITY SERVICES INC.		26531		53 00
32493	04/20/09	391.00	401	PIED PIPER EXIERMINATORS, INC	•	26532	APR PEST CONTROL	48.50
						26533	APR PEST CONTROL	241 00
						26534	APR PEST CONTROL	48.50
32494	04/20/09	28 97	1074	PROBULLD		26382	REPAIRS /MAINTENANCE	28.97
32495	04/20/09	101.55	001548	OUTLL CORPORATION		26510	OFFICE SUPPLIES/FLT	101.55
32496	04/20/09	10.00	E484	RAMIREZ, MANUEL		26502	DMV FEE	10.00
32497	04/20/09	56.57	135	SANTA CRUZ AUTO PARTS, INC.		26348	REV VEH PARTS	56.57
32498	04/20/09	172.75	848	SANTA CRUZ ELECTRONICS, INC.		26505	OFFICE SUPPLY/IT	172.75
32499	04/20/09	290.40	079	SANTA CRUZ MUNICIPAL UTILITIE	S	26574	1/24-3/23 RESEARCH	290.40
32500	04/20/09	23.11	002447	SETON IDENTIFICATION PRODUCTS		26541	NAMEPLATE- B. COTTER	23.11
32501	04/20/09	2,117.76	001281	SHERATON SEATTLE HOTEL &		26583	CONF:RBPC09213474792	1,058.88
						26584	CONF:RBPC09921795220	1,058.88
32502	04/20/09	165.00	001121	SILENT PARTNER SECURITY SYS.		26547	4/1-6/30 VERNON	165.00
32503	04/20/09	1,344.34	001232	SPECIALIZED AUTO AND		26354	OUT RPR REV VEH	293.22
						26355	OUT RPR REV VEH	321.25
						26356	CREDIT MEMO	-186.73
						26442	OUT RPR REV VEH	479.91
						26453	OUT RPR REV VEH	245.02
20504	04/00/00	215 22	001004	001		26456	OUT RPR REV VEH	191.07
32504	04/20/09	315.33	001234	SSI ANTON GEDUTOR		26504	3/1-3/31 SVCS/11	310.55 10 512 24
32505	04/20/09	10,512.34	001648	STEVE'S UNION SERVICE		20401	MAR FUELS & LUBS/PI	102 56
32306	04/20/09	190.17	002805	FELEPAIR CORPORATION		20403	OUT REK AQUIE	7 61
22507	04/20/00	701 22	001165	TUDANTI NI AZII MEA	7	26404	MEDICAI EYAM	75 00
52,50,	04/20/09	704.52	001100	INAME N. VO MD	'	26486	MEDICAL EXAM	75.00
						26487	MEDICAL EXAM	75.00
						26488	MEDICAL EXAM	75.00
						26489	MEDICAL EXAM	75.00
						26490	MEDICAL EXAM	75.00
						26491	MEDICAL EXAM	75.00
						26492	MEDICAL EXAM	75.00
						26506	MAR MEDICAL EXAM	92.16
						26507	MAR MEDICAL EXAM	92.16
32508	04/20/09	428.50	001752	THOMPSON PUBLISHING GROUP, INC.		26494	FAIR LABOR HANDBOOK	428.50
32509	04/20/09	165.57	170	TOWNSEND'S AUTO PARTS		26482	REV VEH PARTS	165.57
32510	04/20/09	9,163.73	057	U.S. BANK		26579	4246044555645971	8,570.10
						26580	4246044555645971	-347.00
						26581	4246044555645971	940.63
32511	04/20/09	89.27	007	UNITED PARCEL SERVICE		26483	FRT OUT/FLT	89.27
32512	04/20/09	205.36	001223	WATSONVILLE CADILLAC, BUICK,		26350	REV VEH PARTS	76.13
20512	04/00/00	70.00	c 0 0	NETGO ANY I	7	26441	REV VEH PARTS	129.23
32313	04/20/09	/0.00	002 426	WEISS, AMY L. NECH DAYMENH CENHED	/	265/6	MAR INTERPRETER	202 14
32314 22515	04/20/09	293.14	430	WEST PAIMENT CENTER		20000	MAK AULESS UHAKGES	293.14 10 23
32313	04/2//09	327.18	UZU	ADI SECORITI SERVICES INC.		20010	MAI ALARMS May aladme	49.23
						2001/ 26510	MAI ALARMO May alabmo	サッ・ムン オち 05
						20010	MAI AUARMO MAV ALADMS	40,00 61 QA
						26520	MAY ALADMO	83 77

SANTA CRUZ METROPOLITAN TRANSIT DISTRICT CHECK JOURNAL DETAIL BY CHECK NUMBER ALL CHECKS FOR ACCOUNTS PAYABLE

CHECK NUMBER	CHECK DATE	CHECK VENDOR AMOUNT	VENDOR NAME	VENDOR TYPE	TRANS, NUMBER	TRANSACTION DESCRIPTION	TRANSACTION COMMENT AMOUNT
32516 32517	04/27/09 04/27/09	479.00 382 838.57 001	AIRTEC SERVICE AT&T BAILEY, NEIL BORTNICK, ROBERT S. & ASSOC. BUDGET BLINDS OF SANTA CRUZ BUS & EQUIPMENT CA PUBLIC EMPLOYEES' CABRILLO COLLEGE CAPELLA, KATHLEEN CENTRAL EQUIPMENT SERVICE CO. CENTRAL WELDER'S SUPPLY, INC. CENTRAL WELDER'S SUPPLY, INC. CERVANTES, GLORIA CHENG, FRANK CITY OF SANTA CRUZ-POLICE DEP' CITY OF WATSONVILLE UTILITIES CLARKE, SUSAN CLEAN ENERGY COLE SUPPLY COMPANY, INC. COMCAST COMMUNITY TELEVISION OF COSTCO COSTCO COSTCO CRAWFORD, TERRI DAVILA, ANA MARIA DIXON & SON TIRE, INC. DOGHERRA'S DRAKE, JUDITH ECOLOGICAL CONCERNS INC. EVERGREEN OIL INC. EXPRESS EMPLOYMENT PROS FEDERAL EXPRESS FERRICK, MARY FILE, LOUIS FRIEDRICH, ERICH		26669 26591	SVC/111 DUBOIS APR REPEATERS/OPS	479.00 85.08
32518	04/27/09	56 06 M033	BATLEY, NETL	0	26689	MAR ISB GULF MED PYMT SUPP	56.06
32519	04/27/09	640.00 001365	BORTNICK, ROBERT S. & ASSOC.	7	26501	CLAIMS INVESTIGATION	640.00
32520	04/27/09	160.66 001268	BUDGET BLINDS OF SANTA CRUZ	7	26644	OFFICE SUPPLY/OPS	160.66
32521	04/27/09	67.88 002189	BUS & EQUIPMENT		26638	REV VEH PARTS	67.88
32522	04/27/09	458,125.99 502	CA PUBLIC EMPLOYEES'		26657	MAY MED INS	458,125.99
32523	04/2//09	44.00 U14 56.06 M022	CABRILLO COLLEGE	0	26662	MARCH FINGERPRINTING	44.00
32524	04/2//09	28 03 M073	CAPELLA, KATHLEEN CENTER DOUG	0	26703	MED PIMI SUPP MED DYMT SHPD	28.03
32526	04/27/09	549.08 002479	CENTRAL EQUIPMENT SERVICE CO.	0	26615	LIFT SVC/DUBOIS	549.08
32527	04/27/09	44.81 172	CENTRAL WELDER'S SUPPLY, INC.		26611	PARTS & SUPPLIES	44.81
32528	04/27/09	28.03 M036	CERVANTES, GLORIA	0	26690	MED PYMT SUPP	28.03
32529	04/27/09	192.96 E312	CHENG, FRANK		26686	3/30-4/2 EMP TRAVEL	192.96
32530	04/27/09	25.00 561	CITY OF SANTA CRUZ-POLICE DEP	Γ	26654	ALARM REGISTRATION	25.00
32531	04/27/09	LU.63 L3U 125 00 001113	CIDRE CURAN	7	26596	S71-471 RODRIGUEZ	125 00
32533	04/27/09	30.073 38 001124	CLEAN ENERGY	,	26606	3/31 LNG/FLT	8,940.95
02000	04/21/05	50,075.50 001124	CURRENT PROPERTY AND A CONTRACT		26607	4/2 LNG/FLT	6,054.82
					26608	4/4 LNG/FLT	7,460.89
					26609	4/7 LNG/FLT	7.616.72
32534	04/27/09	338.36 002870	COLE SUPPLY COMPANY, INC.		26592	CLEANING SUPPLIES	338.36
32535	04/27/09	146.59 001266	COMCAST		26721	DIGITAL VOICE/MB	146.59
32536	04/27/09	184.00 367	COMMUNITY TELEVISION OF		26683	TV CUVERAGE/3/2/	104.00
52551	04/21/09	201.29 002003	003100		26431	OFFICE SUPPLY/OPS	38.83
					26435	PHOTO PROCESS/OPS	3.20
					26436	PHOTO PROCESS/OPS	2.60
					26437	PHOTO PROCESS/OPS	1.73
					26438	PHOTO PROCESS/OPS	12.95
					26439	PHOTO PROCESS/OPS	1.73
					26440	PHOTO PROCESS/OPS	3.09
					26594	PHOTO PROCESS/OPS	10.45
					26595	PHOTO PROCESS/OPS	2.17
32538	04/27/09	28.03 M092	CRAWFORD, TERRI	0	26711	MED PYMT SUPP	28.03
32539	04/27/09	28.03 M039	DAVILA, ANA MARIA	0	26691	MED PYMT SUPP	28.03
32540	04/27/09	110.27 085	DIXON & SON TIRE, INC.	_	26630	APR TIRES & TUBES	110.27
32541	04/27/09	85.00 002388	DOGHERRA'S	0	26637	OUT RPR REV VEH	85.00
32542	04/2//09	20.03 MU90 500 00 002862	FCOLOGICAL CONCERNS INC	U	26680	MED FIMI SUFF WATER DRAINAGE/MR	500 00
32544	04/27/09	4.121.95 001492	EVERGREEN OIL INC.		26617	HAZ WASTE DISP	3,222.25
	=	.,			26618	HAZ WASTE DISP	839.70
					26667	HAZ WASTE DISP	60.00
32545	04/27/09	990.00 432	EXPRESS EMPLOYMENT PROS		26668	TEMP/FAC W/E 4/12	990.00
32546	04/27/09	71.55 372	FEDERAL EXPRESS		26643	MAR-APR SHIPPING	71.55
32547	04/27/09	200.00 E882	FERRICK, MARY	0	26586	5/14-5/21 EMP TRAVEL	200.00
32348 32540	04/2//09	28.03 M099 200 00 F637	FIKE, LOVIS Fotendicu Foteu	U	26713 26580	MED FIMT SUPP 5/17_5/21 FMD TDAVET	20.03
JZJ49	04/21/09	200.00 103/	EVTEDUTON' EVICH		20009	2)I/-3/21 BME IKAVEL	200.00

SANTA CRUZ METROPOLITAN TRANSIT DISTRICT CHECK JOURNAL DETAIL BY CHECK NUMBER ALL CHECKS FOR ACCOUNTS PAYABLE

PAGE 8

CHECK NUMBER	CHECK DATE	CHECK VENDOR AMOUNT	VENDOR NAME	VENDOR TYPE	TRANS. NUMBER	TRANSACTION DESCRIPTION	TRANSACTION COMMENT AMOUNT
			GABRIELE, BERNARD GARBEZ, LINDA GARBEZ, LINDA GARCIA, SANTIAGO GFI GENFARE GOES, ALAN GOUVEIA, ROBERT GRAINGER HALL, JAMES HARRIS & ASSOCIATES HARTSELL & OLIVIERI HASLER, INC. HAUGEPLASS, TOM HINSHAW, EDWARD & BARBARA IKON OFFICE SOLUTIONS IULIANO JABICO ENTERPRISES, LLC JESSICA GROCERY STORE, INC. JUSSEL, PETE KAMEDA, TERRY KELLY, STEVE KIPLINGER CALIFORNIA LETTER LAW OFFICES OF MARIE F. SANG LITTLE AMERICA HOTEL LONG BEACH MEDICAL CLINIC MACERICH PARTNERSHIP LP MCI MISSION UNIFORM MONTEREY BAY OFFICE PRODUCTS MUNCIE TRANSIT SUPPLY O'MARA, KATHLEEN PACIFIC GAS & ELECTRIC PALACE ART & OFFICE SUPPLY PALACE ART & OFFICE SUPPLY PALACE ART & OFFICE SUPPLY				
32550	04/27/09	67.46 M074	GABRIELE, BERNARD	0	26714	MED PYMT SUPP	67.46
32551	04/27/09	28.03 M040	GARBEZ, LINDA	0	26692	MED PYMT SUPP	28.03
32552	04/27/09	56.06 M100	GARCIA, SANTIAGO	0	26693	MED PYMT SUPP	56.06
32553	04/27/09	608.74 647	GFI GENFARE		26590	REV VEH PARTS	608.74
32554	04/27/09	28.03 M101	GOES, ALAN	0	26715	MED PYMT SUPP	28.03
32555	04/27/09	56.06 M041	GOUVEIA, ROBERT	0	26694	MED PYMT SUPP	56.06
32556	04/27/09	55.44 282	GRAINGER	_	26616	REPAIRS/MAINTENANCE	55.44
32557	04/27/09	72.94 M081	HALL, JAMES	0	26695	MED PYMT SUPP	72.94
32558	04/27/09	62,206.50 001035	HARRIS & ASSOCIATES	_	26681	PROF SVCS THRU 3/31	62,206.50
32559	04/27/09	1,753.50 002313	HARTSELL & OLIVIERI	7	26658	MAR TRANSCRIPTS/HRD	941.50
					26659	MAR TRANSCRIPTS/HRD	812.00
32560	04/27/09	41.42 510A	HASLER, INC.		26640	MAY EQUIP RENTAL/PT	41.42
32561	04/27/09	16.00 T190	HAUGEPLASS, TOM	-	26622	FAREBOX REFUND	16.00
32562	04/27/09	30,000.00 002116	HINSHAW, EDWARD & BARBARA	7	26678	370 ENCINAL RENT	30,000.00
32563	04/27/09	825.13 215	IKON OFFICE SOLUTIONS	_	26602	OUT RPR EQUIP	825.13
32564	04/27/09	16,784.10 002117	IULIANO	7	26672	115 DUBOIS	294.45
					26673	115 DUBOIS RENT	3,369.76
					26674	III DUBOIS	122.20
					26675	111 DUBOIS RENT	12,397.69
32565	04/27/09	2,800.00 001262	JABICO ENTERPRISES, LLC	7	26687	PROF/TECH SVCS IT	2,800.00
32566	04/27/09	2,820.54 110	JESSICA GROCERY STORE, INC.		26679	CUSTODIAL SVCS	2,820.54
32567	04/27/09	28.03 M104	JUSSEL, PETE	0	26716	MED PYMT SUPP	28.03
32568	04/27/09	246.99 M061	KAMEDA, TERRY	0	26704	MED PYMT SUPP	246.99
32569	04/27/09	226.10 001283	KELLY, STEVE		26722	VERNON RELOCATION/MB	226.10
32570	04/27/09	84.00 001401	KIPLINGER CALIFORNIA LETTER		26624	5/13-5/12 RENEWAL	84.00
32571	04/27/09	225.00 852	LAW OFFICES OF MARIE F. SANG	7	26663	WORKERS COMP CLAIM	225.00
32572	04/27/09	919.76 001280	LITTLE AMERICA HOTEL		26587	CONF:2742649	459.88
					26588	CONF: 2742648	459.88
32573	04/27/09	115.00 T189	LONG BEACH MEDICAL CLINIC		26623	MAR MEDICAL EXAM	115.00
32574	04/27/09	1,407.05 001119	MACERICH PARTNERSHIP LP	7	26677	CAPITOLA MALL RENT	1,407.05
32575	04/27/09	2.76 001936	MCI		26664	MAR PHONES	2.76
32576	04/27709	92.92 041	MISSION UNIFORM		26513	UNIF/LAUNDRY/FAC	56.73
	24 (07 (00	050 00 001 (54			26631	UNIF/LAUNDRY/PT	36.19
32577	04/27/09	250.00 001454	MONTEREY BAY OFFICE PRODUCTS		26688	MOVE COPIER TO GOLF	250.00
32578	04/27/09	884.72 288	MUNCLE TRANSIT SUPPLY	~	26551	BLDG IMP/MAINT	884.72
32579	04/27/09	28.03 M050	O'MARA, KATHLEEN	0	26696	MED PYMT SOPP	28.03
32580	04/2//09	1,020.56 009	PACIFIC GAS & ELECTRIC		26670	3/12-4/10 RESEARCH	924.34
20501	04/07/00	60 10 040			26/20	2/2/-3/26 121/ RIVER	96.22
32581	04/2//09	68.10 043	PALACE ART & OFFICE SUPPLY		26514	OFFICE SUPPLIES/FAC	17.51
					26626	OFFICE SUPPLIATIN	12.49
					26632	OFFICE SUPPLY/PT	38.10
					26641	CREDIT MEMO	-38.10
20500	01/07/00	017 00 0055		~	26642	OFFICE SUPPLY/PT	38.10
32582	04/27/09	217.29 MU57	PARHAM, WALLACE	U	26/05	MED PYMT SUPP	217.29
32583	04/27/09	28.03 M109	PEREZ, CHERYL	~	26697	MED PYMT SUPP	28.03
32584	04/2//09	180.17 M064	PETERS, TERRIE	0.	26706	MED PYMT SUPP	180.17
32585	04/27/09	28.03 M070	PICARELLA, FRANCIS	0	26707	MED PYMT SUPP	28.03
32586	04/27/09	221.50 481	PIED PIPER EXTERMINATORS, INC	•	26530	APR PEST CONTROL	183.00
					26535	APR PEST CONTROL	38.50

DATE 04/30/09 13:54

5-1.9

SANTA CRUZ METROPOLITAN TRANSIT DISTRICT CHECK JOURNAL DETAIL BY CHECK NUMBER ALL CHECKS FOR ACCOUNTS PAYABLE

CHECK NUMBER	CHECK DATE	CHECK VENDOR AMOUNT	VENDOR NAME	VENDOR TYPE	TRANS. NUMBER	TRANSACTION DESCRIPTION	TRANSACTION COMMENT AMOUNT
32588	04/27/09	217 29 M058	POTEETE, BEVERLY PROBUILD RNL DESIGN ROSSI, DENISE ROWE, RUBY SAN JOSE BLUEPRINT SANTA CRUZ AUTO TECH, INC. SANTA CRUZ AUTO PARTS, INC. SANTA CRUZ MUNICIPAL UTILITIES SANTA CRUZ SENTINEL SETON IDENTIFICATION PRODUCTS SHORT, SLOAN SILVA, EDWARDO SLOAN, FRANCIS SOQUEL III ASSOCIATES SPECIALIZED AUTO AND STATE BOARD OF EQUALIZATION STATE ELECTRIC GENERATOR TELEPATH CORPORATION THANH N. VU MD THE WESTIN LA PALOMA RESORT TOLINE, DONALD UNITED PARCEL SERVICE	0	26708	MED PYMT SUPP	217.29
32589	04/27/09	12 03 107A	PROBILLD	v	26553	PARTS & SUPPLIES	12.03
32590	04/27/09	42.434.60 904	BNL DESIGN		26684	SVCS THRU 1/31 MB	8,180.60
02000	01/2//09	12, 101100 901			26685	SVCS THRU 1/31 MB	34,254.00
32591	04/27/09	56.06 M085	ROSSI, DENISE	0	26698	MED PYMT SUPP	56.06
32592	04/27/09	28.03 M030	ROWE, RUBY	Ū	26699	MED PYMT SUPP	28.03
32593	04/27/09	662.85 001237	SAN JOSE BLUEPRINT		26682	MAR SPECS/MB	662.85
32594	04/27/09	195.07 002713	SANTA CRUZ AUTO TECH, INC.		26639	OUT RPR REV VEH	195.07
32595	04/27/09	199.31 135	SANTA CRUZ AUTO PARTS, INC.		26628	REV VEH PARTS	47.49
					26629	REV VEH PARTS	151.82
32596	04/27/09	236.84 079	SANTA CRUZ MUNICIPAL UTILITIES	3	26723	2/14-3/17 1217 RIVER	236.84
32597	04/27/09	757.08 149	SANTA CRUZ SENTINEL	0	26649	CLASSIFIED ADS-FIN	202.68
					26650	CLASSIFIED ADS-FIN	169.90
					26651	CLASSIFIED ADS-FIN	196.72
					26652	CLASSIFIED ADS-FIN	187.78
32598	04/27/09	25.31 002447	SETON IDENTIFICATION PRODUCTS		26625	NAMEPLATE/FIN	25.31
32599	04/27/09	156.17 M010	SHORT, SLOAN	0	26709	MED PYMT SUPP	156.17
32600	04/27/09	28.03 M112	SILVA, EDWARDO	0	26718	MED PYMT SUPP	28.03
32601	04/27/09	56.06 M054	SLOAN, FRANCIS	0	26700	MED PYMT SUPP	56.06
32602	04/27/09	12,116.23 001075	SOQUEL III ASSOCIATES	/	266/6	RESEARCH PARK RENT	12,116.23
32603	04/2//09	2,059.99 001232	SPECIALIZED AUTO AND		26443	OUT KPK KEV VEH	43.28
					26444	OUT RPR REV VEH	43.20
					26443	OUT FR REV VER	43.20
					26440	OUT REP REV VEN	43 28
					26448	OUT RPR REV VEH	43.28
					26449	OUT RPR REV VEH	43.28
					26450	OUT RPR REV VEH	43.28
					26451	OUT RPR REV VEH	43.28
					26452	OUT RPR REV VEH	480.14
					26454	OUT RPR REV VEH	43.28
					26455	OUT RPR REV VEH	43.28
					26633	OUT RPR REV VEH	377.11
					26634	OUT RPR REV VEH	162.84
					26635	OUT RPR REV VEH	435.26
22604	04/27/00	1 680 00 080	CENER DOADD OF FOUNT FARTON		20030	JUT RPR REV VEH	1 690 00
32604	04/27/09	1,000.00 000	STALE BOARD OF EQUALIZATION		26653	JAN-MAR USE IAA Tan-Mad og Fiiri Tay	1,000.00
32606	04/27/09	431 75 002871	STATE DUARD OF EQUALIZATION		26619	APR SVC/FNCINAL	431 75
32607	04/27/09	935 00 002805	TELEPATH CORPORATION		26604	OUT BPR FOULP	220.00
0200	01/21.05	300.00 002000			26605	OUT BPR FOUIP	220.00
					26614	OUT RPR EOUIP	165.00
				•	26620	OUT RPR EQUIP	330.00
32608	04/27/09	300.00 001165	THANH N. VU MD	7	26610	MEDICAL EXAM	75.00
					26645	MEDICAL EXAM	75.00
					26646	MEDICAL EXAM	75.00
					26647	MEDICAL EXAM	75.00
32609 (04/27/09	757.44 001282	THE WESTIN LA PALOMA RESORT		26585	CONF: 224406046	757.44
	04727709	28.03 M086	TOLINE, DONALD	0	26701	MED PYMT SUPP	28.03
32610 0	01/07/00	10 00 007		-	0.001.0		10 00

SANTA CRUZ METROPOLITAN TRANSIT DISTRICT CHECK JOURNAL DETAIL BY CHECK NUMBER ALL CHECKS FOR ACCOUNTS PAYABLE

DATE: 04/01/09 THRU 04/30/09

,

• • • • • • • • • • • • • • • • • • • •	CHECK VENDOR AMOUNT	NAME	VENDOR TRANS TYPE NUMBE	. TRANSACTION R DESCRIPTION	TRANSACTION COMMENT AMOUNT
		UNITED SITE SERVICES VERIZON BUSINESS SERVICES,INC		 7 APR FENCE RENT/D 4 MARCH PHONES 5 MARCH PHONES 6 MARCH PHONES 7 MARCH PHONES 8 MARCH PHONES 9 MARCH PHONES 9 MARCH PHONES 1 MARCH PHONES 1 MARCH PHONES 2 MARCH PHONES 3 MARCH PHONES 3 MARCH PHONES 4 MARCH PHONES 5 MARCH PHONES 5 MARCH PHONES 	UB 10.96 0.40 7.31 0.43 34.64 0.21 1.26 0.83 0.94 0.63 24.17 132.94 0.06
32615 04/27/09 32616 04/27/09	100.82 434 217.29 M076 12,176.84 001083 574.89 001223 28.03 M088 40.00 T191	VERIZON WIRELESS VONWAL,YVETTE WATSONVILLE TRANSPORTATION,IN WATSONVILLE CADILLAC, BUICK, YAGI, RANDY SECRETARY OF STATE EMP TRAINING	0 2671 C 2662 2662 0 2670	1 MARCH PT SVCS 7 REV VEH PARTS 2 MED PYMT SUPP	14.36 1.43 0.88 100.82 217.29 12,176.84 574.89 28.03 40.00 MANUAL
FOTAL	1,203,291.06	ACCOUNTS PAYABLE		TOTAL CHECKS	259 1,203,291.06

5-1.10

SANTA CRUZ METROPOLITAN TRANSIT DISTRICT

DATE: May 22, 2009

TO: Board of Directors

FROM: Angela Aitken, Finance Manager

SUBJECT: MONTHLY BUDGET STATUS REPORTS FOR MARCH 2009.

I. RECOMMENDED ACTION

That the Board of Directors accept and file the budget status reports for the month of March 2009.

II. SUMMARY OF ISSUES

- **Operating Revenues** for the month of March 2009 were \$325K or 10% over the amount of revenue expected for March 2009.
- **Consolidated Operating Expenses** for the month of March 2009 were \$568K or 17% under budget.
- **Capital Budget** spending year to date through March 2009 was \$11,938K or 40% of the Capital budget.

III. DISCUSSION

An analysis of the District's budget status is prepared monthly in order to apprise the Board of Directors of the District's actual revenues, expenses and capital in relation to the adopted operating and capital budgets for the fiscal year. The attached monthly revenue, expense and capital reports represent the status of the District's FY09 operating and capital budgets versus actual expenditures for the month.

The fiscal year has elapsed **75%**.

A. **Operating Revenue**

For the month of March 2009 revenue was \$325K or 10 % over the amount of revenue expected for the month. Revenue variances are explained in the notes at the end of the revenue report.

B. **Operating Expense by Department**

Total Operating Expenses by Department for the month of March 2009 were \$568K or 17 % under budget; 1 % over where we were in FY08. Majority of the variance is due to lower than anticipated Personnel expenses in Bus Operators and Paratransit Program, and Fuel & Lube Rev Vehicles expenses in Fleet.

C. <u>Consolidated Operating Expenses</u>

Consolidated Operating Expenses for the month of March 2009 were \$568K or 17 % under budget. Personnel Expenses, Rev Vehicle Parts and Fuels & Lube Rev Veh all contributed to the variance. Further explanation of these accounts is contained in the notes following the report.

D. <u>Capital Budget</u>

Capital Budget spending year to date through March 2009 was \$11,938K or 40 % of the Capital budget. Of this, \$3,948K has been spent of the MetroBase Maintenance Facility project, \$3,567K has been spent on the Local Bus Replacement, \$1,383K has been spent on the CNG Bus Conversions, and \$2,359K has been spent on the H17 Bus Replacement project.

IV. FINANCIAL CONSIDERATIONS

At this time, our Operating and Capital Budget are within tolerable variances.

IV. ATTACHMENTS

Attachment A:FY09 Operating Revenue for the month ending - 03/31/09FY09 Operating Expenses by Department for the month ending - 03/31/09FY09 Consolidated Operating Expenses for the month ending - 03/31/09FY09 Capital Budget Reports for the month ending - 03/31/09

Prepared by: Kristina Mihaylova



FY09 Operating Revenue For the month ending - March 31, 2009

			For the mon	th ending - March 31, 2009	
Percent of Year Elapsed -	75%	Current Period		Year to Date	YTD Year Over Year Comparison Actual
Revenue Source	Actual	Budget <u>\$ V</u>	a <u>r % Var</u> <u>Notes</u>	Actual Budget \$Var	<u>% Var FY09 FY08 \$ Var % Var</u>
Passenger Fares	\$ 275,88	32 \$ 288,157 \$ (12	.275) -4%	\$ 2,503,993 \$ 2,614,601 \$ (110,608)	-4% \$ 2,503,993 \$ 2,603,133 \$ (99,140) -4%
Paratransit Fares	\$ 23,17		603 40%	\$ 259,036 \$ 228,148 \$ 30,888	14% \$ 259,036 \$ 168,767 \$ 90,269 53%
Special Transit Fares	\$ 347,31			\$ 2,603,433 \$ 2,455,812 \$ 147,621	6% \$ 2,603,433 \$ 2,133,036 \$ 470,397 22%
Highway 17 Fares	\$ 90,32	9 \$ 74,107 \$ 16	222 .22%	\$ 787,407 \$ 697,769 \$ 89,638	13% \$ 787,407 \$ 630,497 \$ 156,910 25%
Highway 17 Payments	\$ 35,69	91 \$ 50,912 \$ (15	.221) -30%	\$ 320,003 \$ 386,483 \$ (66,480)	-17% \$ 320,003 \$ 376,790 \$ (56,787) -15%
Subtotal Passenger Revenue	\$ 772,39	01 \$ 670,631 \$ 101	760 15% 1	\$ 6,473,872 \$ 6,382,813 \$ 91,059	1% \$ 6,473,872 \$ 5,912,223 \$ 561,649 9%
					0%
Commissions	\$-	\$ 413 \$	(413) -100%	\$ 4,522 \$ 3,712 \$ 810	22% \$ 4,522 \$ 3,516 \$ 1,006 29%
Advertising Income	\$ 27,39	6 \$ 7,105 \$ 20	291 286% 2	\$ 122,255 \$ 63,945 \$ 58,310	91% \$ 122,255 \$ 197,887 \$ (76,632) -38%
Rent Income - SC Pacific Station	\$ 7,59	8 \$ 7,512 \$	86 1%	\$ 67,594 \$ 67,422 \$ 172	0% \$ 67,594 \$ 59,668 \$ 7,926 13%
Rent Income: - Watsonville: TC:	\$: 2,85	5 \$ 2,821 \$	34 1%	\$ 28,151 \$ 28,021 \$ 130	0% \$ 28,151 \$ 33,259 \$ (5,108) -15%
Rent Income - General	\$ -	\$ - \$	- 0%	\$ 12,659 \$ - \$ 12,659	100% \$ 12,659 \$ 5,090 \$ 7,569 149%
Interest Income	\$ 24,84	8 \$ 23,583 \$ 1	265 5%	\$ 326,121 \$ 236,670 \$ 89,451	38% \$; 326,121 \$ 789,931 \$ (463,810) -59%
Other Non-Transp Revenue	\$ 45	0 \$ 416 \$	34 8%	\$ 5,194 \$ 3,751 \$ 1,443	38% \$ 5,194 \$ 127,801 \$ (122,607) -96%
Sales Tax Revenue	\$ 1,183,50	3 \$ 1,130,685 \$ 52	818 5% 3	\$ 12,343,599 \$ 12,689,122 \$ (345,523)	-3% \$ 12,343,599 \$ 13,052,633 \$ (709,034) -5%
Transp Dev Act (TDA) - Op Asst	\$ 1,494,61	6 \$ 1,345,053 \$ 149	563 11% 4	\$ 4,483,848 \$ 4,334,285 \$ 149,563	3% \$ 4,483,848 \$ 4,771,527 \$ (287,679) -6%
Subtotal Other Revenue	\$ 2,741,26	6 \$ 2,517,588 \$ 223	678 9%	\$ 17,393,943 \$ 17,426,928 \$ (32,985)	0% \$ 17,393,943 \$ 19,041,312 \$ (1,647,369) -9%
					0%
FTA Sec 5307 - Op Asst	\$ -	\$	- 0%	\$ 3,426,293 \$ 3,426,293 \$ -	0% \$ 3,426,293 \$ 3,153,552 \$ 272,741 9%
Repay FTA Advance		\$	- 0%	\$ - \$ - \$ -	0% \$ - \$ - 0%
FTA Sec 5311 - Rural Op Asst	- \$	a a a 🖉 canala a a a a a a a servicia a a a servicia a a a servicia a a a a a a a a a a a a a a a a a a	- 0%	\$ 161,615 \$ 161,615 \$	0% 161,615 \$ 149,335 \$ 12,280 8%
Sec 5303 - AMBAG Funding	\$ -	\$ - \$	- 0%		100% \$ 13,259 \$ 40,578 \$ (27,319) -67%
FTA Sec 5317 - Op Assistance	\$	\$	0%	\$	0%:117,785; \$111,17,785; \$111,17,785; \$111,17,785; \$111,17,785; \$111,17,785;
Subtotal Grant Revenue	\$ -	\$\$	- 0%	\$ 3,601,167 \$ 3,587,908 \$ 13,259	0% \$ 3,601,167 \$ 3,361,250 \$ 239,917 7%
Subtotal Operating Revenue	\$ 3,513,65	7 \$ 3,188,219 \$ 325	438 10%	\$ 27,468,982 \$ 27,397,649 \$ 71,333	0% \$ 27,468,982 \$ 28,314,785 \$ (845,803) -3%
Total Operating Expenses	\$ 2,773,14	6		\$ 25,905,543	\$ 25,905,543 \$ 25,715,856
Variance	\$ 740,51	1		\$ 1,563,440	\$ 1,563,440 \$ 2,598,929
One-Time Revenue					
Transfer (to)/from Capital Reserves	¢	\$-\$	- 0%	\$ - \$ - \$ -	0% \$ - \$ - \$ - 0%
Transfer (to)/from Cash Flow Res	э - \$		- 0%	strates a strates and strates	
Transfer (to)/from W/C Reserve	\$-	\$ - \$	- 0%	S - S - S - S -	0% \$ - \$ - \$ - 0%
Transfer (to)/from Liab Ins Res	Ψ = \$		- 0%	s States - Carson - Cars	2007. The second s
Carryover from Previous Year	s -	\$-\$	- 0%	, φορογογραφικά μεταλογητικά το τραγοριστικό τη τη προγολογιατική τη τη προγολογιατική τη προγολογιατική τη προ 1 \$ - \$ - \$ - \$ -	0% \$ - \$ - \$ - 0%
,	·	· · · · · · · · · · · · · · · · · · ·		· · · · · · · · · · · · · · · · · · ·	
Subtotal One-Time Revenue	\$	\$\$	- 0%	<u>s - \$ -</u>	0% \$ - \$ - \$ - 0%
Total Revenue	\$ 3,513,657	7 \$ 3,188,219 \$ 325,	438 10%	\$ 27,468,982 \$ 27,397,649 \$ 71,333	0% \$ 27,468,982 \$ 28,314,785 \$ (845,803) -3%
Total Operating Expenses	\$ 2,773,146	3		\$ 25,905,543	\$ 25,905,543 \$ 25,715,856
Variance	\$ 740,511	1	-	\$ 1,563,440	\$ 1,563,440 \$ 2,598,929
		-			



FY09 Operating Revenue For the month ending - March 31, 2009

Percent of Year Elapsed -	75% Current Period					Year to Date				YTD Year Over Year Comparison Actual			
Revenue Source	Actual	Budget	<u>\$ Var</u>	<u>% Var No</u>	<u>otes</u>	<u>Actual</u>	<u>Budget</u>	<u>\$ Var</u>	<u>% Var</u>	<u>FY09</u>	<u>FY08</u>	<u>\$ Var</u>	<u>% Var</u>

Current Period Notes:

1) Passenger Revenue is over budget due to an increase in ridership.

2) Advertising Income is over budget due to more advertising than expected.

3) Sales Tax Revenue is slightly over budget for the month due to higher than anticipated receipts in March 2009.

4) Transp Dev Act (TDA) - Op Assist is over budget due to the December 2008 budget revision. TDA revenue projection was reduced 5 % to \$5,679,338 by RTC, while in March they paid according to the original TDA claim of \$5,978,464. We expect a reduced payment in June based on actual TDA receipts by RTC.

0-2. Q

FY09 Operating Expenses by Department For the month ending - March 31, 2009



MET	RO	Current Period	ł				Year to Date			YTD Yea Actual	r Over Year Co	mparison	
	Actual	<u>Budget</u>	<u>\$ Var</u>	<u>% Var</u>	<u>Notes</u>	Actual	Budget	<u>\$ Var</u>	<u>% Var</u>	FY09	FY08	<u>\$ Var</u>	<u>% Var</u>
Departmental Personnel Expenses													
700 - SCCIC \$		\$-\$		0%	\$	- \$	- \$	•	0% \$	- \$	- \$		0%
1100 - Administration	しって たんしん 二番 たいしたた	\$: 67,059 \$		-3%	\$.	664,918 \$	668,747 \$	(3,829)	: -1%: \$	664,918:\$	679,676 \$	(14,758)	
1200 - Finance \$		\$ 94,150 \$		0%	\$	625,817 \$	655,309 \$	(29,492)	-5% \$	625,817 \$	398,642 \$	227,175	57%
1300 Customer Service:				16%	\$	332,649 \$	337,980 \$	(5,331)		332,649 \$	298,927 \$:33,722	11%
1400 - Human Resources \$				-13%	\$	401,359 \$	432,755 \$	(31,396)	-7% \$	401,359 \$	382,353 \$	19,006	5%
1500 - Information Technology: \$				5%	\$	370,174 \$	375,766 \$	(5,592)	-1%: S	370,174 \$	361,378 \$	8,796	2%
1700 - District Counsel \$		· · · · ·	(625)	-2%	\$	317,067 \$	339,327 \$	(22,260)	-7% \$	317,067 \$	297,021 \$	20,046	7%
1800 - Risk Management \$		\$ - \$		0%	\$	- \$	- \$	poplan e l ocit	0% \$	- \$	- \$		0%
2200 - Facilities Maintenance \$	- ,	, ,		-2%	\$	713,630 \$	746,065 \$	(32,435)	-4% \$	713,630 \$	646,834 \$	66,796	10%
3100 - Paratransit Program \$		\$ 293,714 \$		-8%	\$	2,271,589 \$	2,643,426 \$	(371,837)		2,271,589 \$	2,068,415 \$	203,174	10%
3200 - Operations \$		e conjecte e	(9,459)	-5%	\$	1,449,587 \$	1,639,489 \$	(189,902)	-12% \$	1,449,587 \$	1,428,325 \$	21,262	1%
3300 - Bus Operators \$	1,105;720	\$ 1,162,881 \$		-5%	\$	9,862,574 \$		(603,356)	-6% \$	9,862,574 \$	9,469,954 \$	392,620	4%
4100 - Fleet Maintenance \$	313,747	\$ 320,343 \$	(6,596)	-2%	\$	2,779,770 \$	2,942,400 \$	(162,630)	-6% \$	2,779,770 \$	2,882,276 \$	(102,506)	-4%
9001 - Cobra Benefits	(215)	\$ 5	(215)	100%	\$	2;421 \$	- \$	2,421	100% \$	2,421 \$	(3,312) \$	5,733	-173%
9005 - Retired Employee Benefits \$	141,593	\$ 143,457 \$	(1,864)	-1%	\$	1,193,931 \$	1,291,111 \$	(97,180)	-8% \$	1,193,931 \$	1,105,235 \$	88,696	8%
9014 - Operating Grants.		\$ S		:0%	\$	\$	- \$.0%\$	- \$	- \$		0%
110020 - Operating Grants \$	- 5	\$-\$	-	0%	\$	- \$	- \$	-	0% \$	- \$	- \$	-	0%
100 - New Flyer Parts Credit \$		\$ - \$		0%	\$	• \$	- \$:0%: \$:	- \$	\$.		0%:
Subtotal Personnel Expenses \$	2,401,852	\$ 2,504,729 \$	(102,877)	-4%	\$	20,985,486 \$	22,538,304 \$	(1,552,818)	-7% \$	20,985,486 \$	20,015,724 \$	969,762	5%
Departmental Non-Personnel Exper	ises												
700 - SCCIC \$		s - s	-	0%	\$	270 \$	300 \$	(30)	-10% \$	270 \$	260 \$	10	4%
1100 - Administration			(10,430)	-37%	Ŝ	175.893 \$	272,592 \$	(96,699)		175.893 \$	504,523 \$	(328,630)	-65%
1200 - Finance \$	95,789		(7,786)	-8%	\$	651.478 \$	748,425 \$	(96,947)		651.478 \$	558,869 \$	92.609	17%
1300 - Customer Service \$, ,		(5,475)	-35%	Ś	66:261 \$	84,542 \$	(18,281)		66,261 \$	62,714 \$	3,547	6%
1400 - Human Resources \$	4.474 \$		(6,641)	-60%	S	26,349 \$	100,041 \$	(73,692)	-74% \$	26,349 \$	27,176 \$	(827)	-3%
1500 - Information Technology \$			(5,766)	-60%	Š	71,535 \$	92,295 \$	(20,760)		71,535 \$	192,059 \$	(120,524)	-63%
1700 - District Counsel \$	1.819 5		127	8%	\$	11,315 \$	15,227 \$	(3,912)	-26% \$	11,315 \$	17,209 \$	(5,894)	-34%
1800 - Risk Management \$			(19,424)	-93%	\$	35,889 5	187,497 \$	(151,608)		35,889 \$	44,701 \$	(8,812)	
2200 - Facilities Maintenance \$			(20,277)	-14%	\$	1,239,575 \$	1,312,816 \$	(73,241)	-6% \$	1,239,575 \$	371,346 \$	868.229	234%
3100 - Paratransit Program			(27,500)	-38%	\$	466,794 \$	652,734 \$	(185,940)	-28% \$	466,794 \$	567,493 \$	(100,699)	-18%
3200 - Operations \$	39,119	and the state of the state.	(8,670)	-18%		418,604 \$	392,601 \$	26,003	7% \$	418,604 \$	410,780 \$	7,824	2%
		しょうりきゅう しょうききょう	and the state of the second	-100%	Š.	4,164 \$	6,504 \$	(2,340)	그는 지수는 동안을 가지 않는다.	4,164 \$	4,793:\$	(629)	
3300 - Bus Operators 4100 - Fleet Maintenance \$	28,964 \$	マール・ステム かたい かたい	(334) (354,458)	-92%	- \$	1,738,645 \$	3,292,919 \$	(1,554,274)	-30% S	1,738,645 \$	2,937,686 \$	(1,199,041)	-41%
			(334,438)	-92 %	\$		5,252,515 \$	(1,004,274)	0% \$	1,750,040 \$	2,937,080 \$	(1,199.041)	
	\$1,015.010.010 \$	lie e els son e e els si∎es	90.05040 <mark>7</mark> 0.0360	0%	ን \$	- \$	1 \$	(1)	-100% \$	- S	1,084	(1,084).	
9005 - Retired Employee Benefits \$	•		-		÷		د ا \$			13,290 \$	- \$ (575) \$	-	0%
9014 - Operating Grants \$	1;442 \$		1;442	100%	\$	1		13,290			· · · · · · · · · · · · · · · · · · ·	13,865	-2411%
110020 - Operating Grants \$	- \$	*		0%	\$	- \$	- \$	• • • • • • • • • • • • •	0% \$	- \$	- \$	• • • • • • • • • • • • •	0%
100 - New Flyer Parts Credit \$	\$	\$		0%	\$	0.5	\$	0	100% \$	0:\$	- \$	Q	100%
Subtotal Non-Personnel Expenses 🗍 💲	371,294 \$	836,486 \$	(465,192)	-56%	\$	4,920,062 \$	7.158.494 \$	(2,238,432)	-31% \$	4,920,062 \$	5,700,128 \$	(780,066)	-14%

FY09 Operating Expenses by Department For the month ending - March 31, 2009



ME	TRO	Current Period				Year to Date			YTD Yea Actual	ar Over Year Cor	nparison	
	<u>Actual</u>	Budget	<u>\$ Var % Va</u>	<u>Notes</u>	<u>Actual</u>	<u>Budget</u>	<u>\$ Var</u>	<u>% Var</u>	FY09	<u>FY08</u>	<u>\$ Var</u>	<u>% Var</u>
<u>Total Departmental Expenses</u> 700 - SCCIC 1100 - Administration	\$ -\$:	\$-\$ \$:95,470 &	- 0% (12:293): 413%	\$ 1011010-10110-15	270 840,811	\$ 300 \$ \$\$41,338 \$	(30) (100,527)	-10% \$ -11% \$	270 \$ 840,811:\$	260 \$ 1.184,199 \$	10 (343,388):	4% -29%
1200 - Finance 1300 - Customer Service		\$ 197,725 \$	(8,011) -4% 438 1%	\$		\$ 1,403,734 \$	(126,439)	-9% \$	1,277,295 \$ 398,910 \$	957,511 \$ 361,641 \$	319,784 37,269	33% 10%
1400 - Human Resources 1500 - Information Technology	\$ 46,231 \$ 47,580	\$ 59,199 \$	(12,968) -22% (3,760) -7%		427,708 441,709	\$ 532,796 \$	(105,088)	-20% \$	427,708 \$ 441,709 \$	409,529 \$ 553,437 \$	18,179 (111,728)	4% -20%
1700 - District Counsel 1800 - Risk Management		\$ 39,395 \$	(498) -1% (19,424) -93%	\$	328,382 35,889	\$ 354,554 \$	(26,172)	-7% \$	328,382 \$ 35,889 \$	314,230 \$ 44,701 \$	14,152 (8,812)	5% -20%
2200 - Facilities Maintenance 3100 - Paratransit Program	\$ 314,348	ちきょう コート・グラック ちきろう	(22,346) -10% (51;892) -14%	3. \$	1,953,205 2,736,383	\$ 3,296,160 \$			1,953,205 \$ 2,738,383 \$	1,018,180 \$ 2,635,908 \$	935,025 102,475	92% 4%
3200 - Operations 3300 - Bus Operators	langa sana sana sana sa s	\$222,659 \$ \$1,163,215 \$	(18,129) -8% (57,495) -5%	4 \$ 5 \$	9,866,738	\$ 2,032,090 \$ \$ 10,472,434 \$	 A MERCENT REPORT OF REAL 	-8% \$ -6% \$	1,868,191 \$ 9,866,738: \$:	1,839,105 \$ 9,474,747 \$	29,086 391,991	2% 4%
4100 - Fleet Maintenance 9001 - Cobra Benefits	\$ (215):	しんりつ たたりとう かんたたた たい	(361,054) -51% (215) 100%	and a second	2,421	\$ 6,235,319 \$ \$:	(1,716,904) 2,421 (97,181)	-28% \$ 100% \$ -8% \$	4,518,415 \$ 2,421 \$ 1,193,931 \$	5,819,962 \$ (2,218) \$ 1,105,235 \$	(1,301,547) 4,639 88,696	-22% -209% 8%
9005 - Retired Employee Benefits 9014 - Operating Grants 110020 - Operating Grants	\$ 141,593 \$:	\$ 143,457 \$ \$:	(1,864) -1% 1,442 100% - 0%			\$ 1,291,112 \$ \$	(97,181)	-0% \$ 100% \$ 0% \$	13,290: \$	(575): \$		-2411% 0%
100:- New Flyer Parts Credit			- 0%	::::::::::::::::::::::::::::::::::::::	0		0	100% \$	Q. \$	\$100 - 500 -		100%
Total Operating Expenses	\$ 2,773,146	\$ 3,341,215 \$	(568,069) -17%	<u> </u>	25,905,548	\$ 29,696,797 \$	(3,791,249)	-13% \$	25,905,548 \$	25,715,852 \$	189,696	1%

** does not include depreciation

Current Period Notes:

1) Risk Management is under budget due to below budgeted settlement costs paid in March 2009.

2) Facilities Maintenance is under budget due to cost cutting measures in place.

3) Paratransit Program is under budget due to not being at full complement and less than anticipated fuel and purchased transportation costs.

4) Operations is under budget due to not being at full complement.

5) Bus Operators is under budget due to not being at full complement.

6) Fleet is under budget due to not being at full complement and less than anticipated fuel costs.



MET	RO		C	Current Perio	bd							Year to Date	9					D Ye	ear Over Year	Cor	nparison	
	l	Actual		<u>Budget</u>		<u>\$ Var</u>	<u>% Va</u>	Notes	5	Actual		Budget		<u>\$ Var</u>	<u>% Var</u>		<u>FY09</u>	Juai	FY08		<u>\$ Var</u>	<u>% Var</u>
LABOR																						
501011 Bus Operator Pay	\$	644,736	\$	703,961	\$	(59,225)	-8%		\$	5,755,198	\$	6,335,648	\$	(580,450)	-9%	\$	5,755,198	\$	5,521,236	\$	233,962	4%
501013 Bus Operator Overtime	\$	135,602	\$	131,653.	\$	3,949;	3%		::\$	1,025,152	\$	1,184,880	\$	(159,728)	-13%	\$	1,025,152	\$	1,031,304	:\$	(6,152)	-1%
501021 Other Salaries	\$	565,139	\$	497,698	\$	67,441	14%		\$	4,641,809	\$	4,525,471	\$	116,338	3%	\$	4,641,809	\$	4,441,461	\$	200,348	5%
501023 Other Overtime	\$	21;122	\$	27;47.2	.\$	(6.350)	-23%		\$:	:193;242	\$	247,245	\$	(54,003)	-22%	\$·	193,242	\$:	224,384	::\$:	(31,142)	-14%
Total Labor -	\$	1.366.599	\$	1,360,784	\$	5.815	0%		\$	11.615.401	\$	12.293.244	\$	(677,844)	-6%	\$	11,615,401	\$	11,218,385	s	397,016	4%
		1,000,000	<u> </u>	1,000,704	Ψ	0,010	0 /0		Ψ	11,010,401	<u> </u>	12,200,2-14		(011,014)			11,010,401	Ψ	11,210,000			470
FRINGE BENEFITS																						
502011 Medicare/Soc. Sec.	s	18.549	\$	17,887	\$	662	4%		s	163.233	\$	160.981	\$	2.253	1%	\$	163,233	\$	153.677	\$	9,556	6%
502021 Retirement	\$	188,999	•	, .	-	(10.818)	-5%		\$	1,674,626		1,798,353	-	(123,727)		ŝ	1.674.626		1,499,421		175,205	12%
502031 Medical Insurance	\$	454,480	\$	461,945	\$	(7,465)	-2%		S	3.846.238		4,157,449	.Ψ \$	(311.210)		ŝ	3,846,238		3,484,044		362.194	10%
502041 Dental Insurance	ŝ	39.249		41,935		(2,686)	-6%:	0.000		354,102		377.408		(23,307)		ŝ	354 102		351.667		2,435	1%
502045 Vision Insurance	\$	11.077	\$		\$	(542)	-5%	na h-fra da fa	s	100,174		104.571		(4.397)	(a) (a) (b) (b) (b)	\$	and the second second		97.608		2.566	3%
502051 Life Insurance	\$	3,571	. T .	4.181		*	-15%:		s:	32,479		37,629		(5,150)		:\$	32,479		30.698		1.781	6%
502060 State Disability	\$	17.209	\$	23,174	\$	(5.965)	-26%		\$	122,579		1 A A A A A A A A A A A A A A A A A A A	S	(85,982)	-41%	\$	122,579	\$	92,733		29,846	32%
502061 Disability Insurance	\$	18,118		19,189		(1,071)	-6%	a parte de la competencia de	\$	160,384		172,704		(12:320)		5	160.384	- T -	153,728		6,656	4%
502071 State Unemp. Ins	S	315	\$	4,461	s	(4,146)	-93%		\$	51,601		40.151	\$	11.450	29%	\$	51,601		a a construction de la construction		(1,626)	-3%
502081 Worker's Comp Ins	\$	70,582	. *		- T	しょう ざくさいろう	-15%	1,1000	\$	641,793		749.055	T -	(107,262)		\$	641,793		809,628		(167,835)	-21%
502083 Worker's Comp IBNR	\$		\$		S	(12,000) <u>)</u> .	0%	141 - 144 - 144 - 144 - 144 - 144 - 144 - 144 - 144 - 144 - 144 - 144 - 144 - 144 - 144 - 144 - 144 - 144 - 144	\$		ŝ		ŝ		0%	\$		\$		\$		0%
502101 Holiday Pay	ŝ	4.446	· ·	32,676	÷	(28,230)	-86%			275,501	-	294,068	\$	(18,567)		- \$	275,501		254,352	*	21:149	8%
502103 Floating Holiday	\$	522	\$	5,817	S	A	-91%		\$	18,164		52.351	\$	(34,187)	-65%	\$	18,164		17,889		275	2%
502109 Sick Leave		67.687	-	80,035			-15%	1.1 Car		480.059	-	/		· · ·	-28%	\$	480,059		421,352		58,707	14%
502111 Annual Leave	S	122.440	\$	135,141		(12,701)	-9%		\$	1,291,917		1.223.278	\$	68.639	6%	\$	e recent renered to	\$	1,208,155		83.762	7%
502121 Other Paid Absence	\$		\$,	:\$	1.684	16%		\$	97,284		93,204	-	4,080	4%	s.	1	\$	85,184		12,100	14%
502251 Physical Exams	\$ \$	1.275	S		.ψ. \$	168	15%		. φ. \$	5,510		9,961		(4,451)	-45%	\$	5,510		5,704		(194)	-3%
502253 Driver Lio Renewal	\$		\$	363;	· ·		-75%	a de la com	: : : : : : : :	967	· · · ·	3,264	· · ·	(2,297)		1	967		1,360		(393)	-29%
502999 Other Fringe Benefits	.φ \$	4,605		10,591	γφ.:. \$	× · ·	-57%		ŝ	53,472		95,674	÷φ.· \$	(42,201)	-44%	S	53,472		76,909		(23,437)	-30%
•	<u> </u>			· · · · · · · · · · · · · · · · · · ·	-	<u> </u>							•									
Total Fringe Benefits -	\$ 1	,035,254	\$	1,143,644	\$ (1	108,390)	-9%		S	9,370,085	\$	10.244,754	\$	(874,670)	-9%	\$	9,370,085	\$	8,797,336	\$	572,749	7%

Total Personnel Expenses -	\$ 2,401,853	\$ 2,504,428	\$ (102.575)	-4%	1	\$ 20,985,485 \$	22,537,999	\$ (1.552.513)	-7%	20.985,485	20.015.721 \$	969,764	5%



MET	RO		C	Current Perio	bd							Year to Date						D Ye tual	ar Over Year	Con	nparison	
		<u>Actual</u>		<u>Budget</u>		<u>\$ Var</u>	<u>% Var</u>	<u>Notes</u>	1	Actual		<u>Budget</u>		<u>\$ Var</u>	<u>% Var</u>		<u>FY09</u>	(uu)	<u>FY08</u>		<u>\$ Var</u>	<u>% Var</u>
SERVICES																						
503011 Acctg & Audit Fees	\$	-	\$	-	\$	-	0%		\$	81,015	\$	90,250	\$	(9,235)	-10%	\$	81,015	\$	38,665	\$	42,350	110%
503012 Admin & Bank Fees	\$	47,636	\$	49,350	\$	(1,714):	-3%	이번하다	\$	146,963	\$	156,200	\$	(9,237)	-6%	\$	146,963	\$	131,290	\$	15,673	12%
503031 Prof & Tech Fees	\$	13,073	\$	25,786	\$	(12,713)	-49%		\$	79,880	s	212,572	\$	(132,692)	-62%	\$	79,880	\$	109,047	\$	(29,167)	-27%
503032 Legislative Services	\$	7,500	\$	8,367	\$.	(867)	-10%		:\$	67,500	:\$	75,301	\$	(7,801)	-10%	\$:67,500	\$	67,970	\$	(470)	-1%
503033 Legal Services	\$	-	S	4,583	\$	(4,583)	-100%		\$	-	\$	41,249	\$	(41,249)	-100%	\$	-	\$	1,259	\$	(1,259)	-100%
503034 Pre-Employ Exams	\$.	446	\$	1,288	:\$	(842)	-65%		\$:8;912	\$	11,594	\$				8,912	\$	7,653.	\$	1,259	16%
503041 Temp Help	\$	3,960	\$	-	\$	3,960	100%		\$	86,430	\$		\$	86,430	100%	\$	86,430	\$	83,595	\$	2,835	3%
503161 Custodial Services	\$	5,372	\$	4,900.	\$	472	10%		\$	51,064	\$	44,100		6,964	16%	5	51,064		51,114	\$	(50)	0%
503162 Uniform & Laundry	\$	1,551	\$	3,546	\$	(1,995)	-56%		\$	24,950	\$	31,913	\$	(6,963)	-22%	\$	24,950	\$	29,515	\$	(4,565)	-15%
503171 Security Services	\$	27,869	\$	33,375	\$	(5,506)	-16%		\$	267,743	\$	300,375		(32,632)	-11%	\$	267,743	\$	248,224		19,519	8%
503221 Classified/Legal Ads	\$	1,283	\$	2,763	\$	(1,480)	-54%		\$	11,444	\$	21,415	\$	(9,970)	-47%	\$	11,444	\$	10,861	\$	583	5%
503222 Legal Advertising	\$		\$	tin e	\$	÷.	0%		\$	la presidente d	\$		\$	알라고 오 ~ 이 안	0%	\$	te de la t e polo	\$		\$		0%
503225 Graphic Services	\$	-	\$	416	\$	· · ·	-100%		\$	-	\$	3,749		(3,749)			-	\$		\$	-	0%
503351 Repair - Bidg & Impr	\$	4:398	\$	7,500	\$	(3,102)	-41%		\$	63,634	\$	67,500		(3,866)			63,634		65,343		(1,709)	-3%
503352 Repair - Equipment	\$	14,114		34,985	\$	(20,871)	-60%	2	\$	249,142		316,865		$(-\cdot) = - i$	-21%		249,142		127,101		122,041	96%
503353 Repair - Rev Vehicle	\$	16,015	\$	32,449	S	(16,434)	-51%	3	\$	330,355		292,041		38,314		\$	330,355		210,443		119,912	57%
503354 Repair - Non Rev Vehicle	\$	156	\$	2,500	\$	(2,344)	-94%		\$	13,889		22,500		(8,611)	-38%	\$	13,889		24,064		(10,175)	-42%
503363 Haz Mat Disposal	\$	5,234	\$	3,722	\$	1,512	41%		\$	41,594	\$	68,500	\$	(26,906)	-39%	\$	41,594	\$	23,320	\$	18,274	7.8%
Total Services -	\$	148,607	\$	215,530	\$	(66,923)	-31%		\$	1,524,516	\$	1,756,123	\$	(231,607)	-13%	\$	1,524,516	\$	1,229,464	\$	295,052	24%
MOBILE MATERIALS AND SUPPLIE	<u>s</u>																					
504011 Fuels & Lube Non Rev Veh	\$	22.019	\$	16,775	\$	5.244	31%		\$	127.645	s	150,975	\$	(23,330)	-15%	\$	127.645	\$	109,964	s	17.681	16%
504012 Fuels & Lube Rev Veh	\$	(18,357)		269,860				4	\$	1.053,660			\$ (1,340,080)			1,053,660		1,741,800		(688,140)	-40%
504021 Tires & Tubes	\$	14,262		17.083	S		-17%		\$	157,172		153,747		3,425	2%	ŝ	157,172		137,181		19,991	15%
504161 Other Mobile Supplies.	\$.94		833:	S:	(739)	-89%	dent	\$	6,578		7,497			-12%		6,578	- 1	5,363		1.215	23%
504191 Rev Vehicle Parts	\$	23,891	- N	51,275	- N	(27,384)	-53%	5	\$	220,118		461,475	\$	and the second	-52%	S	220,118		550,263		(330,145)	-60%
Total Mobile Materials & Supplies -		41,909	5	355,826		313,917)	-88%			1,565,174		3.167.435			-51%	\$	1,565,174		2,544,571		(979.397)	-38%
i otal mobile materials & Supplies -	Ψ	-1,808	Ų	000,020	φ	010,017	-0070		φ	1,000,174	<u> </u>	0,107,400	ψ (1,002,201)	-0170	<u> </u>	1,000,174	÷.	2,044,071	Ψ	(010,001)	-0070



OTHER MATERIALS & SUPPLIES 504205 Freight Out \$		<u>Budget</u>	<u>\$ Var</u>	<u>% Var Notes</u>	Actual	Budget	A 14 B 4 B 4				
504205 Freight Out \$						Buuger	<u>\$ Var % Var</u>	<u>FY09</u>	<u>FY08</u>	<u>\$ Var</u>	<u>% Var</u>
504211 Postage & Mailing\$504214 Promotional Items\$504215 Printing\$504217 Photo Supply/Processing\$504311 Office Supplies\$504315 Safety Supplies\$	- 7,398 75 2,120 331	\$ 1,887 \$ - \$ 15,733 \$ 808 \$ 7,297 \$ 2,275	\$: (32) \$ - \$ (8,335): \$ (733) \$ (5,177) \$ (1,944)	-85% \$	8.772 \$ - \$:60,989 \$ 4,503 \$ 49,014 \$ 10,728 \$	23,981 \$ 5 - \$ 76,599 \$ 5 7,274 \$ 64,571 \$ 5 20,475 \$	- 0% (15,609) -20% (2,770) -38% (15,557) -24% (9,747) -48%	\$ 8,772 \$ \$ - \$ \$ 60,969 \$ \$ 4,503 \$ \$ 49,014 \$ \$ 10,728 \$	3,354 \$ 12,272 \$ - \$ 53,479 \$ 3,088 \$ 62,329 \$ 20,456 \$	(1,666) (3,500) 7,510 1,415 (13,315) (9,728)	-50% -29% 0% 14% 46% -21% -48%
504317 Cleaning Supplies \$ 504409 Repair/Maint Supplies \$ 504421 Non-Inventory Parts \$ 504511 Small Tools \$ 504515 Employee Tool Rpicmt \$ Total Other Materials & Supplies - \$ \$	269 22	\$ 4,583 \$ 3,917 \$ 833 \$ 216	\$ (2,068)	-97% \$	39,692 \$ 45,530 \$ 3,337 \$ 1,135 \$	5 41,249 \$ 37,751 \$ 7,499 \$ 1,949 \$	(17,312) -44% (1,558) -4% (7,779 21% (4,162) -56% (814) -42% (75,897) -23%	\$ 39,692 \$ \$ 45,530 \$ \$ 3,337 \$ \$ 1,135 \$	36,675 \$ 54,863 \$ 36,706 \$ 7,034 \$ 1,019 \$ 291,275 \$	(14,236) (15,171) 8,824 (3,697) 116 (43,448)	-39% -28% -24% -53% 11% -15%
UTILITIES 505011 Gas & Electric \$ 505021 Water & Garbage \$ 505031 Telecommunications \$ Total Utilities - 5 \$	9,355	\$ 10,313 \$ 25,386	\$ (1,097) \$ 673 \$ (16,031) \$ (16,455)	-6% \$ 7%: \$ -63% \$ -30% \$	82,367 \$	92,817 \$ 105,588 \$	(18,869) -11% 7;152 8% (23,221) -22% (34,938) -10%	\$ 99,969 \$ \$ 82,367 \$	158,769 \$ 88,922 \$ 71,171 \$ 318,862 \$	(11,878) 11,047 11,196 10,365	-7% 12% 16% <u>3%</u>
CASUALTY & LIABILITY506011 Insurance - Property\$506015 Insurance - PL& PD\$506021 Insurance - Other\$506123:Settlement Costs\$506127 Repairs - Dist Prop\$Total Casualty & Liability - \$	565 (4,096)	\$::42,500: \$- \$12,500 \$-	\$- \$(11,935):	-37% \$ -5% \$ 0% \$ -95% 7 \$ 100% \$ -33% \$	711 \$:32,681: \$ (27,744) \$	382,500 \$: 801 \$ 112,500 \$ - \$	(38,457) -43% (17,786): -8% (90) -11% (79,819) -71% (27,744) 100% (163,876) -28%	:\$-32,681 :\$:	35,411 \$ 309,257 \$ 1,007 \$ 44,006 \$ (7,928) \$ 381,753 \$	14,890 :55,477 (296) (11,325) (19,816) 38,930	42% :18%: -29% -26% 250% 10%
TAXES 507051 Fuel Tax \$ 507201 Licenses & permits \$ 507999 Other Taxes \$ Total Utilities - \$ \$	1,242 655 (1,545) 352	\$ 1,113 \$ 2,183	\$ (3,728)	21% \$ -41% \$ -171% \$ -92% \$	7,301 \$ 8,869 \$ 20,163 \$ 36,333 \$	10,915 \$ 19,647 \$	(1,924) -21% (2,046) -19% 515 3% (3,454) -9%		3,801 \$ 11,793 \$ 13,315 \$ 28,909 \$	3,500 (2;924): 6,848 7,424	92% -25% 51% 26%

52.07



MET	RO		(Current Peri	od							Year to Date	е					D Ye tual	ear Over Year	Cor	nparison	
		<u>Actual</u>		<u>Budget</u>		<u>\$ Var</u>	<u>% Var</u>	Notes	8	<u>Actual</u>		<u>Budget</u>		<u>\$_Var</u>	<u>% Var</u>		FY09		FY08		<u>\$ Var</u>	<u>% Var</u>
PURCHASED TRANSPORTATION																						
503406 Contr/Paratrans	\$	13,227	\$	20,833	\$	(7,606)	-37%		\$	134,355	\$	187,497	\$	(53,142)	-28%	\$	134,355	\$	207,771	\$	(73,416)	-35%
Total Purchased Transportation -	\$	13,227	\$	20,833	\$	(7,606)	-37%		\$	134,355	\$	187,497	\$	(53,142)	-28%	\$	134,355	\$	207,771	\$	(73,416)	-35%
MISC																						
509011 Dues & Subscriptions	\$	5,483	\$	5,409		74	1%		\$	45,843	· · ·	48,681		(2,838)	-6%	\$	45,843	\$	14,696	\$	31,147	212%
509085 Advertising - Rev Product	\$		\$		\$:0%:		\$:						0%	\$		\$		\$		0%
509101 Emp Incentive Prog	\$	(3,828)		1,109		(4,937)	-445%	8	\$	7,807		30,372		(22,565)		\$	7,807		13,910		(6,103)	-44%
509121 Employee Training	\$	1,881	\$	3,111		(1,230)	-40%		\$	19,581		33,999		(A) I = 1 = 1 = 1		\$.	19,581		83,780		(64,199)	-77%
509123 Travel	\$	5,977		6,011		(34)	-1%		\$	29,827		54,099		(24,272)	-45%	\$	29,827		30,342		(515)	-2%
509125 Local Meeting Exp	\$.	698		:390		308	79%		\$.	3,655		3,510		145	4%	.\$	3,655		3,420		235	.7.%:
509127 Board Director Fees	\$	800	\$	1,100		(300)	-27%		\$	8,300		9,900		(1,600)		\$	8,300		8,900		(600)	-7%
509150 Contributions	\$		\$	54	\$	(54)	-100%		\$			486			-100%		ほうしん たたた ほうしん たたた	\$	248		(248)	-100%
509197 Sales Tax Expense	\$		\$		\$	-	0%		\$	(22)			\$		100%		(22)		(52)		30	-58%
509198 Cash Over/Short	\$	18	\$.42	\$	(24)	-57%		\$	(232)	\$	378	\$	(609)	-161%	\$	(232)	\$	1,544	9	(1,776)	-115%
Total Misc -	\$	11,029	\$	17,226	\$	(6,197)	-36%		\$	114,759	\$	181,425	\$	(66,665)	-37%	\$	114,759	\$	156,788	\$	(42,029)	-27%
LEASES & RENTALS																						
512011 Facility Rentals	\$	59,533	\$	59,138	\$	395	1%		\$	535,844	\$	532,242	\$	3,602	1%	\$	535,844	\$	523,547	\$	12,297	2%
512061 Equipment Rentals	\$	426	\$	2,676.	\$	(2,250)	-84%		:\$	11,338	\$	21,834	\$	(10,496)	-48%	\$	11;338	\$	17,195		(5,857)	-34%
Total Leases & Rentals -	\$	59,959	\$	61,814	\$	(1,855)	-3%		\$	547,182	\$	554,076	\$	(6,894)	-1%	\$	547,182	\$	540,742	\$	6,440	1%
Total Non-Personnel Expenses -	\$	371,293	\$	836,786	\$ ((465,493)	-56%		\$	4,920,056	\$	7,158,792	\$ ((2,238,735)	-31%	\$	4,920,056	\$	5,700,135	\$	(780,079)	-14%
TOTAL OPERATING EXPENSE -	ŝ	2,773,146	\$	3,341,215	S ((568,069)	-17%		\$	25,905.542	\$	29,696,790	\$ ((3,791,249)	-13%	S	25,905,542	¢	25,715,856		189.686	1%
	<u> </u>	**	÷	010411210	Ψ ((000,000)	17.70		<u> </u>	**	Ŷ	20,000,100	Ψ ((0,701,240)	1070	Ŷ	**	÷	**	<u> </u>	103,000	170
** does not include depreciation																						

Current Period Notes:

1) Total Personnel Expenses are below budget due to not being at full complement.

2) Repair - Equipment is under budget due to periodic payments made for annual maintenance contracts.

3) Repair - Rev Vehicle is under budget due to cost cutting measures in place.

4) Fuels & Lube Rev Veh is under budget due to the CNG conversion and the resulting economies in fuel consumption.

5) Rev Veh Parts is under budget due to the use of the New Fiyer Parts Credit.

6) Other Materials and Supplies is under budget due to cost cutting measures in place.

7) Settlement costs are under budget due to less than anticipated settlement costs for the month.

A	<u> </u>				FY09 ated Operating th ending - N	g Expenses //arch 31, 2009						
	METRO	Current Period	l			Year to Date				D Year Over Year (ctual	Comparison	
	Actual	Budget	<u>\$ Var</u>	<u>% Var</u> <u>Notes</u>	<u>Actual</u>	Budget	<u>\$ Var</u>	<u>% Var</u>	<u>FY09</u>	FY08	<u>\$_Var</u>	<u>% Var</u>

8) Emp Incentive Program is under budget due to the credit of \$4,000 for employee, board and retiree holiday party reimbursement.



FY2009 CAPITAL BUDGET For the month ending - March 31, 2009

METRO	YTD Actual	FY09 Budget	Re	emaining Budget	% Spent YTD
Grant-Funded Projects					
MetroBase Maintenance Facility	\$ 3,948,109	\$ 3,605,404	\$	(342,705)	110%
MetroBase Operations Facility	\$ 2,737	\$ 9,404,019	\$	9,401,282	0%
Locai Bus Replacement	\$ 3,566,858	\$ 3,572,932	\$	6,074	100%
CNG Bus Conversions	\$ 1,382,989	\$ 3,410,000	\$	2,027,011	41%
Pacific Station Project	\$ 154,551	\$ 3,176,077	\$	3,021,526	5%
H17 Bus Replacement	\$ 2,358,396	\$ 2,359,050	\$	654	100%
Facility Camera Security System	\$ -	\$ 220,000	\$	220,000	0%
Bus Camera Project	\$ -	\$ 205,000	\$	205,000	0%
Trapeze Pass Interactive Voice Response System	\$ -	\$ 91,141	\$	91,141	0%
Replace Dispatch Console	\$ 18,048	\$ 25,000	\$	6,952	72%
Subtotal Grant Funded Projects	\$ 11,431,688	\$ 26,068,623	\$	14,636,935	44%
District Funded Projects					
IT Projects					
Replace Fleet & Facilities Maintenance Software	\$ -	\$ 470,000	\$	470,000	0%
Upgrade District Phone System	\$ 26,175	\$ 100,000	\$	73,825	26%
GFI Data Warehouse Project: Phase I	\$ -	\$ 65,000	\$	65,000	0%
Replace 4 Windows and 1 Sun Server	\$ 49,496	\$ 50,000	\$	504	99%
Trapeze Pass Customer Certification Software	\$ -	\$ 46,000	\$	46,000	0%
ATP - Hastus Run Time Analysis Program - IT/OPS	\$ 18,695	\$ 19,264	\$	569	97%
Upgrade GFI software to System 7 Version 2	\$ 4,416	\$ 17,000	\$	12,584	26%
(2) Laptops (1) IT (1) Financial Analyst	\$ 3,551	\$ 4,500	\$	949	79%
FMLA Tracking Software	\$ -	\$ 4,000	\$	4,000	0%
Portable Projector w/case	\$ 1,955	\$ 2,000	\$	45	98%
Facilities Repair & Improvements					
Bus Stop Improvements	\$ 11,670	\$ 100,000	\$	88,330	12%
Replace Roof - Watsonville Transit Center Main Building	\$ -	\$ 50,000	\$	50,000	0%
Patch, Reseal, and Restripe - Greyhound Lot	\$ -	\$ 21,390	\$	21,390	0%
Digital ID Card Processing Equipment	\$ -	\$ 17,000	\$	17,000	0%
HVAC - WTC	\$ 13,200	\$ 1	\$	(13,200)	100%
Patch, Reseal, Restripe - Cavallaro Transit Center (SVT)	\$ -	\$ 7,550	\$	7,550	0%
Patch, Reseal, Restripe - Soquel Park & Ride Lot	\$ -	\$ 5,650	\$	5,650	0%
Reseal Operations Facility Roof-FY08 - Retention Invoice	\$ 2,663	\$ 2,663	\$	1	100%
Add Alarm Audio/Visual - OPS Bldg	\$ 1,744	\$ -	\$	(1,744)	100%



FY2009 CAPITAL BUDGET For the month ending - March 31, 2009

MIE TRO	YTD Actual	FY09 Budget	Re	emaining Budget	<u>% Spent YTD</u>
<u>Revenue Vehicle Replacement</u>					
Rebuild Bus Engines - 1998 Fleet	\$ 136,650	\$ 129,302	\$	(7,348)	106%
Trilogy Bike Racks (7) w/assembly kits	\$ 13,380	\$ 15,000	\$	1,620	89%
Non-Revenue Vehicle Replacement					
DGS Fees - Last FY Purchase	\$ 1,651	\$ ~	\$	(1.651)	100%
Maint Equipment					
Replace Repeater for Davenport	\$ -	\$ 15,000	\$	15,000	0%
Portable Steam Cleaner - Transit Center cleaning	\$ 10,081	\$ 11,207	\$	1,126	90%
Battery Powered Walk Behind Sweeper - Pacific Station	\$ 5,285	\$ 5,500	\$	215	96%
Wet/Dry Vac - Pacific Station, & other Metro facilities	\$ 3,928	\$ 4,200	\$	272	94%
Decelerometer w/Printer	\$ 1,242	\$ 1,323	\$	81	94%
2000 Watt Generator	\$ 1,095	\$ 1,200	\$	105	91%
Office Equipment					
NONE	\$ -	\$ -	\$	-	0%
Admin					
Purchase & Renovation of Vernon Bldg	\$ 199,595	\$ 2,962,139	\$	2,762,544	7%
Subtotal District Funded Projects	\$ 506,471	\$ 4,126,889	\$	3,620,417	12%
TOTAL CAPITAL PROJECTS	\$ 11,938,159	\$ 30,195,511	\$	18,257,353	40%



FY2009 CAPITAL BUDGET For the month ending - March 31, 2009

METRO	YTD Actual	FY09 Budget	<u>Re</u>	maining Budget	<u>% Spent YTD</u>
CAPITAL FUNDING					
Federal Capital Grants	\$ 765,019	\$ 3,158,343	\$	2,393,323	24%
State/Other Capital Grants (STIP)	\$ 6,582,989	\$ 8,610,000	\$	2,027,011	76%
State/Other Capital Grants (1B PTMISEA)	\$ 2,922,429	\$ 4,404,019	\$	1,481,590	66%
State/Other Capital Grants (TCRP)	\$ 154,551	\$ 832,410	\$	677,859	19%
State Security Bond Funds (1B)	\$ 18,048	\$ 440,505	\$	422,457	4%
STA Funding (Current Year)	\$ -	\$ 528,833	\$	528,833	0%
STA Funding (Prior Year)	\$ 756,791	\$ 2,066,267	\$	1,309,476	37%
Alternative Fuel Conversion Fund	\$ 462,000	\$ 462,000	\$	-	100%
District Reserves (Lawsuit & Sakata Proceeds)	\$ 276,332	\$ 6,440,577	\$	6,164,245	4%
Capital Reserves	\$ -	\$ 3,252,557	\$	3,252,557	0%
TOTAL CAPITAL FUNDING	\$ 11,938,159	\$ 30,195,511	\$	18,257,351	40%



AGENDA MAY 20, 2009 - 6:00 PM PACIFIC STATION CONFERENCE ROOM 920 PACIFIC AVENUE, SANTA CRUZ, CALIFORNIA

- 1. ROLL CALL
- 2. AGENDA ADDITIONS/DELETIONS
- 3. ORAL/WRITTEN COMMUNICATION
 - a. Santa Cruz Metropolitan Transit District Re: Discount Fare Policy
 - b. E & D TAC Re: Federal Funding
- 4. CONSIDERATION OF APPROVAL OF MINUTES OF APRIL 15, 2009
- 5. ACCEPT AND FILE RIDERSHIP REPORT FOR FEBRUARY 2009
- 6. ACCEPT AND FILE PARACRUZ OPERATIONS STATUS REPORT FOR JANUARY 2009
- 7. REPORT BY MAC REPRESENTATIVE TO OTHER TRANSIT RELATED MEETINGS
- 8. DISCUSSION OF "GOT HEADWAYS" AS AN ADVERTISING ITEM
- 9. DISCUSSION OF CUSTOMER SERVICE REPRESENTATIVES AND BUS OPERATORS
- **10. DISTRIBUTION OF MAC VOUCHERS**
- 11. COMMUNICATIONS TO METRO GENERAL MANAGER
- **12. COMMUNICATIONS TO METRO BOARD OF DIRECTORS**
- **13.ITEMS FOR NEXT MEETING AGENDA**
- **14. ADJOURNMENT**

NEXT MEETING: WEDNESDAY, JUNE 17, 2009, AT 6:00 PM PACIFIC STATION CONFERENCE ROOM

5-4

SANTA CRUZ METROPOLITAN TRANSIT DISTRICT

Minutes - METRO Advisory Committee (MAC)

March 18, 2009

The METRO Advisory Committee (MAC) met on Wednesday, March 18, 2009 in the Pacific Station Conference Room located at 920 Pacific Avenue in Santa Cruz, California.

Chair Naomi Gunther called the meeting to order at 6:06 p.m.

1. <u>ROLL CALL</u>:

MEMBERS PRESENT

Naomi Gunther, Chair Dennis "Pop" Papadopulo Stuart Rosenstein Dave Williams

MEMBERS ABSENT

Mara Murphy Robert Yount, Vice Chair

VISITORS PRESENT

Peter Scott, SCCRTC Bicycle Committee Rick Hyman

STAFF PRESENT

Ciro Aguirre, Operations Manager Margaret Gallagher, District Counsel April Warnock, Paratransit Superint.

2. AGENDA ADDITIONS/DELETIONS

Margaret Gallagher asked that item 9 be moved to next month.

3. ORAL/WRITTEN COMMUNICATION

Written:

None.

Oral:

Dave Williams notified MAC members that Watsonville City Council member, Dale Skillicorn, passed away last week. Mr. Skillicorn was the METRO Board Member that appointed him to MAC.

4. CONSIDERATION OF APPROVAL OF MINUTES OF FEBRUARY 18, 2009

ACTION: MOTION: DAVE WILLIAMS SECOND: STUART ROSENSTEIN

ACCEPT AND FILE MINUTES OF THE FEBRUARY 18, 2009 MEETING AS PRESENTED.

Motion passed with Mara Murphy and Vice Chair Robert Yount being absent.

5-4.2

Minutes – METRO Advisory Committee March 18, 2009 Page 2 of 4

ITEM #10 WAS TAKEN OUT OF ORDER

10. REVIEW OF BICYCLES ON FIXED ROUTE BUSES POLICY

Margaret Gallagher distributed an updated draft of the policy, which is attached to the file copy of these minutes. She explained that METRO's intent is to make one comprehensive policy and to accommodate as many bicycles as possible on the bus without disrupting passenger service. She explained the modifications to the policy in items 4.09 (f) and (g) were to avoid conflict.

After discussion of items 4.09 (f) and (g) Margaret Gallagher stated these items should apply to all bikes not just the standard size bicycles and should be under 4.10 and 4.11.

There was discussion regarding the criteria of size and placement of the folding bicycles, mobility devices having priority over bicycles in the securement area, the determination and reasoning of the routes that allow standard size bicycles inside the bus under certain circumstances, locations of Highway 17 Express bicycle boarding, the outside luggage bin area and putting this information on the redesigned web site.

Margaret Gallagher said METRO staff met with someone from the SCCRTC Bicycle Committee and tested the folding bike on the bus. She would like any comments or input for the policy. It was suggested that UCSC, Cabrillo College and High School students be contacted as a resource for input as they use bicycles as a means of transportation.

11. CONSIDERATION OF FIXED ROUTE HOLIDAY SERVICE

Ciro Aguirre distributed copies of AB2766 Grant Application for Holiday Service, Memorandum of Unmet Needs Recommendations, Draft 2007 Unmet Transit/Paratransit Needs-METRO and Staff Report Public Hearing: Consideration of Adoption of the List of Unmet Transit and Paratransit Needs to be Submitted to the Santa Cruz County Regional Transportation Commission, which is attached to the file copy of these minutes.

At the request of Stuart Rosenstein the above documentation was distributed and explained by Ciro Aguirre in regards to Holiday Service.

METRO's Grant/Legislative Analyst did research at this time there aren't any grants available for this service.

12. DISTRIBUTION OF MAC VOUCHERS

Ciro Aguirre distributed METRO MAC vouchers to the MAC members at this time.

ITEM #8 WAS TAKEN OUT OF ORDER

8. DISCUSSION OF METRO'S WEB SITE

April Warnock stated Jabico, Inc. is the web site consultant that was awarded the contract for the redesign of METRO's web site. There have been meetings with each department within METRO to go over the concept and get feedback and input to relay to Jabico, Inc.

Volunteers have come forward to help with ADA compliance requirements and beta task.

METRO is very concerned that the web site be user friendly. The web site will be compartmentalized for each department to post their own information.

5. <u>ACCEPT AND FILE RIDERSHIP REPORT FOR NOVEMBER AND DECEMBER</u> 2008

No comments.

6. ACCEPT AND FILE PARACRUZ OPERATIONS STATUS REPORT FOR NOVEMBER 2008

There was some discussion of the drop in service from October to November and what the Eligibility Charts are comprised of.

7. REPORT BY MAC REPRESENTATIVE TO OTHER TRANSIT RELATED MEETINGS

None.

9. <u>REVIEW OF SERVICE ANIMALS ON FIXED ROUTE, PARATRANSIT VEHICLES</u> <u>AND METRO'S FACILITIES POLICY</u>

This item was moved to next month at the request of Margaret Gallagher.

13. COMMUNICATIONS TO METRO GENERAL MANAGER

None.

14. COMMUNICATIONS TO METRO BOARD OF DIRECTORS

None.

15. ITEMS FOR NEXT MEETING AGENDA

 Review of Service Animals on Fixed Route, Paratransit Vehicles and METRO's Facilities Policy Minutes – METRO Advisory Committee March 18, 2009 Page 4 of 4

ADJOURN

There being no further business, Chair Naomi Gunther thanked everyone for participating and adjourned the meeting at 7:26 p.m.

Respectfully submitted,

K. Blight

KAREN BLIGHT Administrative Assistant

SANTA CRUZ METROPOLITAN TRANSIT DISTRICT

DATE: May 22nd, 2009

TO: Board of Directors

FROM: April Warnock, Paratransit Superintendent

SUBJECT: METRO PARACRUZ OPERATIONS STATUS REPORT

I. RECOMMENDED ACTION

This report is for information only - no action requested

II. SUMMARY OF ISSUES

- METRO ParaCruz is the federally mandated ADA complementary paratransit program of the Transit District, providing shared ride, door-to-door demand-response transportation to customers certified as having disabilities that prevent them from independently using the fixed route bus.
- METRO assumed direct operation of paratransit services November 1, 2004.
- Operating Statistics and customer feedback information reported are for the month of February 2009.
- ParaCruz Performance Goals are reflected in the Comparative Statistics Table in order to better compare actual performance.
- A breakdown of pick-up times beyond the ready window is included.
- At the January 23rd, 2008 METRO Board of Directors meeting, Staff was requested to provide additional information on the number of ParaCruz in-person eligibility assessments in comparison to past years, since implementation.

III. DISCUSSION

METRO ParaCruz is the federally mandated ADA complementary paratransit program of the Transit District, providing shared ride, door-to-door demand-response transportation to customers certified as having disabilities that prevent them from independently using the fixed route bus.

METRO began direct operation of ADA paratransit service (METRO ParaCruz) beginning November 1, 2004. This service had been delivered under contract since 1992.

At the January 23rd, 2008 METRO Board of Directors meeting Staff was requested to provide additional information on the number of ParaCruz eligibility assessments conducted each year since in-person eligibility assessments started August 2002. In person Eligibility assessments

Board of Directors Board Meeting May 22nd, 2009 Page 2

were initiated while METRO's ADA Paratransit was a service contracted with Community Bridges. METRO ParaCruz has been administered in-house since October 2004. Attachment G illustrates the differences of the number of assessments conducted each year, separated into each category of Eligibility determinations.

There has been discussion regarding ParaCruz on-time performance. It was noted that most statistical data continues to show improvement, the reported percentage of pick ups performed within the "ready window" has remained relatively consistent, hovering at roughly 90%. Staff was requested to provide a break down reflecting pick-ups beyond the "ready window".

The table below displays the percentage of pick-ups within the "ready window" and a breakdown in 5-minute increments for pick-ups beyond the "ready window".

	February 2008	February 2009
Total pick ups	6777	7150
Percent in "ready window"	94.57%	94.36%
1 to 5 minutes late	.44%	2.41%
6 to 10 minutes late	.35%	1.52%
11 to 15 minutes late	.21%	.94%
16 to 20 minutes late	.18%	.42%
21 to 25 minutes late	.04%	.10%
26 to 30 minutes late	.04%	.14%
31 to 35 minutes late	.01%	.06%
36 to 40 minutes late	.03%	.03%
41 or more minutes late		
(excessively late/missed trips)	.09%	.03%
Total beyond "ready window"	5.43%	5.64%

During the month of February 2009, ParaCruz received two (2) compliments, and three (3) Customer Service complaints. Two (2) of the complaints were valid, and one (1) were not valid.

As a way to monitor performance for selected items, two new columns have been added to the Comparative Operating Statistics Table. They are titled, respectively, 'Performance ' and 'Performance Goals'. These new columns identify what the average is for the unpredictable factors, and performance goals that we have established for reported items where performance is a critical indicator to ParaCruz' efficiency.

IV. FINANCIAL CONSIDERATIONS

NONE

Board of Directors Board Meeting May 22nd, 2009 Page 3

V. ATTACHMENTS

Attachment A:Comparative Operating Statistics Table for February 2009.Attachment B:Number of Rides Comparison ChartAttachment C:Shared vs. Total Rides ChartAttachment D:Mileage Comparison ChartAttachment E:Year To Date Mileage ChartAttachment F:Daily Drivers vs. Subcontractor ChartAttachment G:Eligibility Charts

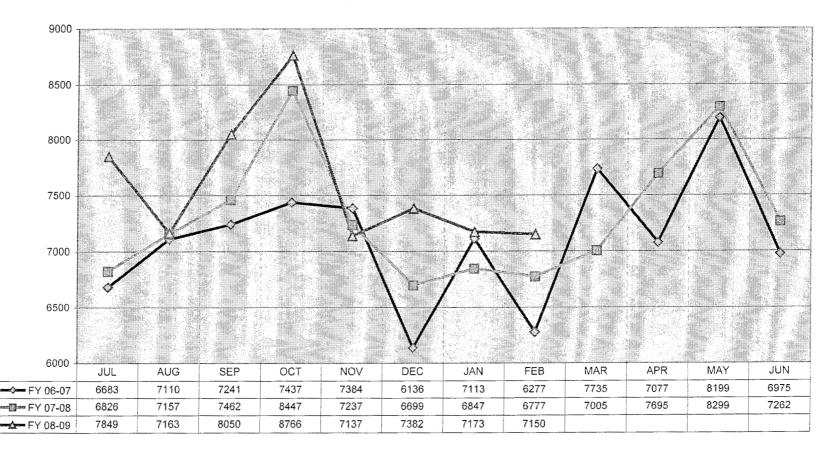
.



Board of Directors Board Meeting May 22nd, 2008

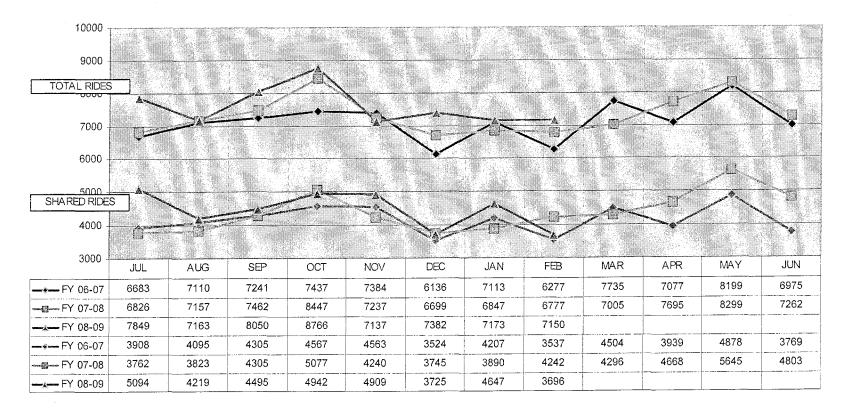
Comparative Operating Statistics This Fiscal Year, Last Fiscal Year through February 2009.

					Performance	Performance
	Feb 08	Feb 09	Fiscal 07-08	Fiscal 08-09	Averages	Goals
Requested	7281	7677	61,989	65,373	8197	
Performed	6777	7150	57,452	60,569	7569	
Cancels	17.35%	16.11%	16.68%	18.03%	17.95%	
No Shows	2.38%	2.92%	2.44%	2.82%	2.79%	Less than 3%
Total miles	44,106	50,584	378,263	410,771	50,406	
Av trip miles	4.83	5.40	5.10	5.12	5.04	
Within ready						
window	94.57%	94.36%	93.79%	93.96%	94.30%	92.00% or better
Excessively late/missed trips	2	2	24	27	2.92	Zero (0)
Call center volume	5837	6166	49,823	47,040	6334	
Call average seconds to answer	27	31	29	33	30.17 seconds	Less than 2 minutes
Hold times less than 2 minutes	96%	96%	96%	96%	96%	Greater than 90%
Distinct riders	769	796	1,546	1,543	795	
Most frequent rider	41 rides	52 rides	342 rides	273 rides	56 rides	
Shared rides	72.5%	61.5%	65.7%	63.8%	67.00%	Greater than 60%
Passengers per rev hour	2.09	2.08	2.44	2.10	2.13	Greater than 1.6 passengers/hour
Rides by supplemental providers	8.25%	4.78%	15.30%	8.61%	10.02%	No more than 25%
Vendor cost per ride	\$21.19	\$21.74	\$22.79	\$23.04	\$22.77	
ParaCruz driver cost per ride (estimated)	\$23.15	\$23.41	\$23.96	\$24.68	\$25.54	
Rides < 10 miles	70.74%		71.95%	70.92%	71.1%	
Rides > 10	29.26%		28.05%	29.08%	28.9%	



NUMBER OF RIDES COMPARISON CHART

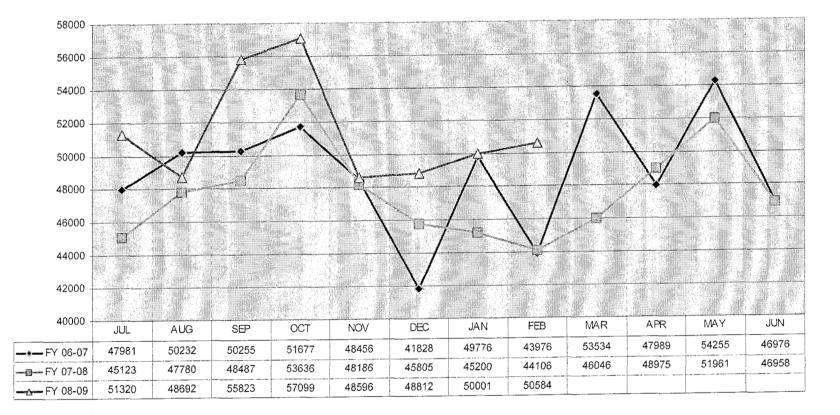
Attachment B



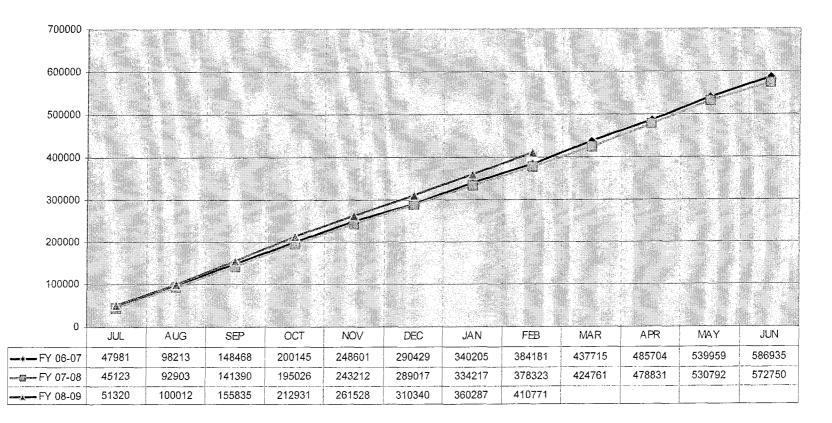
TOTAL vs. SHARED RIDES

Attachment C

MILEAGE COMPARISON



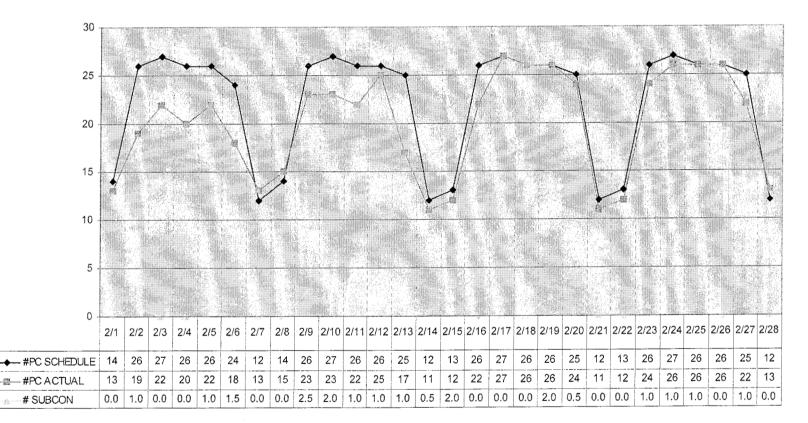
YEAR TO DATE MILEAGE COMPARISON



Attachment E

5.5.el

DAILY DRIVER vs. SUBCONTRACTORS



5-5.41

Attachment **E**



OUT OF DATABASE	UNRESTRICTED	RESTRICTED	RESTRICTED	TEMPORARY	VISITOR	DCSD	TOTAL
		CONDITIONAL	TRIP BY TRIP				
1/1/2005 to 12/31/2005	189	30	12	33	6	283	553
1/1/2006 to 12/31/2006	466	39	24	47	17	384	977
1/1/2007 to 12/31/2007	264	26	19	53	22	173	557
1/1/2008 to 12/31/2008	308	17	19	57	18	58	477

INTO DATABASE	UNRESTRICTED	RESTRICTED	RESTRICTED	TEMPORARY	VISITOR	TOTAL	DENIED
		CONDITIONAL	TRIP BY TRIP				
1/1/2005 to 12/31/2005	428	16	34	48	6	532	28
1/1/2006 to 12/31/2006	356	13	47	49	17	482	4
1/1/2007 to 12/31/2007	442	29	93	46	22	632	6
1/1/2008 to 12/31/2008	400	59	57	23	18	557	12

MONTHLY ASSE	SSMENTS - 2009					
	UNRESTRICTED	RESTRICTED	RESTRICTED	TEMPORARY	DENIED	TOTAL
		CONDITIONAL	TRIP BY TRIP			
JANUARY	30	5	0	9	2	46
FEBRUARY	28	2	0	5	1	36

NUMBER OF ELIC	SIBLE RIDERS
YEAR	ACTIVE
2005	5336
2006	5315
2007	4820
2008	4895

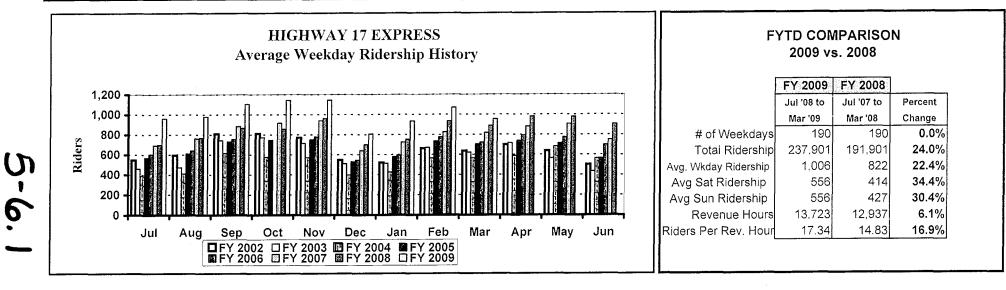
HIGHWAY 17 EXPRESS OPERATING STATISTICS SUMMARY

FISCAL YEAR 2009

MONTHLY	Jul-2008	Aug-2008	Sep-2008	Oct-2008	Nov-2008	Dec-2008	Jan-2009	Feb-2009		May-2009	Jun-200
Total Ridership	25,909	26,183	27,827	31,546	28,009	21,008	24,835	25,969	26,615		
Avg. Weekday Ridership	959	977	1,101	1,142	1,142	805	933	1,066	955		
Avg. Saturday Ridership	540	566	550	625	567	422	559	580	590		
Avg. Sunday Ridership	531	565	500	697	660	324	488	584	649		
Total Service Days	31	31	30	31	30	31	31	28	31		
Number of Weekdays	22	21	21	23	18	22	21	20	22		
Number of Saturdays	4	5	4	4	5	4	5	4	4		
Numbers of Sundays	5	5	5	4	7	5	5	4	5		
Revenue Hours	1,485	1,451	1,468	1,633	1,456	1,592	1,562	1,453	1,625		

QUARTERLY		Q1	Q2	Q3	Q4
Total Ridership		79,919	80,563	77,419	
Avg. Weekday Ridership	1	1,012	1,024	983	
Avg. Saturday Ridership		553	540	575	
Avg. Sunday Ridership		532	564	573	
Revenue Hours		4,403	4,681	4,639	

FYTD	Jul-2008	Aug-2008	Sep-2008	Oct-2008	Nov-2008	Dec-2008	Jan-2009	Feb-2009	Mar-2009	Apr-2009	May-2009	Jun-2009
Total Ridership	25,909	52,092	79,919	111,465	139,474	160,482	185,317	211,286	237,901			
Avg. Weekday Ridership	959	968	1,012	1,046	1,063	1,018	1,006	1,013	1,006			
Avg. Saturday Ridership	540	554	553	570	569	547	549	552	556			
Avg. Sunday Ridership	531	548	532	567	592	549	540	545	556			
Revenue Hours	1,485	2,936	4,403	6,037	7,492	9,084	10,646	12,098	13,723			



Santa Cruz METRO March 2009 Ridership Report

ROUTE	Miles	Hours	UC Student	UC Staff Faculty	Cabrillo	Full Fare	Tickets	Cash S/D Riders	Dav Pass	S/D Dav Pass	Passes/ Free Rides	P. Shores/ Other Fares	Total Ridership	Passengers Per Mile	Passengers Per Hour	Wheelchair	Bike
10	5,332.67	447.33	27,214		242	818	30	66		6				5.85		25	
13	1,868.64	159.80	10,706		92	272	3	18	2	1	340		11,957	6.40		2	
15	6,490,12	545.10	34.963		296	738	8	46	10	4	945	28	38,441	5.92	70.52	18	1,29
16	14,865.36	1,225.75	79,210		880	2,918	45	191	24	11	3,036	75		6.04	73.23	32	
19	5,545.53	410.94	22,505		309	833	8	92	10	9	1,225	29	26,234	4.73	63.84	11	
3	2,499.64	181.13	579		413	568	20	154	19	38	1,307	89	3,267	1.31	18.04	10	6
4	1,556.61	161.33	224	61	219	431	91	307	10	32	3,598	175	5,148	3.31	31.91	46	13
7	1,146.20	102.67	160	38	113	130	9	15	12	18	749	20	1,264	1.10	12.31	7	1
9	477.00	25.30	36		4	134	10	0	1	0	204	16	422	0.88	16.68	0	
12A	223,79	16.15	926	54	6	23	1	1	0	0	14	1	1,026	4.58	63.53	0	
20	5,921.76	394.59	18.601	730	485	1,041	28	126	19	15	1,771	143	22,959	3.88	58.18	9	
27x	1,194.76	102.00	3,484	213	22	63	0	3	2	0	83	0	3,870	3.24	37.94	0	25
31	2,344.80	121.73	57	75	207	612	15	23	6	4	838	13	1,850	0.79	15.20	10	10
32	786.32	46.57	34	8	38	230	5	10	1	2	379	16	723	0.92	15.53	1	
33	523.53	24.15	0		6	100	11	2	0	0	308	14	453	0.87	18.76	0	
34	293.16	18.54	0	0	2	99	0	0	0	0	167	1	269	0.92	14.51	0	
35	37,850.47	1,898.15	1,355	442	3,432	12,557	365	1,306	258	110	22,822	656	43,303	1.14	22.81	17	1,47
40	2,406.04	97.56	31	12	31	623	6	56	7	14	827	15	1,622	0.67	16.63	0	
41	3,136.19	130.33	397	120	127	589	9	30	17	5	578	15	1,887	0.60	14.48	3	
42	3,276.97	121.42	184	26	82	450	3	60	2	4	317	8	1,136	0.35	9.36	1	
53	1,224.96	86.53	5		55	210	5	56	7	2	428	10	798	0.65	9.22	19	
54	1,775.49	103.33	17	17	238	239	2	61	3	4	440	6	1,027	0.58	9.94	7	
55	2,966.92	201.67	41	44	2,340	575	25	117	12	35	1,746	34	4,969	1.67	24.64	61	
56	2,316.38	102.30	3	10	431	273	9	83	5	1	532	17	1,364	0.59	13.33	6	
66	6,342.23	548.64	1,443	307	1,198	6,096	135	671	106	71	8,233	203	18,463	2.91	33.65	129	
68	4,909.78	402.23	1,370	312	679	2,557	82	364	46	27	5,336	105	10,878	2.22	27.04	71	
68N	1,784.95	128.56	430	59	254	805	13	59	0	0	954	15	2,589	1.45	20.14	3	
69	3,628.61	328.46	1,238	357	742	2,724	110	393	49	37	5,168	153	10,971	3.02	33.40	61	27
69A	14.153.92	763.58	1,276	472	1,273	8,896	329	1,324	102	128	9,615	471	23,886	1.69	31.28	185	
69N	1,825.89	146.65	488	69	591	829	23	76	2	4	1,153	16	3,251	1.78	22.17	17	14
69W	13,835.68	774.07	1,422	471	6,032	8,510	213	975	107	70	10,256	316	28,372	2.05	36.65	142	
70	3,165.91	260.33	350	113	4,583	1,519	68	233	34	27	3,017	121	10,065	3.18	38.66	30	20
71	48,200.28	2,758.56	2,792	1,158	17,156	26,278	850	3,195	333	254	27,947	1,357	81,320	1.69	29.48	432	
72	5,786.09	279.77	6		351	1,708	30	345	37	28	1,419	47	3,985	0.69	14.24	15	
74	3,538.68	207.17	7	37	141	1,623	59	288	11	30	1,088	.94	3,378	0.95	16.31	19	
75	6,378.84	384.25	18		426	3,734	61	588	54	72	2,448	0		1.17	19.38	41	15
76	1,471.74	77.58	11	12	29	384	9	73	4	7	409	0	938	0.64	12.09	6	
79	1,726.19	100.83	10	9	171	609	34	224	27	41	906	0		1.18	20.14	52	
88	771.85	77.34	10	0	2	13	4,402	7	0	1	1,356	0	5,791	7.50	74.88	43	
91x	6,082.92	261.64	148	128	1,543	1,318	117	97	56	17	1,756	0	5,180	0.85	19.80	5	h
UC Supp.	1,528.20	94.35	6,091	307	12	52	1	4	2	0	49	10	6,528	4.27	69.19	1	11
Night Owl	1,609.39	129.84	3,800	53	38	202	0	3	0	0	119	1	4,216	2.62	32.47	0	11
TOTAL	232,764.44	14,448.22	221,642	14,117	45,291	92,383	7,244	11,742	1,414	1,129	124,958	4,326	524,246	2.25	36.28	1,537	15,30
			VTA/SC		ECO	Fuli		S/D	17	Passes/				Passengers			
ROUTE			Day Pass		Pass		Tickets		Day Pass				RIDERSHIP	Per Mile	Per Hour	Wheelchair	Bike
17	47 572 09	1,529.48	43	95	270	11,515	571	1,413	135	11,960			26,002	0.55	17.00	47	840

Santa Cruz METRO March 2008 Ridership Report

			Passes/	UC	UC Staff	Full		Cash S/D	S/D	0.1.111-	Total	Passengers	Passengers Per Hour	W/C	Bike
ROUTE	Miles	Hours	Free Rides	Student	Faculty	Fare	Day Pass	Riders	Day Pass	Cabrillo 123	Ridership 25,878	Per Mile 4.81	57,46	32	830
10	5,376.02	450.33	978	21,692	2,161	796 201	12	49	33	60	10.653	6.06	70.83	3	345
13	1,758,72	150.40	364 926	9,342	667		1	22	3	222	35,305	5.78	68.85		1,072
15	6,108.08	512.80	2.721	31,596 70,948	1,585 3,843	894 3,196	27	104	25	641	81,612	5.33	64.68	24	2,580
16	15,312.91	1,261.69 426.39	1,228	19,519	1,225	852	15	78	15	142	23,121	4.02	54.23	4	717
<u>19</u>	5,753.24	426.39	1,228	645	1,225	690	25	137	37	336	3,626	1.52	20.97	11	54
3	2,386.02	153,99	3,334	267	58	497	13	275	29	150	4,929	3,32	32,01	56	116
7	1,485,86	98.01	776	188	37	174	- 13	45	13	108	1,383	1.26	14.11	12	35
9	455.32	24.15	194	53	32	67	1	43	1	16	376	0.83	15.57		7
9 12A	210.62	15.20	134	660	122	39		3		4	852	4.05	56.05		41
20	6,261,48	417.29	1,331	16,699	900	1,102	22	115	14	486	20,905	3.34	50.10	8	620
27	1,124,48	96.00	46	3,190	239	71	1	3		16	3,570	3.17	37.19	1	165
31	2,238.22	115.14	894	62	107	635	23	23	2	74	1,868	0.83	16.22	14	112
32	750,58	44,46	213	12	11	275	2	7	2	39	575	0.77	12,93	5	11
33	398.88	18,40	101	1		92	<u>-</u>		-	3	215	0.54	11.68		3
34	223.36	14.13	148			98			-	2	248	1.11	17.55	-	4
35	39.261.09	1.968.70	21,318	1,308	587	14.688	334	1,209	141	1,662	42,023	1.07	21.35	103	1,897
40	2,521.78	102.52	555	20	5	650	4	31	6	32	1,343	0.53	13.10	-	34
41	3,103,38	128.83	696	307	70	602	8	40	3	92	1,869	0.60	14.51	1	180
42	3,501,81	130.01	326	138	15	354	1	56	1	94	1,018	0.29	7,83	1	63
53	1,169.28	82.59	644	5	11	266	10	85	8	41	1,077	0.92	13.04	37	39
54	2,217,30	128,49	348	40	14	222	4	46	2	103	787	0.35	6.12	7	21
55	2,832,06	192,51	1,543	24	29	670	18	142	20	1,057	3,553	1.25	18,46	68	86
56	2,211,09	97.65	575	17	11	323	21	34	4	348	1,346	0.61	13.78	13	25
66	6,742.09	580.29	7,291	1,169	470	5,744	150	736	61	597	16,601	2.46	28.61	188	484
68	5,177,50	423.04	5,046	1,277	344	3,083	73	448	64	449	10,995	2.12	25.99	108	300
68N	1,914.25	137.42	1,001	333	45	986	-	67	1	99	2,552	1.33	18.57	13	137
69	3,507.44	316.79	4,186	1,004	372	3,130	52	407	35	402	9,777	2.79	30.86	63	305
69A	15,029.86	807.34	9,281	1,118	618	10,507	139	1,107	114	741	24,495	1.63	30.34	255	867
69N	1,742.90	139.99	941	366	81	926	1	75		356	2,780	1.60	19.86	19	153
69W	14,596.18	812.77	10,101	1,138	517	9,854	115	958	95	3,450	26,808	1.84	32.98	217	972
70	2,302,48	189.33	2,059	334	91	1,097	21	123	12	2,715	6,594	2.86	34.83	31	231
71	50,343.92	2,878.99	26,408	2,316	1,438	28,696	346	3,341	254	10,350	75,591	1.50	26.26	461	3,433
72	5,523.08	267.06	1,246	10	34	1,731	38	279	17	151	3,592	0.65	13.45	22	28
74	3,402.08	197.76	753	9	25	1,738	7	250	23	123	3,032	0.89	15.33	29	36
75	6,805.74	410.75	2,132	12	64	3,726	77	531	49	206	6,986	1.03	17.01	66	122
76	2,102.48	110.83	403	74	23	493	8	79	10	6	1,122	0.53	10.12	9	20
79	1,647.72	96.24	817	3	22	702	14	192	37	111	1,966	1.19	20.43	69	18
88	825.10	82.68	367	11	3	4			1	3	3,892	4.72	47.07		233
91	5,659,16	234.47	1,617	101	193	1,581	63	97	25	996	4,885	0.86	20.83	9	233
JC Supplemental	1,257.75		43	3,379	150	47	2	4		15	3,642	2.90	46.27		/9
	ļ	┝キ										·			
Unknown			118	17	1	3	3	6	10	35	379		20 50	1,959	- 16,478
TOTAL	236,335.42	14,557.03	114,528	189,404	16,380	101,502	1,672	11,225	1,167	26,656	473,819	2.00	32.53	1,928	10,476

		···	Monthly	VTA/SC		Full	17	S/D		ECO		Passengers	Passengers		
ROUTE			Pass	Day Pass	CalTrain	Fare	Day Pass	Riders	METRO	Pass	RIDERSHIP	Per Mile	Per Hour	W/C	Bike
17	44,733.08	1,448,73	10,705	44	56	10,436	117	1,372	7,980	187	24,034	0.54	16.59	41	1,282

Night Owl	4,647.00		
		March Ridership	502,500
		March Revenue	\$ 238,262.90
TOTAL	4,647.00		

5-7.2

BUS OPERATOR LIFT TEST *PULL-OUT*

MARCH 2009

VEHICLE CATEGORY			AVG # AVAIL. FOR SERVICE	AVG # IN	AVG # SPARE BUSES	AVG # LIFTS OPERATING	% LIFTS WORKING
		IN GARAGE			BUSES		
FLYER/LOW FLOOR - 35'	18	2	16	10	6	10	100%
FLYER/LOW FLOOR - 40'	12	_2	10	6	4	6	100%
FLYER/HIGHWAY 17 - 40'	7	0	7	0	7	0	100%
ORION/HIGHWAY 17 - 40'	11	3	8	6	2	6	100%
CNG/HIGHWAY 17 - 40'	5	0	5	4	1	4	100%
CNG NEW FLYER - 40'	18	2	16	14	2	14	100%
DIESEL CONVERSION - 35'	15	4	11	11	0	11	100%
DIESEL CONVERSION - 40'	14	3	11	9	2	9	100%
GILLIG/SAM TRANS - 40'	10	3	7	3	4	3	0%
GOSHEN	1	0	1	1	0	1	100%
TROLLEY	1	0	1	0	1	0	100%

PASSENGER LIFT PROBLEMS

MONTH OF MARCH 2009

BUS #	DATE	DAY	REASON
9804 LFF 35	2-Mar	Monday	Curb side securement bar not bolted to post.
2202 CNG LFF 40	2-Mar	Monday	No warning sound on ramp deployment - does not always deploy.
9820 LFF 40	3-Mar	Tuesday	Kneel switch loose.
9808 LFF 35	3-Mar	Tuesday	When lifting the bus from it's kneel position it does not beep.
9816 LFF 35	9-Mar	Monday	Curbside restraing bar is broken.
9830 LFF 40	9-Mar	Monday	Ramp will not deploy automatically.
9818 LFF 35	10-Mar	Tuesday	Ramp switch does not always work.
2802 17 CNG 40	10-Mar	Tuesday	Kneel having problems coming back up.
2305 17 ORI 40	11-Mar	Wednesday	Kneel not working well.
2311 17 ORI 40	12-Mar	Thursday	No alarm beeps when kneeling or deploying lift.
9810 LFF 35	13-Mar	Friday	Wheel chair ramp will not deploy, have to lift by hand
2220 D/C LF 35	17-Mar	Tuesday	Ramp will not deploy
2802 17 CNG 40	17-Mar	Tuesday	Kneeling button will not raise bus.
2305 17 ORI 40	18-Mar	Wednesday	Lift has no beeping and takes a long time to raise up.
2813 LF	22-Mar	Sunday	To raise seat for wheel chairs street side area, very difficult, both side facing seats actually.
2202 CNG LFF 40	24-Mar	Tuesday	Kneel switch needs to be flipped to "RaSe"?? Before the bus will kneel when switched to kneel.
9801 LFF 35	30-Mar	Monday	Ramp deploys does not rise back into bus.
2205 CNG LFF 40	31-Mar	Tuesday	Ramp is not stowing properly

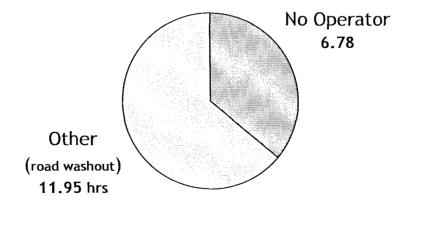
F G C LF GM CG CN	New Flyer Gillig Champion Low Floor Flyer GMC CNG SR855 & SR854
CN	0.0000 0.0000
OR	Orion/Hwy 17

Note: Lift operating problems that cause delays of less than 30 minutes.

5-7.4

Dropped Ser	vice for	FY09
--------------------	----------	------

	FY	′07	FΥ	′08	FY09		
	Dropped	Dropped	Dropped	Dropped	Dropped	Dropped	
	Hours	Miles	Hours	Miles	Hours	Miles	
July	5.02	96.88	5.53	90.97	81.53	1482.81	
August	15.02	276.46	4.93	110.45	1.13	23.95	
September	11.30	160.72	9.00	191.05	11.50	194.51	
October	37.52	540.19	9.52	122.24	29.75	555.98	
November	37.55	477.48	3.32	45.89	11.60	59.92	
December	6.08	143.84	18.97	241.87	1.58	26.64	
January	12.24	188.23	49.20	453.86	0.97	10.95	
February	13.07	188.23	53.53	717.31	25.18	488.75	
March	7.13	133.30	22.50	315.63	18.73	452.08	
April	4.85	43.67	40.75	586.55			
May	16.00	241.42	16.40	246.82			
June	62.19	802.29	52.05	882.35			
TOTAL	227.96	3,292.71	285.70	4,004.99	181.99	3,295.58	
	Dropp	ed Service I	3reakdown 1	for March 20)09		



DATE: May 22, 2009

TO: Board of Directors

FROM: Angela Aitken, Finance Manager

SUBJECT: UNIVERSITY OF CALIFORNIA – SANTA CRUZ MONTHLY SERVICE-MARCH 2009 VERSUS MARCH 2008

I. RECOMMENDED ACTION

This report is for information purposes only. No action is required

II. SUMMARY OF ISSUES

- There were sixteen (16) school-term days in both 2009 and 2008.
 - Revenue received from UCSC was \$281,990.96 versus \$248,308.68; an increase of 13.6%
 - System-wide UCSC ridership increased by 12.2%
 - Total student ridership increased by 14.4%
 - Total Faculty/Staff ridership decreased by 14.0%
 - Average Student ridership per school-term day increased by 14.4%
 - Average Faculty/Staff ridership per weekday decreased by 5.4%

HI. DISCUSSION

For the month of March 2009, there were sixteen (16) school-term days. Winter school-term service concluded on March 19 at the end of the Winter Quarter. School-term service began for Spring Quarter on March 30.

UCSC Revenue increased a total of \$33,682.28; or 13.6%. UCSC ridership for all METRO service was up 12.2% compared to March 2008. This includes an 14.4% increase in student ridership and a 14.0% decrease in Faculty/ Staff ridership.

Please see attached graphs that will depict average UCSC Student and Faculty/Staff ridership increasing by 14.4% and decreasing by 5.4% respectively.

IV. FINANCIAL CONSIDERATIONS.

Overall UCSC revenue is over budget by 6.2% as of March 2009.

Board of Directors Board Meeting of May 22, 2009 Page 2

V. ATTACHMENTS

Attachment A:	Total UCSC Monthly Revenue
Attachment B:	Total UCSC Ridership
Attachment C:	Monthly UCSC Ridership
Attachment D:	Total UCSC Student Ridership
Attachment E:	Total UCSC Faculty/Staff Ridership

Prepared by: Erich Friedrich

Total UCSC Monthly Revenue

			¹ 4 <u>-</u>		FY 08 UCSC	Re	venue					
Date	Regular Student Bill	Regular Staff Bill	Night Owl Bill	Su	ipplemental Bill		27x	TOTAL		Last Year	% Change	\$ Change
Jul-07	\$ 33,024.00	\$ 15,920.00	<u>, , , , , , , , , , , , , , , , , , , </u>					\$ 48,944.00	\$	46,696.41	4.8%	\$ 2,247.59
Aug-07	\$ 38,130.53	\$ 17,149.80						\$ 55,280.33	\$	54,014.10	2.3%	\$ 1,266.23
Sep-07	\$ 101,639.55	\$ 16,690.11	\$ 2,433.63	\$	4,176.42	\$	1,501.57	\$ 126,441.28	\$	170,754.64	-26.0%	\$ (44,313.36
Oct-07	\$ 331,758.64	\$ 20,061.49	\$ 7,658.98	\$	8,740.07	\$	5,020.67	\$ 373,239.85	\$	314,022.57	18.9%	\$ 59,217.28
Nov-07	\$ 247,552.14	\$ 16,527.66	\$ 6,321.47	\$	3,205.48	\$	5,018.58	\$ 278,625.33	\$	253,496.74	9.9%	\$ 25,128.59
Dec-07	\$ 119,753.81	\$ 12,320.21	\$ 4,731.24	\$	4,824.85	\$	2,820.60	\$ 144,450.71	\$	76,128.86	89.7%	\$ 68,321.85
Jan-08	\$ 256,740.31	\$ 17,162.30	\$ 10,939.02	\$	2,683.50	\$	3,671.21	\$ 291,196.34	\$	277,066.89	5.1%	\$ 14,129.45
Feb-08	\$ 276,028.54	\$ 18,729.40	\$ 13,041.41	\$	4,439.97	\$	4,601.84	\$ 316,841.16	\$	256,817.50	23.4%	\$ 60,023.66
Mar-08	\$ 209,758.69	\$ 17,772.03	\$ 8,550.08	\$	7,601.47	\$	4,626.41	\$ 248,308.68	\$	210,515.59	18.0%	\$ 37,793.09
Apr-08	\$ 297,663.63	\$ 20,042.00	\$ 13,705.06	\$	7,208.57	\$	5,651.21	\$ 344,270.47	\$	272,972.83	26.1%	\$ 71,297.64
May-08	\$ 275,379.83	\$ 19,473.42	\$ 12,965.34	\$	9,079.77	\$	6,163.16	\$ 323,061.52	\$_	294,166.80	9.8%	\$ 28,894.72
Jun-08	\$ 127,125.79	\$ 16,138.87	\$ 4,122.59	\$	4,842.39	\$	3,027.40	\$ 155,257.04	\$	148,913.76	4.3%	\$ 6,343.28
FY 2008 Totals	\$ 2,314,555.46	\$ 207,987.30	\$ 84,468.82	\$	56,802.49	\$	42,102.65	\$ 2,705,916.71	\$;	2,375,566.69	13.9%	\$330,350.02
					FY 09 UCSC	Re	venue					•
Date	Regular	Regular Staff	Night Owl	Su	pplemental		27x	TOTAL		Last Year	% Change	\$ Change
Date	Student Bill	Bill	Bill	1	Bill							
Jul-08	\$ 40,787.95	\$ 14,367.08		\$	9,719.80			\$ 64,874.83	\$	48,944.00	32.5%	\$ 15,930.83
Aug-08	\$ 43,773.78	\$ 16,273.16	-	\$	10,973.81		-	\$ 71,020.75	\$	55,280.33	28.5%	\$ 15,740.42
Sep-08	\$ 151,871.29	\$ 18,162.59	\$ 3,763.96	\$	2,563.82	\$	2,007.46	\$ 178,369.12	\$	126,441.28	41.1%	\$ 51,927.84
Oct-08	\$ 408,791.24	\$ 21,030.79	\$ 13,538.41	\$	1,999.52	\$	5,435.42	\$ 450,795.38	\$	373,239.85	20.8%	\$ 77,555.53
Nov-08	\$ 274,825.68	\$ 15,381.16	\$ 10,512.74	\$	5,500.47	\$	3,989.36	\$ 306,220.05	\$	278,625.33	9.9%	\$ 27,594.72
Dec-08	\$ 129,527.31	\$ 11,581.57	\$ 4,892.43	\$	3,560.21	\$	2,118.85	\$ 149,561.52	\$	144,450.71	3.5%	\$ 5,110.81
Jan-09	\$ 324,761.80	\$ 15,605.62	\$ 11,679.83	\$	297,04	\$	3,803.13	\$ 356,147.42	\$	291,196.34	22.3%	\$ 64,951.08
Feb-09	\$ 313,712.45	\$ 16,053.38	\$ 12,788.37	\$	893.73	\$	4,582.22	\$ 348,030.15	\$	316,841.16	9.8%	\$ 31,188.99
Mar-09	\$ 256,439.79	\$ 16,335.68	\$ 7,795.60	\$	1,419.89	\$	4,529.94	\$ 281,990.96	\$	248,308.68	13.6%	\$ 33,682.28
Apr-09								\$ -				\$ -
May-09								\$ -				\$
Jun-09								\$ -				\$ -
	\$ 1,944,491.29	\$144,791.03	\$ 64,971.34	\$	36,928.29	\$	26,466.38	\$ 2,207,010.18	\$ '	1,883,327.68	17.2%	\$323,682.50

Attachment A

Total UCSC Ridership

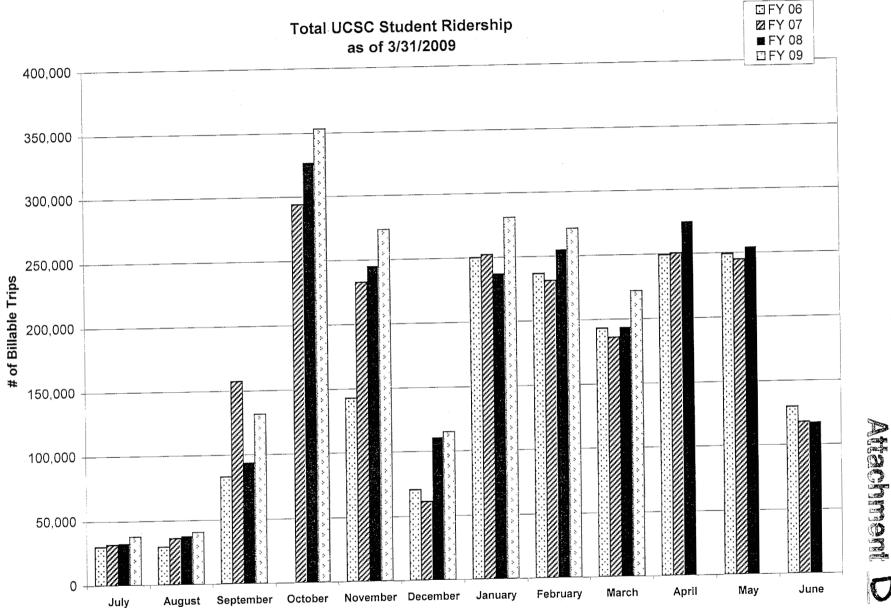
						FY 08 UC	SC Ridershi	p					
Year	July	August	September	October	November	December	January	February	March	April	Мау	June	Total
Student	32,666	37.753	93.856	326,808	244,940	110,576	237,057	254,874	193,683	274,851	254,275	117,383	2,178,722
Staff	15,702	16,980	15,412	19.072	15,761	11,376	15,846	17,292	16,410	18,506	17,981	14,902	195,240
Total	48,368	54,733	109,268	345,880	260,701	121,952	252,903	272,166	210,093	293,357	272,256	132,285	2,373,962
10101					Percentage	Difference Be	tween This Y	ear and Last	Year		100 A.		
Student	3.2%	4.8%	-40.3%	11.2%	5.4%	80.8%	-5.9%	10.3%	4.1%	9.8%	3.9%	-0.3%	4.0%
Staff	-12.1%	-20.1%	-15.9%	-1.1%	-5.2%	-2.9%	-7.9%	2.0%	-1.4%	7.9%	-3.6%	-0.8%	-5.5%
Total	-2.3%	-4.4%	-37.7%	10.4%	4.7%	67.4%	-6.0%	9.8%	3.7%	9.7%	3.4%	-0.3%	3.2%
, otai	21075					FY 09 UC	SC Ridershi	p					
Year	July	August	September	October	November	December	January	February	March	April	Мау	June	Total
Student	37,662	40.419	131,263	353,320	273,202	114,975	280,693	271,143	221,642				1,724,319
Staff	13,266	15,026	15,698	18,177	15,302	11,263	13,488	13,875	14,119				130,214
Total	50,928	55,445	146,961	371,497	288,504	126,238	294,181	285,018	235,761	0	0	0	1,854,533
					Percentage	Difference Ele	tween This Y	ear and Last	Year	16			
Student	15.3%	7.1%	39.9%	8.1%	11.5%	4.0%	18.4%	6.4%	14.4%				
Staff	-15.5%	-11.5%	1.9%	-4.7%	-2.9%	-1.0%	-14.9%	-19.8%	-14.0%				
Total	5.3%	1.3%	34.5%	7.4%	10.7%	3.5%	16.3%	4.7%	12.2%				
		l		All UC	C Trips	FY 08	FY 09						
	· · · ·				dent	1,532,213	1,724,319	12.5%					
					aff	127,441	130,214	2.2%					
		l			TAL	1,659,654	1,854,533	11.7%					

Attachment **B**

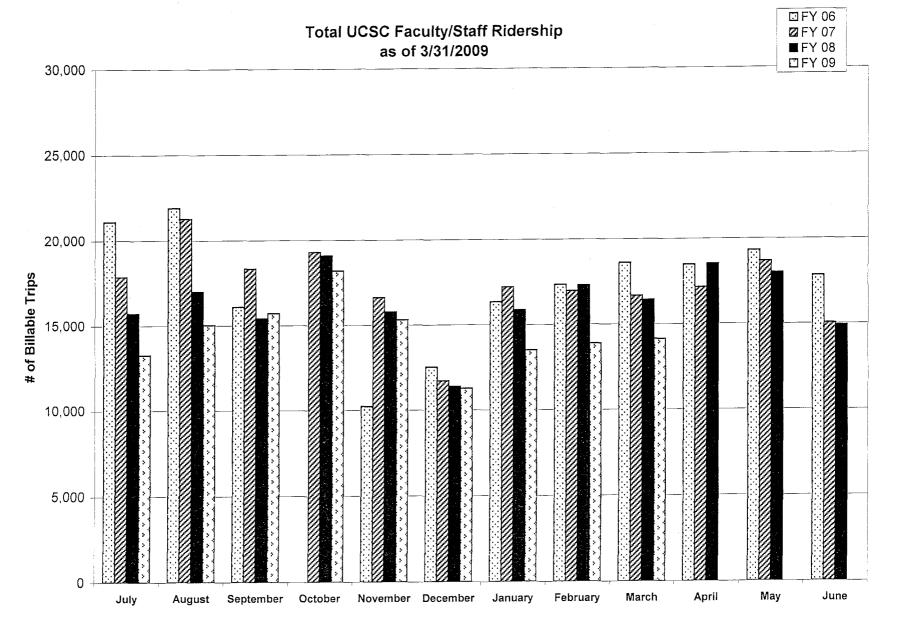
Monthly UCSC Ridership

March 2009	Stud	lent Riders	ship	Faculty/ Staff Ridership			Ŭ	Student R chool Terr	-	Average Faculty/Staff Ridership <i>Per Weekday</i>		
	FY 09	FY 08	%	FY 09	FY 08	%	FY 09	FY 08	%	FY 09	FY 08	%
Regular Service	208,267	182,791	13.9%	13,546	15,990	-15.3%	13,016.7	11,424.4	13.9%	677.3	726.8	-6.8%
Supple- mental	6,091	3,379	80.3%	307	150	104.7%	380.7	211.2	80.3%	15.4	6.8	125.1%
Night Owl	3,800	4,323	-12.1%	53	31	71.0%	237.5	270.2	-12.1%	2.7	1.4	88.1%
27x	3,484	3,190	9.2%	213	239	-10.9%	217.8	199.4	9.2%	10.7	10.9	-2.0%
TOTAL	221,642	193,683	14.4%	14,119	16,410	-14.0%	13,852.6	12,105.2	14.4%	706.0	745.9	-5.4%

Attachment C







5-8. cl

Attachment E

DATE: May 22, 2009

TO: Board of Directors

FROM: Angela Aitken, Finance Manager

SUBJECT: UNIVERSITY OF CALIFORNIA – SANTA CRUZ WINTER QUARTER 2009 SERVICE UPDATE

I. RECOMMENDED ACTION

This report is for information purposes only. No action is required

II. SUMMARY OF ISSUES

- UCSC Winter service began on January 5, 2009 and ended on March 20, 2009
- There were fifty-four (54) school-term days for Winter service 2009 versus fifty-two (52) school-term days for Winter service 2008.
- Overall UCSC ridership increased by 8.82%
- Student trips for Winter 2009 increased by 10.7% versus Winter 2008.
- Faculty/staff trips for Winter decreased by 17.9% versus Winter 2008.

III. DISCUSSION

UCSC's Winter Quarter started January 5, 2009 and ended on March 20, 2009 showing an 8.82% increase in overall ridership versus Winter Quarter 2008. The ridership data reiterates the current trend of double digit percent increases (10.7%) in student ridership that coincides with double digit percent decreases (17.9%) in faculty/staff ridership. The data shows that student and faculty/staff ridership figures are becoming more inversely related meaning that as student ridership continues to increase, faculty/staff ridership will decrease. This inverse relationship is most likely due to faculty and staff opting out of riding mass transit because most UCSC service is at capacity with students already.

West side service (Route 20 and Route 20D Supplemental) to the University continues to maintain a demand growth that is approaching current service capacity. Please see Attachments A through C for statistical and graphical evidence regarding Routes 20 and 20D. The 27x express route has dropped in every ridership category since Winter Quarter 2008. Also Night Owl service has stagnated in ridership among students but has seen significant ridership increases among UC faculty and staff.

IV. FINANCIAL CONSIDERATIONS

Revenue from UCSC service is reflected in the FY09 & FY10 Budget. As of February 2009 UCSC service revenue is 1.9% over budget.

Board of Directors Board Meeting of May 22, 2009 Page 2

V. ATTACHMENTS

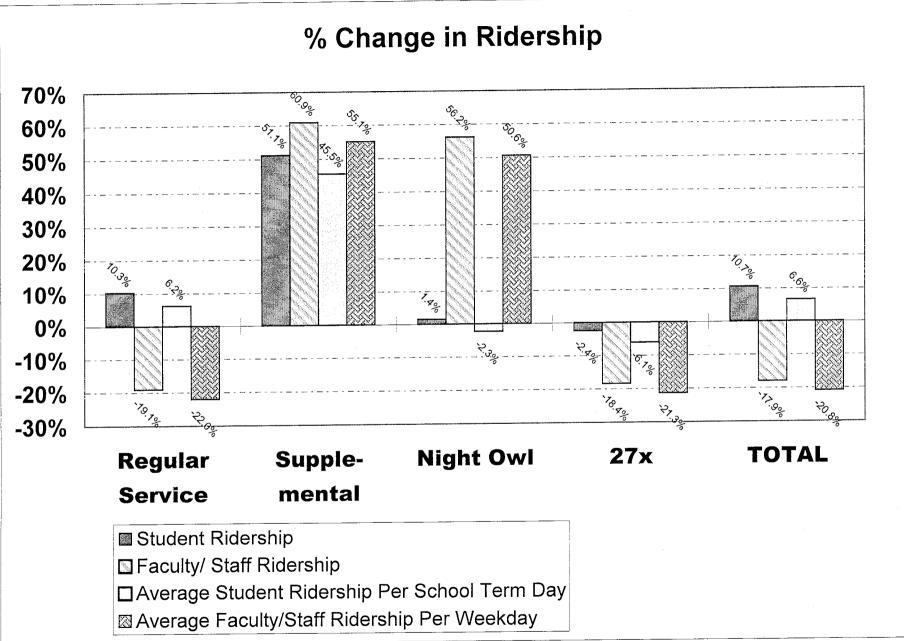
Attachment A:	UC Ridership Chart
Attachment B:	UC Percent Change in Ridership
Attachment C:	UC Ridership by University Routes

Prepared By: Erich R. Friedrich

Winter 2009	Sti	udent Riders	hip	Faculty/ Staff Ridership			Average Stud	lent Ridership Term Day	Per School	Average Faculty/Staff Ridership <i>Per</i> Weekday		
	FY 09	FY 08	%	FY 09	FY 08	%	FY 09	FY 08	%	FY 09	FY 08	%
Regular Service	690,091	625,897	10.3%	35,888	44,356	-19.1%	12,779.5	12,036.5	6.2%	640.9	821.4	-22.0%
Supple- mental	20,294	13,429	51.1%	933	580	60.9%	375.8	258.3	45.5%	16.7	10.7	55.1%
Night Owl	13,072	12,886	1.4%	164	105	56.2%	242.1	247.8	-2.3%	2.9	1.9	50.6%
27x	12,670	12,988	-2.4%	625	766	-18.4%	234.6	249.8	-6.1%	11.2	14.2	-21.3%
TOTAL	736,127	665,200	10.7%	37,610	45,807	-17.9%	13,632.0	12,792.3	6.6%	671.6	848.3	-20.8%

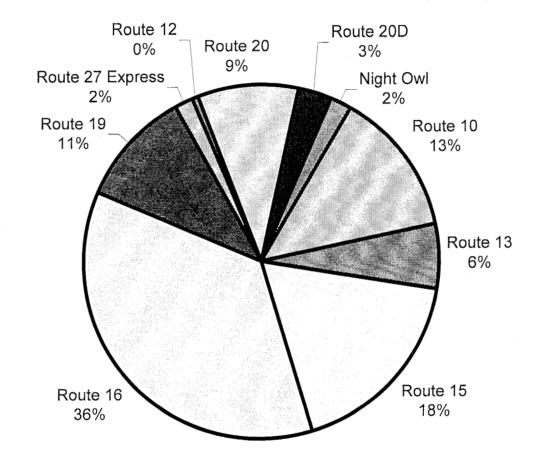
	FY 09	FY 08	%
Grand Total	773,737	711,007	8.82%

Attachment A



5-9.61

UC Ridership by University Routes



Attachment C

5-9.cl

- **DATE:** May 22, 2009
- **TO:** Board of Directors
- **FROM:** Ciro F. Aguirre, Manager of Operations

SUBJECT: CONSIDERATION OF THE FINANCIAL IMPACT OF LOST REVENUE BY THE REDUCTION OF STUDENT FARE RATES.

I. RECOMMENDED ACTION

No action is required. This report is for informational purposes only.

II. SUMMARY OF ISSUES

- On March 26, 2009 METRO received a letter dated March 24, 2009 from the California Rural Legal Assistance, Inc. (CRLAI) written on behalf of the parents located in the Stewart Avenue area of Watsonville.
- School bus service to Pajaro Valley High is unavailable to the students from Stewart Avenue due to school budget constraints.
- CRLAI letter requests that the METRO Board of Directors consider a more affordable fare of \$0.50 \$0.75 per ride to assist parents with transportation needs for their children.
- METRO currently offers four discounts for children and youths 17 years of age and under.
- California State Budget Act signed into law February 20, 2009 eliminates State Transit Assistance (STA) funding through 2013. Reduction in local economy tax receipts further impacts METRO's Operating budget, reducing METRO's ability to implement further fare discounts beyond what is currently available.
- This report is for information purposes only. No action is requested

III. DISCUSSION

On March 26, 2009 METRO received a letter from the California Rural Legal Assistance, Inc. (CRLAI) on behalf of the parents located in the Stewart Avenue area of Watsonville. The CRLAI assisted the parents in petitioning the Pajaro Valley Unified School District to provide school bus service for their children attending Pajaro Valley High School. The School District responded stating they could not provide school bus service because of drastic budget cuts, service reductions, and that the students resided within a three mile radius from the school.

The CRLAI letter is requesting that the METRO Board of Directors consider a discounted bus fare during weekdays of \$0.50 - \$0.75 per ride. This discount would

5-10.1

Board of Directors Board Meeting of May 22, 2009 Page 2

assist parents with the transportation needs of their children at a more affordable rate than the current \$1.50 fare per ride.

Currently, METRO offers four discounts for children and youths:

1. Children (less than 46 inches tall)

A limit of three children can ride free with fare-paying adult. All buses have this height marked at the entrance.

2. Children of Metro riders using Metro Discount Photo ID Cards

(Older Adults, 62 years or older, Persons with Disabilities) can ride at the Discount fare rate (\$0.75) when accompanying their parents. Parents must complete a Registration Form available at the Santa Cruz Metro Center (Pacific Station) to qualify for this extended coverage.

3. Convenience Card (15 rides or 5 Day Passes

Cards may be purchased for \$22. This is a \$0.50 per card savings over the cash fare or day pass cost.

4. Monthly Pass: Youth (through age 17)

Pass is available for \$35. and provides unlimited rides each day for the entire month *(excluding Highway 17 Express Service)*. With this pass a youth riding twice a day to and from school for 20 days, within the month issued, would spend \$.88 per ride. Further savings may be realized if the rider was to increase Youth Pass usage to 2 rides on each weekend day, for a total of 30 days, cost per ride would be \$0.58.

Savings could increase exponentially if the pass was used more frequently over the course of 30 days than the examples given.

METRO's farebox technology currently cannot track the specific use of all passes, but the sales of **Convenience Cards**, and **Monthly Youth Passes** are tracked. For the period of *July 2008 through March 2009 (9 months)* the number of **Convenience Cards** and **Monthly Youth Monthly Passes** sold are as follows:

Convenience Card (15 ride/5 Day Pass)

- Total sold *July 2008 March 2009* = 2,165
- Price per card **\$22.00**
- 15 rides at cash fare of \$1.50 \$22.50
- Discount per convenience card \$.50
- Total revenue discounted over 9-month period \$1,082
 - \circ 2,165 cards x 22 = 47,630
 - \circ 2,165 cards x \$22.50 (15 rides at cash fare of \$1.50) = \$48,712

5-10.2

• Convenience card discounted fare assumed cost per ride is \$1.47

Board of Directors Board Meeting of May 22, 2009 Page 3

Total

Monthly Pass: Youth

- Total passes sold *July 2008 March 2009 (9 months)* **5,676**
- Average number of passes sold per month 630
 - 5,676 passes divided by 9 months
- Price per Pass **\$35.00**
- Average Youth Monthly Pass Revenue (9months) \$22,050
 - Average number of passes sold per month divided by Price per Pass
 - 630 passes/\$35
- Average rides per month **37,800**
 - Average of 2 rides per day, per month -60 rides
 - Average number of passes sold per month 630
- Average cost per ride **\$.58 per ride**
 - Average Youth Monthly Pass Revenue (9 months) \$22,050
 - Average rides per month -37,800

If the same equation was to be made using the regular fare of \$1.50 times 37,800 rides, total cost would be \$56,700:

Youth Monthly Pass Discount given	= .	\$312,984
37,800 x \$0.58 = \$21,924 x 9mo.	terene engen	<u>\$197,316</u>
$37,800 \ge 1.50 = 56,700 \ge 9$ mo.	=	\$510,300

Total Current Discounts given (past 9 months)					
Youth Monthly Pass	-	\$312,984			
Convenience Card	-	<u>\$ 1,082</u>			

\$314,066

5-10.3

California State Budget Act signed into law February 20, 2009 has eliminated State Transit Assistance (STA) funding through 2013. Reduction in local economy tax receipts further impacts METRO's Operating budget, reducing METRO's ability to implement further fare discounts beyond what is currently available.

IV. FINANCIAL CONSIDERATIONS

\$314,066.50 is estimated revenue that METRO is currently discounting between Convenience Cards and Monthly Youth Passes sold from July 2008 through March 2009. Further discount increases would reduce availability of Operating funds.

V. ATTACHMENTS

Attachment A: Letter from the California Rural Legal Assistance, Inc. (CRLAI)

5-10.4



WATSONVILLE 21 Carr Street Watsonville, CA 95076 Telephone: (831) 724-2253 Fax: (831) 724-7530 Watsonville@CRLA.org

Basic Unit Gretchen Regenhardt Directing Attorney Phyllis Shafton Katz Staff Attorney Judy M. Vasquez Community Worker Shirley Conner Directing Legal Secretary Janet Dollar Receptionist

José R. Padilla Executive Director

Luis C. Jaramillo Deputy Director

Ralph Santiago Abascal General Counsel (1934-1997)

Regional Offices

Coachella Delano El Centro Fresno Gilrov Lamon Madera Marysville Modesto Montercy Oceanside Oxnard Paso Robles Salinas San Luis Obispo Santa Barbara Santa Cruz Santa Maria Santa Rosa Stockton Watsonville

Attachment <u>A</u> California Rural Legal Assistance, Inc.

March 24, 2009

Administrative Services Coordinator and Board of Directors Santa Cruz Metropolitan Transit District 370 Encinal St. Suite 100 Santa Cruz, CA 95060

MAR 2 6 2009

Re: Transportation for Stewart Ave. Freedom CA Students

11

Dear Administrative Services Coordinator and Board Members:

I am writing on behalf of the parents on Stewart Avenue in Freedom CA, 95019. There is currently no school-provided transportation for their students to Pajaro Valley High.

Many parents have become increasingly concerned, not only because of the distance from the school, but for their children's safety. The children must cross Freedom Boulevard and travel along Green Valley Road, cross Main Street near the freeway access for the Hwy 152 on ramp and over to the new overpass and highway ramps adjacent to Pajaro Valley High School.

We have assisted the parents of Stewart Avenue in expressing their concerns to the Transportation Director for the Pajaro Valley Unified School District, Jim Miller. Unfortunately, Mr. Miller has responded by stating that because of drastic budget cuts and service reductions, they cannot provide bus service for students within the The district refuses to provide transportation because the students live within a three-mile radius of the school.

We request your assistance to resolve the parent's concern. We request that you consider a discounted bus fare during weckdays. An more affordable fare of perhaps \$0.50 - \$0.75 per ride would assist parents in providing safe transportation for their children. We are informed that the fare of \$1.50 each way is hard for parents of these students to justify.

Please let me know who we can contact in order to follow up on this matter. We appreciate your time and attention.

Sincerely,

Susan I Intern

Phyllis Katz Attorney at Law

<u></u>≝LSC

5-10.0

- **DATE:** May 22, 2009
- **TO:** Board of Directors
- **FROM:** Angela Aitken, Finance Manager Ciro Aguirre, Manager of Operations

SUBJECT: CONSIDERATION OF CONTRACT EXTENSION WITH PAT PIRAS CONSULTING FOR REVIEW OF THE ADA PARATRANSIT ELIGIBILITY PROCESS

I. **RECOMMENDED ACTION**

That the Board of Directors authorize the General Manager to execute an amendment to the contract with Pat Piras Consulting to extend the contract for review of the ADA Paratransit eligibility process through August 31, 2009.

II. SUMMARY OF ISSUES

- METRO entered into a contract with Pat Piras Consulting for review of the ADA paratransit eligibility process on May 5, 2008.
- This contract will expire on June 30, 2009.
- METRO has purchased the Trapeze CERT module and contractor has offered to provide new template forms necessary for the eligibility process.
- Staff recommends that the Board of Directors authorize the General Manager to execute an amendment to the contract with Pat Piras Consulting for review of ADA paratransit eligibility process to extend the term of the contract to August 31, 2009. This will be a time extension only and there will be no additional contract compensation.

III. DISCUSSION

METRO entered into a contract with Pat Piras Consulting for review of the ADA paratransit eligibility process on May 5, 2008. Contract was to expire on June 30, 2009. METRO recently purchased the Trapeze PASS-CERT module which is to be used in the eligibility certification process. The contractor has recommended extending the contract term in order to provide new template forms necessary for the eligibility process and to provide assistance in the implementation process.

Staff recommends that the Board of Directors authorize the General Manager to execute an amendment to the contract with Pat Piras Consulting for review of the ADA paratransit

5-11.1

Board of Directors Board Meeting of May 22, 2009 Page 2

eligibility process to extend the term of the contract to August 31, 2009. This will be a time extension only and there will be no additional contract compensation.

IV. FINANCIAL CONSIDERATIONS

No financial implications from this action.

V. ATTACHMENTS

Attachment A: Contract Amendment

Prepared By: Lloyd Longnecker, Purchasing Agent

Attachment A

5-11.a

SANTA CRUZ METROPOLITAN TRANSIT DISTRICT FOURTH AMENDMENT TO CONTRACT NO. 08-22 FOR REVIEW OF ADA PARATRANSIT ELIGIBILITY PROCESS

This Fourth Amendment to Contract No. 08-22 for review of ADA paratransit eligibility process is made effective July 1, 2009 between the Santa Cruz Metropolitan Transit District, a political subdivision of the State of California ("METRO") and Pat Piras Consulting ("Contractor").

- I. RECITALS
- 1.1 METRO and Contractor entered into a Contract for Review of ADA paratransit eligibility process ("Contract") on May 5, 2008.
- 1.2 On July 25, 2008, METRO extended the contract term to November 30, 2008.
- 1.3 On November 21, 2008, METRO extended the contract term to March 31, 2009.
- 1.4 On April 1, 2009, METRO extended the contract term to June 30, 2009.
- 1.5 The Contract allows for the extension upon mutual written consent.

Therefore, METRO and Contractor amend the Contract as follows:

- II. TERM
- 2.1 Article 4.01 is amended to include the following language:

This Contract shall continue through August 31, 2009. This Contract may be mutually extended by agreement of both parties.

- III. REMAINING TERMS AND CONDITIONS
- 3.1 All other provisions of the Contract that are not affected by this amendment shall remain unchanged and in full force and effect.
- IV. AUTHORITY
- 4.1 Each party has full power to enter into and perform this Fourth Amendment to the Contract and the person signing this Fourth Amendment on behalf of each has been properly authorized and empowered to enter into it. Each party further acknowledges that it has read this Fourth Amendment to the Contract, understands it, and agrees to be bound by it.

SIGNATURES ON NEXT PAGE

Signed on _____

METRO SANTA CRUZ METROPOLITAN TRANSIT DISTRICT

Leslie R. White General Manager

CONTRACTOR PAT PIRAS CONSULTING

By _____ Patrisha Piras Principal/Director

Approved as to Form:

Margaret R. Gallagher District Counsel



DATE: May 22, 2009

TO: Board of Directors

FROM: Robyn Slater, Human Resources Manager

SUBJECT: PRESENTATION OF EMPLOYEE LONGEVITY AWARDS

I. RECOMMENDED ACTION

Staff recommends that the Board of Directors recognize the anniversaries of those District employees named on the attached list and that the Board Chair present them with awards.

II. SUMMARY OF ISSUES

• None.

III. DISCUSSION

Many employees have provided dedicated and valuable years to the Santa Cruz Metropolitan Transit District. In order to recognize these employees, anniversary awards are presented at fiveyear increments beginning with the tenth year. In an effort to accommodate those employees that are to be recognized, they will be invited to attend the Board meetings to receive their awards.

IV. FINANCIAL CONSIDERATIONS

None.

V. ATTACHMENTS

Attachment A: Employee Recognition List

Attachment: A

SANTA CRUZ METROPOLITAN TRANSIT DISTRICT

EMPLOYEE RECOGNITION

TEN YEARS

Rafael Leon, Vehicle Service Worker II

FIFTEEN YEARS

None

TWENTY YEARS

None

TWENTY-FIVE YEARS

None

THIRTY YEARS

None

6.al

DATE: May 22, 2009

TO: Board of Directors

FROM: Angela Aitken, Finance Manager

SUBJECT: PUBLIC HEARING: CONSIDERATION OF A RESOLUTION AUTHORIZING AN APPLICATION TO CALTRANS FOR FUNDING FROM THE AMERICAN RECOVERY AND REINVESTMENT ACT OF 2009 TO PURCHASE A SMARTCARD SYSTEM (FAREBOX).

I. RECOMMENDED ACTION

That the Board of Directors receive public comments and adopt a Resolution authorizing an application to Caltrans for funding from the American Recovery and Reinvestment Act of 2009 to purchase a Smartcard System (Farebox).

II. SUMMARY OF ISSUES

- President Obama signed into law the American Recovery and Reinvestment Act of 2009 (*ARRA*) on February 17, 2009 which appropriated \$787 Billion in federal funds for economic stimulus.
- METRO will receive a total of \$5,281,873 in federal funds from the ARRA with \$5,014,409 from the Federal Transit Administration (FTA) and \$267,464 from Caltrans.
- On March 13, 2009, the Board of Directors approved the METRO Projects Programmed for American Recovery and Reinvestment Act Funds (Attachment A).
- The Board will be conducting a public hearing in consideration of adopting a resolution (Attachment B) which will enable METRO staff to submit an application to Caltrans to receive \$267,464 in federal funds provided for in the *ARRA* to purchase a portion of a Smartcard System (Farebox).

III. DISCUSSION

President Obama signed the *American Recovery and Reinvestment Act of 2009 (ARRA)* on February 17, 2009. The *ARRA* appropriates \$787 Billion in federal funds for job creation, unemployment relief, infrastructure investment, and renewable energy development.

METRO will receive a total of \$5,281,873 in federal funds from the ARRA with \$5,014,409 from the Federal Transit Administration (FTA) and \$267,464 from Caltrans.

Board of Directors Board Meeting of May 22, 2009 Page 2

different procedures for public review of projects, and Caltrans requires a public hearing on applications for 5311 capital projects.

On March 13, 2009, the Board of Directors approved the METRO Projects Programmed for American Recovery and Reinvestment Act Funds (Attachment A). METRO will use \$5,014,409 in FTA funds to purchase 27 ParaCruz vehicles, Transit Management Information Technology and to fund the majority of the Smartcard System (Farebox) purchase. METRO will use the \$267,464 from Caltrans to provide the remaining funds needed to purchase the Smartcard System (Farebox).

Conducting a public hearing in consideration of adopting a resolution (Attachment B) will enable METRO staff to submit an application to Caltrans to receive \$267,464 in federal funds provided in the *ARRA* to purchase a portion of a Smartcard System (Farebox). Caltrans requires grant applicants to hold a public hearing on a specific project with known funding when applying for capital funds. Minutes of this meeting including any comments from the public hearing will be submitted to Caltrans as part of the grant application.

IV. FINANCIAL CONSIDERATIONS

METRO will receive a total of \$5,281,873 in federal funds from the ARRA with \$267,464 coming from Caltrans to fund a portion of the Smartcard System (Farebox).

V. ATTACHMENTS

Attachment A: METRO Projects Programmed for American Recovery and Reinvestment Act Funds

Attachment B: Resolution authorizing an application to Caltrans for ARRA funds



METRO Projects Programmed for American Recovery and Reinvestment Act Funds

Priority	Project Description	Project Cost (est.)	P P	Appropriations Programmed 2/24/2009	
1	MetroBase Facilities	\$ 68,865,055	\$	-	
2	Purchase 27 Paracruz vehicles	2,025,000		1,750,000	
3	Purchase Smartcard System (Farebox)	2,000,000		2,267,000	
4	Transit Management Information Technology*	1,775,000		1,264,873	
5	Purchase 30 replacement CNG buses	15,000,000		_	
		FTA 530	7 \$	5,281,873	
		FTA 531	/	5,014,409	
		ARRA Tota	ıl	267,464	
			\$	5,281,873	

* Includes:

Hastus Dispatch, Scheduling, GEO and Customer Information

Attachment B

BEFORE THE BOARD OF DIRECTORS OF THE SANTA CRUZ METROPOLITAN TRANSIT DISTRICT

Resolution No.	
On the Motion of Director:	
Duly Seconded by Director:	
The Following Resolution is Adopted:	

7. bl

A RESOLUTION OF THE SANTA CRUZ METROPOLITAN TRANSIT DISTRICT AUTHORIZING AN APPLICATION TO CALTRANS FOR AMERICAN RECOVERY AND REINVESTMENT FUNDS

WHEREAS, on February 17, 2009, President Obama signed into law the American Recovery and Reinvestment Act of 2009; and

WHEREAS, American Recovery and Reinvestment Act of 2009 provides federal funding to create jobs and stimulate economic development, in part through the United States Department of Transportation; and

WHEREAS, the Federal Transit Administration appropriates funds from the American Recovery and Reinvestment Act of 2009 by formula directly to public transit operators and to the States through formulas established in 49 USC 5336; and

WHEREAS, the Santa Cruz Metropolitan Transit District operates urban and rural public transit in Santa Cruz County and is the only agency in the County designated to receive Federal Transit Administration funds appropriated by 49 USC 5336; and

WHEREAS, all applications for financial assistance impose certain obligations upon the applicant, including the provision of local share costs of the project.

NOW, THEREFORE, BE IT RESOLVED AND ORDERED BY THE SANTA CRUZ METROPOLITAN TRANSIT DISTRICT:

- 1. That the General Manager is authorized to submit an application to the State of California Department of Transportation on behalf of the Santa Cruz Metropolitan Transit District for capital funding allocated from the American Recovery and Reinvestment Act of 2009 to the State in the rural assistance program under 49 USC §5311.
- 2. That the General Manager is authorized to submit and file with this application all assurances and supplemental information as required by the FTA and the California Department of Transportation.

3. That the General Manager is designated to execute standard grant agreements with the California Department of Transportation on behalf of the Santa Cruz Metropolitan Transit District to obtain \$267,464 in FTA Section 5311 funds to purchase a portion of a Smartcard System (Farebox).

PASSED AND ADOPTED this 22nd day of May 2009 by the following vote:

- AYES: Directors -
- **NOES:** Directors -
- ABSTAIN: Directors -
- ABSENT: Directors -

APPROVED _____

DENE BUSTICHI Board Chair

ATTEST

LESLIE R. WHITE General Manager

APPROVED AS TO FORM:

MARGARET GALLAGHER District Counsel

DATE: May 22, 2009

TO: Board of Directors

FROM: Leslie R. White, General Manager

SUBJECT: CONSIDERATION OF THE APPOINTMENT OF A BOARD MEMBER TO SERVE AS AN ALTERNATE REPRESENTATIVE TO THE SANTA CRUZ COUNTY REGIONAL TRANSPORTATION COMMISSION.

I. RECOMMENDED ACTION

That the Board of Directors select a Board Member to serve as an Alternate Representative to the Santa Cruz County Regional Transportation Commission.

II. SUMMARY OF ISSUES

- The Santa Cruz County Regional Transportation Commission (SCCRTC) contains is comprised of twelve (12) members, three (3) of which are appointed by the Board of Directors of the Santa Cruz Metropolitan Transit District (METRO).
- In addition to the three (3) positions on the SCCRTC that are appointed by METRO there are three alternate representative seats that the Board appoints each year.
- In January 2009 the Board of Directors appointed Dale Skillicorn to serve as the first alternate to the SCCRTC representing METRO.
- On March 14, 2009 Dale Skillicorn passed away.
- The position of First Alternate representing METRO at the SCCRTC is now vacant.
- Staff recommends that the Board of Directors elect a Member of the Board to serve as the First Alternate to the SCCRTC.

III. DISCUSSION

The Santa Cruz County Regional Transportation Commission (SCCRTC) contains is comprised of twelve (12) members, three (3) of which are appointed by the Board of Directors of the Santa Cruz Metropolitan Transit District (METRO). In addition to the three (3) positions on the SCCRTC that are appointed by METRO there are three alternate representative seats that the Board appoints each year.

In January 2009 the Board of Directors appointed Dale Skillicorn to serve as the first alternate to the SCCRTC representing METRO. On March 14, 2009 Dale Skillicorn passed away. The position of First Alternate representing METRO at the SCCRTC is now vacant.

Board of Directors Board Meeting of May 22, 2009 Page 2

Staff recommends that the Board of Directors elect a Member of the Board to serve as the First Alternate to the SCCRTC.

IV. FINANCIAL CONSIDERATIONS

The appointment of a Director to serve as the First Alternate Representative to the SCCRTC will not impact the METRO Operating Budget.

V. ATTACHMENTS

Attachment A: Roster of 2009 Board Officer and Appointments

SANTA CRUZ METROPOLITAN TRANSIT DISTRICT Attachment A

2009 Board Officers and Appointments

<u>Chair</u> Dene Bustichi

> Vice Chair Ellen Pirie

HCA Representative Marcela Tavantzis

> HCA Alternate Mike Rotkin

SCCRTC Representatives Pat Spence Marcela Tavantzis Dene Bustichi

SCCRTC Alternates (in order) Vacant Donald Hagen Michelle Hinkle

Revised March 2009

F:\Frontoffice\filesyst\B\BOD\Board Reports\2009\05\SCCRTC Alternate Att A.doc

DATE: May 22, 2009

TO: Board of Directors

FROM: Leslie R. White, General Manager

SUBJECT: CONSIDERATION OF THE APPOINTMENT OF A COMMITTEE OF THE BOARD TO REVIEW CONSTRUCTION SPECIFICATIONS AND CHANGE ORDERS ABOVE ADMINISTRATIVE AUTHORITY.

I. RECOMMENDED ACTION

That the Board of Directors approve the appointment, by the Chair, of a Committee of Board Members to review construction specifications and Change Orders above the administrative authority amount.

II. SUMMARY OF ISSUES

- METRO is currently involved with a number of construction projects designed to replace leased facilities with owned facilities.
- Previously, the Board of Directors has had a Committee of Board Members to review construction specifications and Change Orders above the administrative authority level.
- Recent changes in Members of the Board of Directors necessitate a new appointment process for the Construction Committee Membership.
- Staff recommends that the Chair of the Board appoint 3-4 Members to serve on the Construction Committee.

III. DISCUSSION

METRO is currently involved with a number of construction projects designed to replace leased facilities with owned facilities this providing lease cost savings to the METRO Operating Budget. Currently METRO is constructing a new Fleet Maintenance Building and renovating the building at 110 Vernon St. to serve as a new Administration and Facilities Maintenance Building. METRO hopes to receive the funding necessary to construct the Operations and Parking Facility later this year. Previously, the Board of Directors has had a Committee of Board Members to review construction specifications and Change Orders above the administrative authority level. The recent changes in the Membership of the Board of Directors necessitate a new appointment process for the Construction Committee Membership.

Staff recommends that the Chair of the Board appoint 3-4 Members to serve on the Construction Committee.

IV. FINANCIAL CONSIDERATIONS

The appointment of a Construction Committee comprised of Members of the Board of Directors will not have an impact on the FY 2009 METRO Operating Budget.

V. ATTACHMENTS

None

DATE: May 8, 2009

TO: Board of Directors

FROM: Harlan Glatt, Sr. Database Administrator

SUBJECT: CONSIDERATION OF PROVIDING COMMENTS TO STAFF AND CONSULTANT REGARDING THE PROPOSED METRO WEBSITE REDESIGN

ACTION REQUESTED AT THE MAY 8, 2009 BOARD MEETING

I. RECOMMENDED ACTION

That the Board of Directors provide comments to staff and consultant regarding the proposed Metro website redesign.

II. SUMMARY OF ISSUES

- Our current website was created in-house in 1996 and stands as a pioneering effort for the time.
- The current website is in need of a visual and functional redesign, and as such an RFP was issued in December 2008.
- In February 2009, Metro awarded a contract to web design consultant, Jabico Enterprises
- Since March 2009, staff has been working through the discovery phase with our consultant, and has created a draft of the website home-page design.
- Staff and our consultant are requesting comments on the website home-page design.

III. DISCUSSION

Our current website was created in-house in 1996 and stands as a pioneering effort for the time. Metro's current website is limited in functionality. The new standard is a content management system (CMS) where actual "content" is separated from the presentation template. This allows departments to publish their information directly without requiring a webmaster's level of expertise. Software modules can be added to the CMS framework to provide specific functionality as required. Different levels of additional information can be offered when users "sign-in", such as employees, board members, etc.

The current website is in need of a visual and functional redesign, and as such an RFP was issued in December 2008. The list of required functionality has been specified in the RFP. These include: service bulletins, customer service helpdesk software, use of google-maps to display route and stop information, subscriber email and text message real-time notifications, live feeds on road conditions from various agencies, dynamically

generated printable schedules, e-commerce for purchasing passes online, bilingual viewing mode, and robust reporting of site usage statistics.

In February 2009, Metro awarded a contract to web design consultant, Jabico Enterprises. Since March 2009, staff has been working through the discovery phase with our consultant, and has created a draft of the website home-page design. Design elements being addressed are: visual redesign, modern update of existing logo, content reorganization and clean up, and infrastructure modernization to adhere to the latest ADA standards.

Staff and our consultant are requesting comments on the website home-page design

The homepage draft is a screenshot image of what the homepage would look like in terms of visual elements and basic information organization.

IV. FINANCIAL CONSIDERATIONS

The current contract with Jabico Enterprises has been budgeted in FY09.

V. ATTACHMENTS

None