SANTA CRUZ METROPOLITAN TRANSIT DISTRICT

BOARD OF DIRECTORS REGULAR MEETING AGENDA NOVEMBER 14, 2008 (Second Friday of Each Month) *SCMTD ENCINAL CONFERENCE ROOM* *370 ENCINAL STREET, SUITE 100* SANTA CRUZ, CALIFORNIA 9:00 a.m. – 11:00 a.m.

THE BOARD AGENDA PACKET CAN BE FOUND ONLINE AT WWW.SCMTD.COM

NOTE: THE BOARD CHAIR MAY TAKE ITEMS OUT OF ORDER

SECTION I: OPEN SESSION - 9:00 a.m.

- 1. ROLL CALL
- 2. ORAL AND WRITTEN COMMUNICATION TO THE BOARD OF DIRECTORS
 - a. None
- 3. LABOR ORGANIZATION COMMUNICATIONS
- 4. ADDITIONAL DOCUMENTATION TO SUPPORT EXISTING AGENDA ITEMS

CONSENT AGENDA

- 5-1. ACCEPT AND FILE PRELIMINARILY APPROVED CLAIMS FOR THE MONTH OF OCTOBER 2008
- 5-2. ACCEPT AND FILE MONTHLY BUDGET STATUS REPORT FOR SEPTEMBER 2008
- 5-3. CONSIDERATION OF TORT CLAIMS: DENY THE CLAIM OF MARILYN M. GRAVES, CLAIM #08-0028 DENY THE CLAIM OF LORRAINE MEDRANO, CLAIM #08-0029
- 5-4. ACCEPT AND FILE THE METRO ADVISORY COMMITTEE (MAC) AGENDA FOR NOVEMBER 19, 2008 AND MINUTES OF SEPTEMBER 17, 2008
- 5-5. ACCEPT AND FILE PARACRUZ OPERATIONS STATUS REPORT FOR THE MONTH OF AUGUST 2008
- 5-6. ACCEPT AND FILE SEPTEMBER 2008 RIDERSHIP REPORT
- 5-7. ACCEPT AND FILE UNIVERSITY OF CALIFORNIA, SANTA CRUZ SERVICE UPDATE FOR THE MONTH OF SEPTEMBER 2008

- 5-8. CONSIDERATION OF AUTHORIZATION FOR DISPOSAL OF THIRTEEN (13) 1988 NEW FLYER BUSES AND ONE (1) LOT OF SUPPORT PARTS FOR THE ABOVE LISTED VEHICLES
- 5-9. CONSIDERATION OF AUTHORIZING THE GENERAL MANAGER TO EXTEND THE CONTRACT WITH PAT PIRAS CONSULTING FOR REVIEW OF ADA PARATRANSIT ELIGIBILITY PROCESS

REGULAR AGENDA

- PRESENTATION OF EMPLOYEE LONGEVITY AWARDS Presented by: Chair Beautz <u>THIS PRESENTATION WILL TAKE PLACE AT THE NOVEMBER 21, 2008 BOARD</u> <u>MEETING</u>
- 7. **PUBLIC HEARING** TO RECEIVE INPUT ON PROPOSED CHANGES TO SANTA CRUZ METRO'S CONFLICT OF INTEREST CODE Presented By: Margaret Gallagher, District Counsel **PUBLIC HEARING WILL TAKE PLACE AT THE NOVEMBER 21, 2008 BOARD MEETING**
- 8. ACCEPT AND FILE PARACRUZ OPERATIONS STATUS REPORT FOR THE MONTH OF JULY 2008 (Continued from October) Presented By: April Warnock, Paratransit Superintendent
- 9. CONSIDERATION OF REASSIGNMENT OF SUPERVISOR OF REVENUE COLLECTION FROM THE OPERATIONS DEPARTMENT TO THE FINANCE DEPARTMENT Presented By: Leslie R. White, General Manager
- 10. CONSIDERATION OF APPROVAL OF CLASS SPECIFICATION AND WAGE RANGE CHANGES FOR THE SAFETY AND TRAINING COORDINATOR POSITION Presented By: Pat Aviles, Assistant Human Resources Manager
- 11. ORAL ANNOUNCEMENT: NOTIFICATION OF MEETING LOCATION FOR NOVEMBER 21, 2008 – WATSONVILLE CITY COUNCIL CHAMBERS, 275 MAIN STREET, WATSONVILLE, CA Presented By: Vice Chair Bustichi ACTION REQUESTED AT THE NOVEMBER 14, 2008 BOARD MEETING
- 12. REVIEW OF ITEMS TO BE DISCUSSED IN CLOSED SESSION: District Counsel
- 13. ORAL AND WRITTEN COMMUNICATIONS REGARDING CLOSED SESSION

SECTION II: CLOSED SESSION

- 1. CONFERENCE WITH LEGAL COUNSEL EXISTING LITIGATION (Pursuant to Government Code Section 54956.9)
 - a. Name of Case: Carol Moore vs. Santa Cruz Metropolitan Transit District (Before the Workers' Compensation Appeals Board)
- CONFERENCE WITH LEGAL COUNSEL ANTICIPATED LITIGATION (Significant exposure to litigation exists pursuant to Government Code Section 54956.9 (b) (1))
 - a. Number of Cases: One
- 3. CONFERENCE WITH REAL PROPERTY NEGOTIATORS (Pursuant to Government Code Section 54956.8)

a.	Property:	Felton Faire Shopping Center, 6255 Graham Hill
		Road, Felton, CA
	Negotiating Parties:	Margaret Gallagher and Leslie R. White for SCMTD
		Robert Marin for Robert Marin and Celeste De
		Schulthess, Trustees, Property Owners
	Under Negotiation:	License Agreement Terms

SECTION III: RECONVENE TO OPEN SESSION

- 14. REPORT OF CLOSED SESSION
- 15. CONSIDERATION OF AUTHORIZING THE GENERAL MANAGER TO EXECUTE A TWO-YEAR IRREVOCABLE LICENSE AGREEMENT IN FAVOR OF SANTA CRUZ METRO WITH ROBERT MARIN AND CELESTE DE SCHULTHESS, TRUSTEES, FOR BUS STOP ACCESS ON THE FELTON FAIRE SHOPPING CENTER PROPERTY Presented By: Margaret Gallagher, District Counsel <u>ACTION REQUESTED AT THE NOVEMBER 14, 2008 BOARD MEETING</u>

ADJOURN

NOTICE TO PUBLIC

Members of the public may address the Board of Directors on a topic not on the agenda but within the jurisdiction of the Board of Directors or on the consent agenda by approaching the Board during consideration of Agenda Item #2 "Oral and Written Communications", under Section I. Presentations will be limited in time in accordance with District Resolution 69-2-1.

When addressing the Board, the individual may, but is not required to, provide his/her name and address in an audible tone for the record.

Regular Board Meeting Agenda November 14, 2008 Page 4

Members of the public may address the Board of Directors on a topic on the agenda by approaching the Board immediately after presentation of the staff report but before the Board of Directors' deliberation on the topic to be addressed. Presentations will be limited in time in accordance with District Resolution 69-2-1.

The Santa Cruz Metropolitan Transit District does not discriminate on the basis of disability. The Encinal Conference Room is located in an accessible facility. Any person who requires an accommodation or an auxiliary aid or service to participate in the meeting, please contact Cindi Thomas at 831-426-6080 as soon as possible in advance of the Board of Directors meeting. Hearing impaired individuals should call 711 for assistance in contacting METRO regarding special requirements to participate in the Board meeting.

PAGE 1

DATE: 10/01/08 THRU 10/31/08

120.00

5.00

30.00

35.00

5.00

30.00

5.00

30.00

5.00

30.00 5.00

30.00

35.00

5.00

35.00

30.00

							DATE:	10/01/08 THRU	10/31/08
CHECK	CHECK	CHECK	VENDOR	VENDOR NAME	VENDOR	TRANS.	TRANSACTION	TRANSACTION	COMMENT
NUMBER	DATE	AMOUN'I		NAME	TYPE	NUMBER	DESCRIPTION		
30549	10/02/08	-1 162 99	017	SUN MICROSYSTEMS, INC.INACTIV A TOOL SHED, INC. ABBOTT STREET RADIATOR, INC. ACCOUNTEMPS ADVANCED MECHANICAL SERVICES AIRTEC SERVICE ALLTERRA ENVIRONMENTAL INC. ALWAYS TOWING & RECOVERY, INC AMERICAN SEATING COMPANY AT&T BEE CLENE BRINKS AWARDS & SIGNS BROWN ARMSTRONG CDW GOVERNMENT, INC. CITY OF SCOTTS VALLEY CLARKE, SUSAN CLEAN ENERGY COMMUNITY TELEVISION OF COSTCO COUNTY OF SANTA CRUZ CRESS, CATHY D&B POWER ASSOCIATES, INC DELTA DENTAL PLAN DIXON & SON TIRE, INC. DOCTORS ON DUTY	/F	22372	OUT RER EOUTP/IT	~1.163.99	**VOTD
30561	10/03/08	221 00	002069	A TOOL SHED INC		22675	EOUTP RENTAL	221.00	
30562	10/03/08	475 04	002000	ABBOTT STREET RADIATOR INC		22521	OUT RPR $#2203$	475.04	
20562	10/03/08	2 444 30	001200	ADDOTT DIRECT REDIRIOR, INC.		222222	TEMP/PT/OPS W/E 9/12	1 687 44	
30303	T0/03/08	5,444.50	002305	ACCOUNTEMPS		22733	TEMP/PT/OPS $W/E 9/19$	1,756,86	
20564	10/02/09	45.00	001000	ADVANCED MECHANICAL GEDUICES	7	22731	BACKELOW TESTING	45 00	
30564	10/03/08	45.00 E1E 70	001000	ADVANCED MECHANICAL SERVICES	/	22340	SERVICE / PACIEIC	515 70	
30565	10/03/08	125.70	302 001062	ALKIEC BERVICE ALITERDA FARITEONMENTAL INC		22/01	INSPECTION/GOLE CLB	125 00	
30560	10/03/08	210 00	001002	ALWAYS TOWING & PECOVERY INC.	•	22400	TOW # 2306	210 00	
30567	10/03/08	210.00	001120	AMEDICAN GEATING COMDANY		22433	OTH MOB SUPPLIES	775 78	
30569	10/03/08	16 13	0013	AMERICAN SEATING COMPANY		22330	SEPT PHONES/RIVER	46 13	
30570	10/03/08	375 00	478	BEE CLENE	0	22510	CARPET/RIVER	375.00	
30570	10/03/08	1 527 95	001112	BETNKS AMAPDS & STONS	7	22510	INTE/LAINDRY/PT	1.527.95	
30572	10/03/08	20 000 00	616	BROWN ARMSTRONG	,	22603	08 AUDIT SERVICES	20,000,00	
30573	10/03/08	395 89	002627	CDW GOVERNMENT INC		22667	COMPUTER SUPPLIES/IT	351.77	
50575	10/05/00	555.05	002027	ebn govinguning, inc.		22668	COMPUTER SUPPLIES/IT	44.12	
30574	10/03/08	50 70	667	CITY OF SCOTTS VALLEY		22731	7/15-9/15 KINGS VLG	50.70	
30575	10/03/08	750 00	001113	CLARKE SUSAN	7	22622	EXT BUS ANNOUN/AUDIT	750.00	
30576	10/03/08	13 890 95	001124	CLEAN ENERGY		22505	LNG/FLT	6,418,31	
30370	10/03/00	10,000.00	004121	CHILL MADICOL		22682	LNG/FLT	7,472.64	
30577	10/03/08	184.00	367	COMMUNITY TELEVISION OF		22604	TV COVERAGE 8/22	184.00	
30578	10/03/08	29.85	002063	COSTCO		22395	LOCAL MTG EXP	21.28	
00070						22482	PHOTO PROCESS/OPS	3.84	
						22483	PHOTO PROCESS/OPS	4.73	
30579	10/03/08	10.41	418	COUNTY OF SANTA CRUZ		22506	AUG CNG/FLT	10.41	
30580	10/03/08	18.00	T169	CRESS. CATHY		22657	6 UNUSED PT COUPONS	18.00	
30581	10/03/08	1,208.00	001219	D&B POWER ASSOCIATES, INC		22384	UPS WARRANTY SVC	1,208.00	
30582	10/03/08	39,391.25	800	DELTA DENTAL PLAN		22720	OCT DENTAL	39,391.25	
30583	10/03/08	15.00	085	COUNTY OF SANTA CRUZ CRESS, CATHY D&B POWER ASSOCIATES, INC DELTA DENTAL PLAN DIXON & SON TIRE, INC. DOCTORS ON DUTY		22544	TIRES & TUBES	15.00	
30584	10/03/08	610.00	916	DOCTORS ON DUTY		22627	DRUG TEST	30.00	
						22628	DRUG TEST	35.00	
						22629	DRUG TEST	5.00	
						22630	DRUG TEST	30.00	
						22631	DRUG TEST	5.00	

DRUG TEST

22632

22633

22634

22635

22636

22637

22638

22639

22640

22641

22642

22643

22644

22645

22646

22647

5-1.2

.

SANTA CRUZ METROPOLITAN TRANSIT DISTRICT CHECK JOURNAL DETAIL BY CHECK NUMBER ALL CHECKS FOR ACCOUNTS PAYABLE

PAGE 2

CHECK IUMBER	CHECK DATE	CHECK VENDO AMOUNT	R VENDOR NAME	VENDOR TYPE	TRANS. NUMBER	TRANSACTION DESCRIPTION	TRANSACTION AMOUNT	COMMENI
			GFI GENFARE GFI GENFARE GOVSTOR INC. GRAINGER GREAT WEST HARLAND HARTE, ANDRE HARTFORD LIFE AND ACCIDEN HEWLETT PACKARD COMPANY HOSE SHOP, THE IKON OFFICE SOLUTIONS IMAGING FRODUCTS INTERNAT LAW OFFICES OF MARIE F. S MANAGED HEALTH NETWORK MERCURY METALS MISSION UNIFORM MONTEREY BAY UNIFIED AIR NEW FLYER INDUSTRIES LIMIT NEW FLYER INDUSTRIES LIMIT NORTHSTAR, INC. OCTAGON RISK SERVICES, INC PACIFIC GAS & ELECTRIC			~		
					22648	DRUG TEST	5.00	
					22649	DRUG TEST	30.00	
					22650	DRUG TEST	35.00	
30585	10/03/08	204 55 647	GET GENEARE		22522	REV VEH PARTS	103.26	
50505	10700700	201.00 014			22611	REV VEH PARTS	101.29	
30586	10/03/08	34.850.77 00121	2 GOVSTOR INC.		22498	COMPUTER SUPPLIES/IT	34.850.77	
30587	10/03/08	440.38 282	GRAINGER		22608	REPAIRS / MAINTENANCE	36.59	
	, •••, ••	100000 200	010111,0210		22609	REPAIRS/MAINTENANCE	232.41	
					22610	REPAIRS/MAINTENANCE	171.38	
30588	10/03/08	500.00 799	GREAT WEST		22719	457 DEDUCTION	500.00	
30589	10/03/08	100.39 00119	B HARLAND		22499	OFFICE SUPPLY/FIN	100.39	
30590	10/03/08	10.00 E026	HARTE. ANDRE		22618	DMV FEES	10.00	
30591	10/03/08	10,672,55 00174	5 HARTFORD LIFE AND ACCIDEN	T INS	22669	AUG LIFE/AD&D INS	3,730.45	
					22670	SEPT LIFE/AD&D INS	3,257.55	
					22671	OCT LIFE/AD&D INS	3,684.55	
30592	10/03/08	2,815,58 00121	5 HEWLETT PACKARD COMPANY		22386	COMPUTER SUPPLIES/IT	2,815.58	
30593	10/03/08	72.72 166	HOSE SHOP. THE		22525	REPAIRS/MAINTENANCE	9.41	
					22526	REPAIRS/MAINTENANCE	63.31	
30594	10/03/08	267.94 215	IKON OFFICE SOLUTIONS		22729	8/19-9/19 COPIER/ADM	267.94	
30595	10/03/08	535,99 493	IMAGING PRODUCTS INTERNAT	IONAL	22471	PHOTO SUPPLIES/OPS	535.99	
30596	10/03/08	1.560.00 852	LAW OFFICES OF MARIE F, S	ANG 7	22651	WORKERS COMP CLAIM	1,020.00	
		-,			22652	WORKERS COMP CLAIM	255.00	
					22653	WORKERS COMP CLAIM	30.00	
					22654	WORKERS COMP CLAIM	255.00	
30597	10/03/08	824.20 00114	MANAGED HEALTH NETWORK		22672	OCT EAP PREMIUM	824.20	
30598	10/03/08	650.00 764	MERCURY METALS		22713	RAMP REPAIR # 315	650.00	
30599	10/03/08	899.67 041	MISSION UNIFORM		22287	UNIF/LAUNDRY/FAC	70.46	
					22338	UNIF/LAUNDRY/FLT	76,64	
					22339	UNIF/LAUNDRY/FLT	262.09	
					22340	UNIF/LAUNDRY/FLT	99,45	
					22341	UNIF/LAUNDRY/FLT	50.60	
					22401	UNIF/LAUNDRY/PT	33.42	
					22619	UNIF/LAUNDRY/FLT	202.82	
					22620	UNIF/LAUNDRY/FLT	40.09	
					22621	UNIF/LAUNDRY/FLT	64.10	
30600	10/03/08	279.00 469	MONTEREY BAY UNIFIED AIR		22730	PERMIT/1200B RIVER	279.00	
30601	10/03/08	2,634,820.46 00106	NEW FLYER INDUSTRIES LIMI	TED	22615	REV VEH PARTS	397.50	
					22721	COACH # 2809	329,302.87	
					22722	COACH # 2806	329,302.87	
					22723	COACH # 2808	329,302.87	
					22724	COACH # 2811	329,302.87	
					22725	COACH # 2807	329,302.87	
					22726	COACH # 2810	329,302.87	
					22727	COACH # 2812	329,302.87	
					22728	COACH # 2813	329,302.87	
30602	10/03/08	14,842.00 001176	NORTHSTAR, INC.		22459	AUG MAINTENANCE	14,842.00	
30603	10/03/08	46,943.25 001080	OCTAGON RISK SERVICES, INC	C.	22655	SEPT-NOV ADM FEE	46,943.25	
30604	10/03/08	3,243.87 009	PACIFIC GAS & ELECTRIC		22715	8/26-9/24 115 DUBOIS	14.24	
					22716	8/26-9/24 115 DUBOIS	16.74	
					00010	a los a los ses prooto		

PAGE 3

10/01/00 50000 10/21/00

IECK MBER	CHECK DATE	CHECK VENDOR AMOUNT	VENDOR NAME	VENDOR TYPE	TRANS. NUMBER	TRANSACTION DESCRIPTION	TRANSACTION AMOUNT	COMMENT
· - 								
			PALACE ART & OFFICE SUPPLY PIED PIPER EXTERMINATORS, INC PINHEIRO, CECE PRINT GALLERY, THE PRO-PAK INDUSTRIES, INC PROBUILD SANTA CRUZ AUTO TECH, INC. SANTA CRUZ AUTO TECH, INC. SANTA CRUZ AUTO PARTS, INC. SANTA CRUZ DODGE SANTA CRUZ SENTINEL SPORTWORKS NORTHWEST, INC. SI TRANSIT MUTUAL INSURANCE CO UNITED PARCEL SERVICE VALLEY POWER SYSTEMS, INC.		22732	8/26-9/24 ENCINAL	2,875,66	
30605	10/03/08	1,935,53 043	PALACE ART & OFFICE SUPPLY		22306	OFFICE SUPPLIES/FAC	26,44	
20000	20,00,00	2,000.00 010			22397	OFFICE SUPPLIES/FIN	488,66	
					22398	OFFICE SUPPLY/FIN	44.43	
					22448	OFFICE SUPPLIES/MTC	11.34	
					22467	OFFICE SUPPLY/ADM	15.60	
					22472	OFFICE SUPPLY/OPS	505.55	
					22473	OFFICE SUPPLY/OPS	162.73	
					22474	OFFICE SUPPLY/OPS	566.37	
					22616	OFFICE SUPPLIES/OPS	114.41	
30606	10/03/08	424.00 481	PIED PIPER EXTERMINATORS. INC		22302	SEPT PEST CONTROL	183.00	
	,,		,		22303	SEPT PEST CONTROL	241.00	
30607	10/03/08	25.00 001226	PINHEIRO, CECE		22659	PROF SERVICES/PT	25.00	
30608	10/03/08	1,800.67 156	PRINT GALLERY, THE		22451	PRINTING/MTC	1,800.67	
30609	10/03/08	1,082,02 001120	PRO-PAK INDUSTRIES, INC		22523	SAFETY SUPPLIES	1,082.02	
30610	10/03/08	112.20 107A	PROBUILD		22343	PARTS & SUPPLIES	50.94	
					22387	REPAIRS/MAINTENANCE	53.66	
					22680	REPAIRS/MAINTENANCE	7.60	
0611	10/03/08	909.82 002713	SANTA CRUZ AUTO TECH, INC.		22431	OUT RPR # 9950	298.71	
					22543	OUT RPR # 315	611.11	
0612	10/03/08	233.58 135	SANTA CRUZ AUTO PARTS, INC.		22289	PARTS & SUPPLIES	38.99	
					22433	PARTS & SUPPLIES	4.05	
					22468	REV VEH PARTS	38.17	
					22469	REV VEH PARTS	152.37	
0613	10/03/08	111.21 973	SANTA CRUZ DODGE		22290	REV VEH PARTS	111.21	
0614	10/03/08	166.30 149	SANTA CRUZ SENTINEL	0	22656	10/08-10/09 RENEWAL	166.30	
0615	10/03/08	460.71 001976	SPORTWORKS NORTHWEST, INC.		22464	REV VEH PARTS	460.71	
0616	10/03/08	1,163.99 001234	SSI		22735	OUT RPR EQUIP/IT	1,163.99	
0617	10/03/08	356.79 002504	TIFCO INDUSTRIES		22665	PARTS & SUPPLIES	59.20	
					22683	PARTS & SUPPLIES	297.59	
					22710	CREDIT MEMO	-48.62	
					22711	PARTS & SUPPLIES	48.62	
0618 3	10/03/08	100.00 001227	TRANSIT MUTUAL INSURANCE CO		22658	TMI DRIVER TRAINING	100.00	
0619 3	10/03/08	51.45 007	UNITED PARCEL SERVICE		22688	FRT OUT/FLT	51.45	
0620	10/03/08	50,525.47 002829	VALLEY POWER SYSTEMS, INC.		21996	REV VEH PARTS	286.98	VOIDED
					21997	REV VEH PARTS	222.72	
					22077	REV VEH PARTS	30.54	
					22250	REV VEH PARTS	64.44	
					22251	REV VEH PARTS	528.13	
					22274	REV VEH PARTS	146.07	
					22378	PARTS & SUPPLIES	37.14	
					22390	PARTS & SUPPLIES	582.91	
					22420	REV VEH PARTS	64.52	
					22484	REV VEH PARTS	42.28	
					22485	CORE CREDIT	-10,488.70	
					22486	OUT RPR TRANSMISSION	7,665.63	
					22487	SMALL TOOL	25.71	
					22488	REV VEH PARTS	519.01	
					22489	REV VEH PARTS	286.98	
					22490	REV VEH PARTS	222.72	

5-1.3

PAGE 4

SANTA CRUZ METROPOLITAN TRANSIT DISTRICT CHECK JOURNAL DETAIL BY CHECK NUMBER ALL CHECKS FOR ACCOUNTS PAYABLE

DATE 11/04/08 07:07

CHECK NUMBER	CHECK DATE	CHECK AMOUNT	VENDOR	VENDOR NAME	VENDOR TYPE	TRANS. NUMBER	TRANSACTION DESCRIPTION	TRANSACTION AMOUNT	
						22491	REV VEH PARTS PARTS & SUPPLIES ENG KIT/ENG # 138 ENG KIT/ ENG # 139 REV VEH PARTS CORE CREDIT/ENG 138 REV VEH PARTS	30,54	
						22492	PARTS & SUPPLIES	37.14	
						22493	ENG KIT/ENG # 138	29,116.96	
						22494	ENG KIT/ ENG # 139	31,446.38	
						22497	REV VEH PARTS	146.07	
						22699	CORE CREDIT/ENG 138	-10,488.70	
30620 3	10/03/08	-50,525.47 (02829	VALLEY POWER SYSTEMS, INC.		21996	REV VEH PARTS REV VEH PARTS	-286.98 -222.72	**VOII
						21997	REV VEH PARTS	-222.72	
						22077	REV VEH PARTS	-30.54	
						22250	REV VEH PARTS	-64.44	
						22251	REV VEH PARTS	-528.13	
						22274	REV VEH PARTS	-146.07	
						22378	PARTS & SUPPLIES	-37.14	
						22390	PARTS & SUPPLIES	-582.91	
						22420	REV VEH PARTS	-64.52	
						22484	REV VEH PARTS	-42.28	
						22485	CORE CREDIT	10,488.70	
						22486	REV VEH PARTS REV VEH PARTS REV VEH PARTS REV VEH PARTS PARTS & SUPPLIES PARTS & SUPPLIES REV VEH PARTS REV VEH PARTS CORE CREDIT OUT RPR TRANSMISSION SMALL TOOL	-7,665.63	
						22487	SMALL TOOL REV VEH PARTS REV VEH PARTS REV VEH PARTS	-25.71	
						22488	REV VEH PARTS	-519.01	
						22489	REV VEH PARTS	-286.98	
						22490	REV VEH PARTS	-222.72	
						22491	REV VEH PARTS	-30.54	
						22492	REV VEH PARTS REV VEH PARTS PARTS & SUPPLIES ENG KIT/ENG # 138 ENG KIT/ ENG # 139 REV VEH PARTS CORE CREDIT/ENG 138	-37.14	
						22493	ENG KIT/ENG # 138	-29,116.96	
						22494	ENG KIT/ ENG # 139	-31,446.38	
						22497	REV VEH PARTS	-146.07	
				VERIZON CALIFORNIA VISION SERVICE PLAN VALLEY POWER SYSTEMS, INC.		22699	CORE CREDIT/ENG 138	10,488.70	
30621 1	0/03/08	53.63 4	34B	VERIZON CALIFORNIA		22718	MT BIEWLASKI	53.63	
30622 1	0/03/08	11,247.50 0	01043	VISION SERVICE PLAN		22623	MT BIEWLASKI OCT VISION INS REV VEH PARTS REV VEH PARTS	11,247.50	
30624 1	0/03/08	49,802.02 0	02829	VALLEY POWER SYSTEMS, INC.		22736	REV VEH PARTS	285.98	
							REV VEH PARTS	222.12	
						22738	REV VEH PARTS	30.54	
						22739	REV VER PARIS	240.07	
						22740 22741	PARIS & SUPPLIES	57,14	
						22742	OCT VISION INS REV VEH PARTS REV VEH PARTS REV VEH PARTS PARTS & SUPPLIES REV VEH PARTS REV VEH PARTS REV VEH PARTS REV VEH PARTS REV VEH PARTS CORE CREDIT OUT REP TRANSMISSION	520 12	
						22743	DEV VED FARIS	54 52	
						22743	REV VER FARTS	42 28	
						22745	COPE CREDIT	-10 488 70	
							OUT RPR TRANSMISSION	7 665 63	
						22747	SMALL TOOL	25 71	
						22748	REV VEH PARTS	519 01	
						22749	PARTS & SUPPLIES	582.91	
						22750	FNC KTT/FN # 139	29 116 96	
						22751	OUT RPR TRANSMISSION SMALL TOOL REV VEH PARTS PARTS & SUPPLIES ENG KIT/EN # 138 ENG KIT/EN # 139 CORE CREDIT ENG 138 INSPECTION/VERNON OUT RPP # 317	31 446 38	
						22752	CORE CREDIT ENG 138	~10 488 70	
30625 1	0/10/08	585 00 9	63	4 LESS TERMITE	7	22192	TNSDECTTON /VEDNON	585 00	
30626 1	0/10/08	1 963.00 9	02876	4 LESS TERMITE AA AUTO COLLISION CENTER ABBOTT STREET RADIATOR, INC.	1	22220	VIDEBCITON / VERION	1,962.99	
30627 1	0/10/08	475 04 0	01063	ABBOTT CTDEET DADIATOD INC		44 1 14 77696	OUT RER $\#$ 912	475.04	
3002/ I	0/10/00	475.04 0	01205	ADDUIT SIREEI RADIATOR, INC.		22090	001 KFK # 9812	475.04	

PAGE 5

CHECK NUMBER	CHECK DATE	CHECK VE AMOUNT			VENDOR TYPE	TRANS. NUMBER		TRANSACTION COMME AMOUNT
30628	10/10/08	3 465 66 00	12509	NAME ACCOUNTEMPS AMERICAN MESSAGING SVCS, LLC ASSURANT EMPLOYEE BENEFITS AT&T/MCI B & B SMALL ENGINE BAY COMMUNICATIONS BAY PHOTO LAB BEAUTZ, JAN BEE CLENE BUS & EQUIPMENT BUSTICHI, DENE CITY OF SANTA CRUZ CITY OF SANTA CRUZ CITY OF SANTA CRUZ CITY OF WATSONVILLE CLASSIC GRAPHICS CLEAN ENERGY COAST PAPER & SUPPLY INC. COSTCO CRUZ CAR WASH CUMMINS WEST, INC. DAIMLER BUSES N. AMERICA INC. DEPARTMENT OF MOTOR VEHICLES DIXON & SON TIRE, INC.		22873	TEMP/OPS/PT W/E 8/29	1.591.32
50020	10/10/00	5,405.00 00	2309	ACCOUNTERID		22874	ADJUSTMENT	-10.68
						22875	TEMP/OPS/PT W/E 9/26	1,885.02
30629	10/10/08	193.44 00	2861	AMERICAN MESSAGING SVCS. LLC		22859	OCT PAGERS	193.44
30630	10/10/08	18,402.38 94	¥1	ASSURANT EMPLOYEE BENEFITS		22936	OCT LTD INS	18,402.38
30631	10/10/08	4,144.64 00)1B	AT&T/MCI		22858	SEPT PHONES	4,144.64
30632	10/10/08	81.59 00	02689	B & B SMALL ENGINE		22511	REPAIRS/MAINTENANCE	18.76
						22512	REPAIRS/MAINTENANCE	62.83
30633	10/10/08	155.75 00	1856	BAY COMMUNICATIONS	7	22846	SERVICE/ENCINAL	89.00
						22847	SERVICE/PACIFIC	66.75
30634	10/10/08	12.73 12	23	BAY PHOTO LAB		22541	PHOTO PROCESS/PT	12.73
30635	10/10/08	100.00 BO	03	BEAUTZ, JAN	7	22817	SEPT BOARD MTGS	100.00
30636	10/10/08	375.00 47	78	BEE CLENE	0	22697	CARPET-PACIFIC	375.00
30637	10/10/08	468.19 00.	2189	BUS & EQUIPMENT		22765	REV VEH PARTS	436.85
	10/10/00	100 00 00			-	22766	REV VEH PARTS	31.34
30638	10/10/08	100.00 BO	18	BUSTICHI, DENE	.7	22818	SEPT BUARD MIGS	212 50
30639	10/10/08	850.00 00	1346	CITY OF SANTA CRUZ		22835	DARKING DEF FEES	637 50
20640	10/10/00		1011	ATHY OF GAMES CDUP		22030	FARLING DEF FEED	25 00
30640	10/10/08	25,00 00.	1911	CITY OF MARCONUTLE		22000	GEDT BOARD MTGS	50.00
30641	10/10/08	12 122 06 00	174	CLIE OF WAISONVEDED		22525	OUT ROR # 2308	7.324.40
50042	10/10/08	12,132.90 90.	9	CHASSIC GRAFNICS		22612	OUT RPR # 2500	4,808,56
30643	10/10/08	14 370 67 00	1124	CLEAN ENERGY		22681	LNG/FLT	14.370.67
30644	10/10/08	284.42 07	5	COAST PAPER & SUPPLY INC.		22536	CLEANING SUPPLIES	167.89
50011	20/20/00		2			22539	CLEANING SUPPLIES	116.53
30645	10/10/08	139.28 002	2063	COSTCO		22501	OFFICE SUPPLY/OPS	98.99
	· · ·					22617	PHOTO PROCESS/OPS	4.39
						22702	PHOTO PROCESS/OPS	8.25
						22703	PHOTO PROCESS/OPS	4.84
						22704	PHOTO PROCESS/OPS	3.55
						22705	PHOTO PROCESS/OPS	2.81
						22706	PHOTO PROCESS/OPS	1.68 5 (1
						22707	PHOTO PROCESS/OPS	5.61
						22708	PHOTO PROCESS/OPS	1 60
20646	10/10/00	1 500 00 000	1040	ODUR CAR WACH		22/09	CEDT VEN WACH DT	901 98
30646	10/10/08	1,520.38 00.	1048	CRUZ CAR WASH		220/0	ALC VER WASH/PI	618 40
30647	10/10/09	1 603 53 50	Λ	CUMMING MEGT INC		22676	REV VEH DARTS	1.683.52
30648	10/10/08	723 21 001	1000	DATMLER BUSES N AMERICA INC.		22684	REV VEH PARTS	215.48
50040	10/10/00	725.21 00.	1000	DATIMER DODED IN. MERICIA INC.		22695	REV VEH PARTS	507.73
30649	10/10/08	279,907 44 154	4	DEPARTMENT OF MOTOR VEHICLES		22927	SALES TAX	34,988,43
500.0	20/20/00	2,0,00 11 20	-			22928	SALES TAX	34,988,43
						22929	SALES TAX	34,988.43
						22930	SALES TAX	34,988.43
						22931	SALES TAX	34,988.43
						22932	SALES TAX	34,988.43
						22933	SALES TAX	34,988.43
						22934	SALES TAX	34,988.43
	10/10/08	13,653.65 085	5	DIXON & SON TIRE, INC.		22764	TIRES & TUBES	437.52
30650						22767		15 00

DATE 11/04/08 07:07

HECK UMBER	CHECK DATE	CHECK VENDOR AMOUNT	VENDOR NAME	VENDOR TYPE	TRANS. NUMBER	TRANSACTION DESCRIPTION	TRANSACTION CC AMOUNT	OMMENT
					22768	TIRES & TUBES TIRES & TUBES	15 00	
					22/08	TIRES & TUBES	401 71	
					22769 22770	TIRES & TUBES	441,71	
					22770	TIRES & TUBES	1 670 60	
					22771	TIRES & TUBES	1078.08	
					22772	TIRES & TUBES	422,09	
					22860 22861	TIRES & TUBES	400 10	
					22861	TIRES & TUBES	442.IV	
					22862	TIRES & TUBES	540.49 045 70	
			<i>i</i>		22863	TIRES & TUBES	040.79	
					22864	TIRES & TUBES	2, IIU.49	
					22865	TIRES & TUBES	JZ.35 401 71	
					22866	TIRES & TUBES	421,71	
					22867	TIRES & TUBES	212.10	
					22868	TIRES & TUBES	1,045.75	
					22809	TIRES & TUBES	525,51 650 57	
					22870	TIRES & TUBES	410 67	
					22871	TIRES & TUBES	100 10	
20651	10/10/00		DUED CORDER OF THE		22908	TIRES & TUBES	100.13	
30651	10/10/08	2,562.03 001492	EVERGREEN OIL INC.		22613	HAZ WASTE DISP	319.08	
			ATT TA TT A		22614	HAZ WASIE DISP	1042.90	
30652	10/10/08	278.28 117	атраа рас		22025	REV VER PARIS	150 05	
20652	10/10/00	100 00 000			22694	CLEANING CHODIY/FIT	179 93	
30653	10/10/08	1/9.93 282	GRAINGER UNCEN DONALD N	-7	22/00	CUEANING SUPPLI/FDI	100.00	
20054	10/10/08	100.00 8021	HAGEN, DUNADD N.	/	22019	DDOF CVCC TUDU 9/21	60 472 19	
30655	10/10/08	50,472.19 001035	HARRIS & ASSUCIAIES		22/20	EMDLOVEE TEAVEL	261 81	
20650	10/10/08	201.01 EU21	HIDINER, INCRAS	7	22/95	GEDT BOARD MTGS	50 00	
30657	10/10/08	469 29 166	HIMRDE, MICHEDDE NOCE CUÓD THE	'	22020	PEDATOS /MAINTENANCE	40.20	
20020	10/10/08	409.38 100	HOSE SHOF, THE		22780	REPATRS /MAINTENANCE	276.48	
					22781	REV VEH PARTS	75.19	
					22783	REV VEH PARTS	24.25	
					22784	PARTS & SUPPLIES	53.26	
30659	10/10/08	468 81 215	EVERGREEN OIL INC. GILLIG LLC GRAINGER HAGEN, DONALD N. HARRIS & ASSOCIATES HILTNER, THOMAS HINKLE, MICHELLE HOSE SHOP, THE IKON OFFICE SOLUTIONS KELLY SERVICES, INC. KENVILLE LOCKSMITHS		22937	6/20-9/22 MAINT/OPS	468.81	
30660	10/10/08	1 920 00 878	KELLY SERVICES INC		22876	TEMP/OPS W/E 9/21	960.00	
20000	10/10/00	1,920.00 010			22960	TEMP/OPS W/E $9/28$	960.00	
30661	10/10/08	771.42.074	KENVILLE LOCKSMITHS	7	22606	SERVICE/METRO CENTER	753.95	
20001	20/20/00	772.12 0.1			22607	REPATRS /MAINTENANCE	17.47	
30662	10/10/08	900 00 852	LAW OFFICES OF MARIE F. SANG	7		WORK COMP FUND	135.00	
50002	10/10/00	200.00 002			22792	WORK COMP FUND	285.00	
					22793	WORK COMP FUND	300.00	
					22794	WORK COMP FUND	180.00	
30663	10/10/08	650.00 764	MERCURY METALS		22712	RAMP REPAIR # 104	650.00	
30664	10/10/08	119.26 001052	LAW OFFICES OF MARIE F. SANG MERCURY METALS MID VALLEY SUPPLY MISSION UNIFORM		22692	SEPI BOARD MTGS REPAIRS/MAINTENANCE REPAIRS/MAINTENANCE REV VEH PARTS PARTS & SUPPLIES 6/20-9/22 MAINT/OPS TEMP/OPS W/E 9/21 TEMP/OPS W/E	119.26	
30665	10/10/08	707.26 041	MISSION UNIFORM		22460	UNIF/LAUNDRY/FAC	67.89	
	.,				22517	UNIF/LAUNDRY/FLT	50,60	
					22518	UNIF/LAUNDRY/FLT	43.26	
					22519	UNIF/LAUNDRY/FLT	280.63	
					22520	UNIF/LAUNDRY/FLT	127.26	
					22660	UNIF/LAUNDRY/FAC	10.36	
					22678		107 05	

DATE 11/04/08 07:07

リー

SANTA CRUZ METROPOLITAN TRANSIT DISTRICT CHECK JOURNAL DETAIL BY CHECK NUMBER ALL CHECKS FOR ACCOUNTS PAYABLE

CHECK NUMBER	CHECK DATE	CHECK VENDOR AMOUNT	VENDOR NAME NEW FLYER INDUSTRIES LIMITED NEXTEL COMMUNICATIONS NICOL, KIRBY NORTH BAY FORD LINC-MERCURY PACIFIC GAS & ELECTRIC PARADISE LANDSCAPE INC PIED PIPER EXTERMINATORS, INC PRINT GALLERY, THE REGISTER PAJARONIAN REILLY, EMILY RNL DESIGN ROTKIN, MIKE S.C. FUELS SALINAS VALLEY FORD SALES SANTA CRUZ AUTO TECH, INC. SANTA CRUZ AUTO PARTS, INC. SANTA CRUZ MUNICIPAL UTILITIES SANTA CRUZ MUNICIPAL UTILITIES SANTA CRUZ MUNICIPAL UTILITIES SANTA CRUZ MUNICIPAL UTILITIES UNITED PARCEL SERVICE UNITED PARCEL SERVICE UNITED SITE SERVICES VALLEY POWER SYSTEMS, INC.	VENDOR TYPE	TRANS. NUMBER	TRANSACTION DESCRIPTION	TRANSACTION COMMENT AMOUNT
					00011		202 40
30666	10/10/08		NEW FLYER INDUSTRIES LIMITED		22811	REV VEH PARTS	203.40
30667	10/10/08	1,694.01 002721	NEXTEL COMMUNICATIONS	-	22/80	GEDE DOXDD MEGG	1,094,01
30668	10/10/08	50.00 B020	NICOL, KIRBI Normu day fodd i ing Mercury	/	22821	OUT DDD # 715	229.28
30609	10/10/08	6 976 33 004	DACTETC CAS & ELECTRIC		22323	$\frac{9}{27} - \frac{9}{24} + \frac{110}{110}$	1 780 77
30070	10/10/08	0,970.23 009	PACIFIC GAD & EDECIRIC		22799	0/27 - 0/24 110 VERTICIAN	63 88
					22800	9/27 - 9/24 1217 RIVER	53 43
					22802	8/27-9/24 1200 RIVER	1 294 99
					22002	$\frac{9}{26} \frac{9}{24} \frac{1200}{111}$ DIBOTS	3 783 16
20671	10/10/09	007 00 0E0	DADADTER TANDECADE INC	0	22930	OCT MAINTENANCE	887 00
20672	10/10/08	150 00 491	DIED DIEU EVERMINATORS INC	U	22042	GEDT DEST CONTROL	48.50
30072	10/10/00	100.00 481	FIED FIFER EXTERMINATORS, INC	•	22663	SEPT PEST CONTROL	48.50
					22664	SEDT DEST CONTROL	53.00
20672	10/10/08	1 592 67 156	DDINT CALLEDY THE		22004	PRINTING/MTC	1.583.67
30674	10/10/08	118 20 0613	PRINT GAUBBRI, IND DEGIGTER DATARONIAN		22508	CLASS ADV-PURCHASING	118.20
20675	10/10/08	100 00 B011	DETLLY EMILY	7	22822	SEPT BOARD MTGS	100.00
30676	10/10/08	30 551 84 904	RNL DESIGN	'	22957	SVCS THRU 6/30 MB	23,738.52
50070	10/10/00	50,551.04 904	ICC PROTON		22958	SVCS THRU 6/30 MB	2,155,92
					22959	SVCS THRU 6/30 MB	4,657,40
30677	10/10/08	100 00 B015	ROTKIN MIKE	7	22823	SEPT BOARD MTGS	100.00
30678	10/10/08	24 738 98 966	S C FIIFLS	0	22698	DETSEL/FLT	24,738,98
30679	10/10/08	1,083,82,018	SALTNAS VALLEY FORD SALES	Ŭ	22528	REV VEH PARTS	1,083,82
30680	10/10/08	1,403.36 002713	SANTA CRUZ AUTO TECH. INC.		22909	OUT RPR # 319	1,403.36
30681	10/10/08	140.44 135	SANTA CRUZ AUTO PARTS, INC.		22513	REV VEH PARTS	9.82
			· · · · · · · · · · · · · · · · · · ·		22515	PARTS & SUPPLIES	39,79
					22516	PARTS & SUPPLIES	33.65
					22534	PARTS & SUPPLIES	57.18
30682	10/10/08	9,672.58 079	SANTA CRUZ MUNICIPAL UTILITIE	5	22942	8/22-9/18 ENCINAL	863.33
					22943	8/22-9/18 ENCINAL	183.13
					22944	8/22-9/18 GOLF CLUB	988.06
					22945	8/23-9/18 PACIFIC	92.32
					22946	8/23-9/18 PACIFIC	2,536.68
					22947	8/22-9/18 1200 RIVER	2,777.15
					22948	8/22-9/18 VERNON	403.34
					22949	8/22-9/18 VERNON	95.89
					22950	8/22-9/18 111 DUBOIS	128,90
					22951	8/22-9/18 RIVER	825.56
					22952	8/22-9/18 GOLF CLUB	99.58
					22953	8/22-9/18 1217 RIVER	291.32
					22954	8/22-9/18 111 DUBOIS	387.32
30683	10/10/08	711.00 174	SAYLOR & HILL COMPANY		22828	11/08-11/09 RENEWAL	711.00
30684	10/10/08	2,500.00 002267	SHAW & YODER, INC.		22787	SEPT LEGISLATIVE SVC	2,500.00
30685	10/10/08	100.00 B012	SPENCE, PAT	7	22824	SEPT BOARD MTGS	100.00
30686	10/10/08	50.00 B017	STONE, MARK	7	22825	SEPT BOARD MTGS	50.00
30687	10/10/08	844,35 001800	THERMU KING OF SALINAS, INC		22897	PARTS & SUPPLIES	844,35
30688	10/10/08	470.46 002504	TIFCO INDUSTRIES		22848	PARTS & SUPPLIES	376.22
	10/10/00				22849	PARTS & SUPPLIES	74.24 20.22
30689	10/10/08	29.33 007	UNITED PARCEL SERVICE		22939	FRT OUT/FLT	29.33
30690	10/10/08	10.83 946	UNITED SITE SERVICES		22785	FENCE RENT/DUBOIS	10.83
30691	10/10/08	1,558.36 002829	VALLEY POWER SYSTEMS, INC.		22537	REV VEH PARTS	23.58

PAGE 8

CHECK	CHECK	CHECK VEN	dor vei	NDOR ME	VENDOR	TRANS.	TRANSACTION	TRANSACTION COMME
				4E SSEUR, AIMEE ST PAYMENT CENTER STERN ROOFING SERVICE CB-OSH COMMERCIAL SERVICES MEDICAL SERVICE CO. ARD'S SEPTIC SERVICE CT HISON, BARISONE, CONDOTTI & COMATIC DOOR SYSTEMS, INC. CLES, PATRICIA C CLENE HEYS CLEANING WAN ARMSTRONG LON'S FIRE EXTINGUISHER I GOVERNMENT, INC. TRAL WELDER'S SUPPLY, INC. Y OF SANTA CRUZ SSIC GRAPHICS IAN ENERGY TCH COURIERS E SUPPLY COMPANY, INC. ERICA BANK TCO MINS WEST, INC. ON & SON TIRE, INC. LOGICAL CONCERNS INC. OMETRICS RGREEN OIL INC.				
						22605	REV VEH PARTS	1,534.78
30692	10/10/08	25.00 T17	0 VAS	SSEUR, AIMEE		22961	S&D MONTH PASS (OCT)	25,00
30693	10/10/08	91.68 436	WES	ST PAYMENT CENTER		22753	CA 08 CIVIL TRIAL	91.68
30694	10/10/08	2,662.50 001	160 WES	STERN ROOFING SERVICE		22624	OPS/ROOF	2,662.50
30695	10/10/08	108.67 042	WF(B-OSH COMMERCIAL SERVICES		22851	REPAIRS/MAINTENANCE	48.51
	,,	20070 012				22852	REPATRS/MAINTENANCE	6.20
						22853	REPAIRS / MAINTENANCE	20.55
						22854	REPAIRS/MAINTENANCE	34.24
						22855	CASH BACK CREDIT	-0.83
30696	10/10/08	194 06 186	WITT	SON GEORGE H INC		22514	REPATRS /MAINTENANCE	194.06
30697	10/10/08	116 69 147	266	MEDICAL SERVICE CO		222314	SAFETY SUPPLIES	116.69
30698	10/17/08	365 00 001	016 01.1	ADIG SEPTIC SERVICE	7	22021	HAZ WASTE DISP	365.00
30699	10/17/08	166 59 001	עדט געס געעע	T	,	23033	SEPT PHONES / OPS	166.59
30700	10/17/00	E10 66 976	A10 ATC	LI CONDARTANE CONDORT &	7	23033	LEGAL SUCS / 425 FRONT	510 66
30701	10/17/08	E12 22 247	7110	OMATTC DOOD SYSTEMS INC	•	22100	SERVICE / DACIETC	523 81
20101	10/1//00	515.55 247	AUI	OPATIC DOOR SISTEMS, INC.		25100	DISCOUNT TAKEN	-10 48
20702	10/17/08	120 00 542	דער כ	LSON, GEORGE H., INC. MEDICAL SERVICE CO. ARD'S SEPTIC SERVICE T CHISON, BARISONE, CONDOTTI & COMATIC DOOR SYSTEMS, INC.		22095	TRAVEL ADVANCE	120 00
20702	10/17/00	120.00 E43	- AV 	OTENE	0	23033	CAPPET /VERNON	575 00
20703	10/17/00	575.00 478	DEE	UEVE CIENTNO	7	22043	TANTTOPTAL /DT	774 00
30704	10/17/00	774.00 011	BEN	LEIS CLEANING	/	22010	00 NIDIT GEBUICES	800.00
30705	10/17/00	800.00 616		NAN ARMSIRONG		23083	OFOT CODINCIED (MTC	475 00
30706	10/17/08	475.00 002	J34 CAR	LUN'S FIRE EXTINGUISHER		22/59	ADODE LICENCE	1 610 00
30707	10/17/08	1,610.00 002	DZ7 CDM	GOVERNMENT, INC.		22829	ADUBE DICENSE	10 80
30708	10/17/08	10.80 172		IRAL WEDDER'S SUPPLI, INC.		22093	CIDINDER/FDI	27 20
30709	10/1//08	862.76 001	546 C11	I OF SANIA CRUZ		22902	TNCD CUCC/MD	835 38
20710	10/17/00	1 000 38 000		COTO CONDUTOS		23094		1 807 38
20711	10/17/00	17 102 26 001		SSIC GRAPHICS		22007	0/27 LNC/FLT	8 671 06
30/11	10/1//08	17,102.28 001		AN ENERGI		22007		8 431 20
20712	10/17/00	70 00 001				22000	DDOR GUCC/DICK	70.00
20712	10/17/08	70.00 001 E02 00 002		THE COURTERS		23003	CIENNING SUDDLIES	502 90
30713	10/17/08	502.90 002		E SUPPLI COMPANI, INC.		22850	WORK COMD FIRID	36 073 72
30714	10/17/08	36,073.72 002		ERICA BANK		22/90	NURE COMP FOND	JU, U/J. 12
30715	10/17/08	4.31 002	163 CUS	TCO		220/2	PADEO & CUDDITES	
30716	10/17/08	1.14 504	CUM	MINS WEST, INC.		22/60	TARIS & SUPPLIES	204 71
30/1/	10/1//08	4,559.35 085	DIX	ON & SON TIRE, INC.		22881	TIKES & IUDES TTDDC : TTDDC	224.71
						22002	TIRES & TUBES	643 93
						22683	LIKES & IUDES	020 24
						22884	TIRES & IUBES	1 267 57
						22885	TIRES & LUBES	192 51
						22886	ILKAS & IUDES TIDES : TUDES	422.51
						22889	LIKES & IUDES	422.10
20710	10/17/00	500 00 000		LOGICAL CONCEDNO INC		22907	LIKES & LUDES	500.00
30718	10/17/08	500.00 002	56Z ECU	DUGICAL CONCERNS INC.		23091	WALER DRAINAGE/MD	500.00
30720	10/17/08	88.40 298	ERG	UNDIKIUS		22013	SCURING SERVICES	00,4U 92 75
30720	10/17/08	93.75 0014	:72 EVE	RURDAN ENTERDRIGHT INC.		22/3/	DEDATOS MATNEENIANCE	10 01
30121	T0/T1/08	69.18 001	./Z FER	GUDUM ENTERPRISES INC.		22/11	REFAIRS/MAINTENANCE	12.V1
20700	10/17/00	000 05 617				22778	REPAIRS/MAINTENANCE	5/.1/ 101 00
30722	10/1//08	930.35 647	GFI	GENFARE		22803	REV VEH PARTS	140.27
						22857	REV VEH PARTS	142.37
	a 0 / a m /			AND 'S SEFIC SERVICE T CHISON, BARISONE, CONDOTTI & COMATIC DOOR SYSTEMS, INC. LES, PATRICIA C CLENE LLEYS CLEANING WIN ARMSTRONG 'LON'S FIRE EXTINGUISHER 'GOVERNMENT, INC. TRAL WELDER'S SUPPLY, INC. 'Y OF SANTA CRUZ SSIC GRAPHICS CAN ENERGY TCH COURIERS E SUPPLY COMPANY, INC. ERICA BANK TCO MINS WEST, INC. ON & SON TIRE, INC. LOGICAL CONCERNS INC. OMETRICS RGREEN OIL INC. GENFARE LIG LLC		22989	TIRES & TUBES WATER DRAINAGE/MB SCORING SERVICES HAZ WASTE DISP REPAIRS/MAINTENANCE REV VEH PARTS REV VEH PARTS REV VEH PARTS REV VEH PARTS REV VEH PARTS	686.69
30723	10/17/08	2,007.43 117	GIL	FIG FFG		22810	REV VEH PARTS	2,007.43

CHECK NUMBER	DATE	AMOUNT	VENDOR	VENDOR NAME	VENDOR TYPE	TRANS. NUMBER	DESCRIPTION	TRANSACTION AMOUNT	COMMENT
				VENDOR NAME GOLDEN GATE SYSTEMS GREENWASTE RECOVERY, INC.					
30724	10/17/08	874.12	001029	GOLDEN GATE SYSTEMS	0	22830	OFFICE SUPPLY/IT	874.12	
30725	10/17/08	1,059.27	001097	GREENWASTE RECOVERY, INC.		23054	SEPT GARB/KINS VLG	174.55	
		•				23057	OCT-DEC GARB/BIG BSN	52.50	
						23058	OCT-DEC GARB/FREEDOM	52.50	
						23059	OCT-DEC GARB/FREEDOM	52.50	
						23060	OCT-DEC GARB/LOMOND	52.50	
						23061	SEPT GARB/MT HERMON	70.45	
						23062	OCT-DEC GARB/SOQUEL OCT-DEC GARB/SOQUEL SEPT GARB/GREEN VLY	52.50	
						23063	OCT-DEC GARB/SOQUEL	52.50	
						23064	SEPT GARB/GREEN VLY	26 25	
						23065	OCT-DEC GARB/HWY 17 OCT-DEC GARB/FREEDOM SEPT GARB/RESEARCH	157.50	
						23066	OCT-DEC GARB/FREEDOM	105.00	
						23067	SEPT GARB/RESEARCH	210.52	
30726 3	10/17/08	474.42	001198	HARLAND		23010	AP CHECKS/FINANCE	474.42	
30727 3	10/17/08	89.87	510A	HASLER, INC.		23069	11/1-11/30 RENTAL	41.04	
						23092	11/1-11/30 RENTL/ADM	48.83	
30728 3	10/17/08	43.73	166	HOSE SHOP, THE		22782	OCT-DEC GARB/HWY 17 OCT-DEC GARB/HWY 17 OCT-DEC GARB/FREEDOM SEPT GARB/RESEARCH AP CHECKS/FINANCE 11/1-11/30 RENTAL 11/1-11/30 RENTL/ADM PARTS & SUPPLIES REV VEH PARTS FUEL CARDS DRUG TESTS PROF/TECH SVC/RISK CLEANING SUPPLIES CLEANING SUPPLIES	18.67	
						22970	REV VEH PARTS	25.06	
30729 3	10/17/08	189.73	001163	INNERWORKINGS, INC		22987	FUEL CARDS DRUG TESTS PROF/TECH SVC/RISK CLEANING SUPPLIES CLEANING SUPPLIES CLEANING SUPPLIES	189.73	
30730 3	10/17/08	122.50	001093	KROLL LABORATORY SPECIALISTS		23002	DRUG TESTS	122.50	
30731 1	10/17/08	30.00	880	LEXISNEXIS		23013	PROF/TECH SVC/RISK	30.00	
30732 3	10/17/08	1,148.42	001052	MID VALLEY SUPPLY		22691	CLEANING SUPPLIES	665.86	
						22805	CLEANING SUPPLIES	444.23	
				HARLAND HASLER, INC. HOSE SHOP, THE INNERWORKINGS, INC KROLL LABORATORY SPECIALISTS LEXISNEXIS MID VALLEY SUPPLY MISSION UNIFORM NCLN20, INC. NEXTEL COMMUNICATIONS NORTH BAY FORD LINC-MERCURY PACIFIC GAS & ELECTRIC PALACE ART & OFFICE SUPPLY		22856	CLEANING SUPPLIES	22.03	
30733 1	10/17/08	496.05	041	MISSION UNIFORM		22661	UNIF/LAUNDRY/FAC UNIF/LAUNDRY/FLT UNIF/LAUNDRY/FLT UNIF/LAUNDRY/FLT UNIF/LAUNDRY/PT SEPT SECURITY/OPS 9/4-10/3 PHONES/PT REV VEH PARTS 8/29-9/29 PACIFIC 8/23-10/3 KINGS VLG OFFICE SUPPLIES/FIN OFFICE SUPPLY/LGL	69.60	
						22676	UNIF/LAUNDRY/FLT	299.17	
						22677	UNIF/LAUNDRY/FLT	50.60	
						22679	UNIF/LAUNDRY/FLT	43.26	
						22898	UNIF/LAUNDRY/PT	33.42	
30734 1	10/17/08	14,300.82	002891	NCLN20, INC.		23078	SEPT SECURITY/OPS	14,300.82	
30735 1	10/17/08	1,378.33	002721	NEXTEL COMMUNICATIONS		23077	9/4-10/3 PHONES/PT	1,378.33	
30736 1	10/17/08	25.37	004	NORTH BAY FORD LINC-MERCURY		22689	REV VEH PARTS	25.37	
30737	10/17/08	4,983.50	009	PACIFIC GAS & ELECTRIC		22977	8/29-9/29 PACIFIC	2,286.45	
20720 1	10/17/00	1 (50 00	0.4.2			23048	8/23-10/3 KINGS VLG	2,697.05	
30/38]	10/1//08	1,658.82	043	PALACE ART & OFFICE SUPPLY		22666	OFFICE SUPPLIES/FIN	111.01	
						22754 22796	OFFICE SUPPLY/ADM		
						22797	OFFICE SUPPLY	37.95 455.57 28.16	
						22841	OFFICE SUPPLI	28.16	
						22877	OFFICE SUPPLIES/FAC OFFICE SUPPLY/OPS	99.80	
						22926	OFFICE SUPPLIES/MTC	3.43	
						22941	OFFICE SUPPLIES/MIC	596.49	
						22955	CREDIT MEMO	-5.01	
						23003	OFFICE SUPPLY/HRD	46.07	
						23012	OFFICE SUPPLY-LGL	45.01	
							OFFICE SUPPLIES/PT	230.97	
30739 1	10/17/08	70 00	481	PIED PIPER EXTERMINATORS, INC PROBUILD	•	22993	SEPT PEST CONTROL	70.00	
30740 1	0/17/08	26 25	107A	PROBUTED		22685	REPAIRS/MAINTENANCE		
201-10-1	LU/ 1// 00	00.00	LUIA	LUCDOTID		22005	REPAIRS/MAINTENANCE	10.73	

5-1.10

SANTA CRUZ METROPOLITAN TRANSIT DISTRICT CHECK JOURNAL DETAIL BY CHECK NUMBER ALL CHECKS FOR ACCOUNTS PAYABLE

CHECK NUMBER	CHECK DATE	CHECK V AMOUNT	ENDOR	VENDOR NAME RENAISSANCE ESMERALDA RESORT RENAISSANCE ESMERALDA RESORT S.C. FUELS SALINAS VALLEY FORD SALES SANTA CRUZ AUTO TECH, INC. SANTA CRUZ AUTO PARTS, INC. SANTA CRUZ MUNICIPAL UTILITIE SPORTWORKS NORTHWEST, INC. STATE BOARD OF EQUALIZATION STEVE'S UNION SERVICE TELEPATH CORPORATION THERMO KING OF SALINAS, INC TOWNSEND'S AUTO PARTS U.S. BANK UNITED PARCEL SERVICE VALLEY POWER SYSTEMS, INC.	VENDOR TYPE	TRANS. NUMBER	TRANSACTION DESCRIPTION	TRANSACTION AMOUNT	COMMENT
								105 57	
30741	10/17/08	640.01 0	001236	RENALSSANCE ESMERALDA RESORT		23089	10/27-10/29/AVILES	426.67	VOIDED
20741	10/17/00	C 4 0 0 7 0	01020	NEWATAONNOL DOMENALDA DEGODE		23090	10/27-10/29/SLATER	426 67	++VOTD
30/41	10/1//08	-640.01 U	01236	RENAISSANCE ESMERALDA RESORT		23089	10/2/-10/29/AVILES	-420.0/	* VOID
20742	10/17/00	04 100 FO 0			0	23090	10/2/-10/29/SLATER	-213.34	
30742	10/17/08	24,122.50 9	100	S.C. FUELS	0	22//5		24,122.30	
20743	10/17/08	3,011.10 0	110	CANTA CHIZ AUTO TECH INC		22090	ALV VER PARIS	2,011.10 205 76	
30744	10/1//08	1,091.05 0	02/13	SANIA CRUZ AUIO IECH, INC.		22903	OUI RER # 205	59.20	
						22910	OIL CHANGE	59.20	
						22211	OTL CHANGE	59.20	
						22912	OIL CHANGE	59.20	
						22914	OIL CHANGE	59.20	
						22915	OIL CHANGE	59.20	
						22916	OIL CHANGE	50.01	
						22917	OIL CHANGE	50.01	
						22918	OIL CHANGE	50.01	
						22919	OIL CHANGE	50.01	
						22920	OIL CHANGE	50.01	
						22921	OIL CHANGE	50.01	
						22922	OIL CHANGE	50.01	
						22923	OIL CHANGE	50.01	
						22924	OIL CHANGE	50.01	
30745	0745 10/17/08	428.85 1	35	SANTA CRUZ AUTO PARTS, INC.		22693	PARTS & SUPPLIES	17.22	
						22762	REV VEH PARTS	134.42	
						22763	REV VEH PARTS	120.00	
						22808	OTH MOB SUPPLIES	25.11	
						22809	OTH MOB SUPPLIES	12.55	
						22837	EMP TOOLS	108,48	
						22900	REV VEH PARTS	11.07	
30746	10/17/08	227.22 0	79	SANTA CRUZ MUNICIPAL UTILITIE	s	22972	7/26-9/23 RESEARCH	227.22	
30747	10/17/08	3,413.00 0	01976	SPORTWORKS NORTHWEST, INC.		22756	REV VEH PARTS	3,413.00	
30748	10/17/08	686.22 0	8UA	STATE BOARD OF EQUALIZATION		23084	JUL-SEPT 08 FUEL TAX	17 055 00	
30749	10/17/08	17,055.82 01	01648	STEVE'S UNION SERVICE		22903	SEPT FUEL/PI	1,055.62	
30750	10/1//08	3,012.41 0	02805	IELEPATH CORPORATION		22000	OCT MAINT/PDDC	2 707 41	
20751	10/17/08	1 532 69 00	01000	THERMO KING OF CALINAS INC		22004	DEV VEN DADTO	1 533 69	
30752	10/17/08	443 76 1	70	TOWNSENDIG AUTO DADTE		22090	CLEANING GUDDLIES	215 52	
50.52	10/1//00	410,00 1	/0	10mbbine & Abio IARib		22996	REV VEH PARTS	170.30	
						22997	REV VEH PARTS	57.94	
30753	10/17/08	11.484.39 05	57	U.S. BANK		23096	4246044555645971	5,096.42	
		,_01.000 0.				23097	4246044555645971	2,352.90	
						23098	4246044555645971	3,496.00	
						23099	4246044555645971	539.07	
30754	10/17/08	52.29 00	07	UNITED PARCEL SERVICE		23025	FRT OUT/FLT	52.29	
30755	10/17/08	295,717.45 00	02829	VALLEY POWER SYSTEMS, INC.		22812	REV VEH PARTS	33.70	
			-			22813	REV VEH PARTS	150.12	
						22815	REV VEH PARTS	74.82	
						22969	REV VEH PARTS	3,494.39	
						23080	95% BUS 2305	145,982.21	

DATE: 10/01/08 THRU 10/31/08

								10/01/08 THRU IC	
		CHECK		VENDOR NAME	VENDOR	TRANS.	TRANSACTION	TRANSACTION CO	OMMENT
CHECK	CHECK	CHECK	VENDOR	NAME	TYPE	NUMBER	DESCRIPTION	AMOUNT	
NUMBER	DATE	AMOUNT							
				WAGER CO., INC. ROBERT WATSONVILLE CADILLAC, BUICK, WEISS, AMY L. WESTERN STATES OIL CO., INC. ZEE MEDICAL SERVICE CO. MERCED ATTORNEY SERVICES PROF SVCS/RISK RENAISSANCE ESMERALDA RESORT 10/27-10/29/AVILES RENAISSANCE ESMERALDA RESORT		00750	OTT POP FOLLTP	695.98	
30756	10/17/08	695.98	001986	WAGER CO., INC. ROBERT		22/20	DEV VEH DARTS	4,467.29	
30757	10/17/08	2,571.99	001223	WATSONVILLE CADILLAC, BUICK,		22901	DEV VEN PARTS	52.61	
						22902	CREDIT NOTE	-1,947.91	
					7	23030	GEDT INTERPRETER	70.00	
30758	10/17/08	70.00	682	WEISS, AMY L.	1	22/00	9/29 FUEL/LUB/FLT	8,536.34	
30759	10/17/08	8,536.34	001506	WESTERN STATES OIL CO., INC.		22099	SAFETY SUPPLIES	79.37	
30760	10/17/08	260.30	147	ZEE MEDICAL SERVICE CO.		22027	SAFETY SUPPLIES	82.30	
						23055	SAFETY SUPPLIES	98.63	
				WERGER AMMONIUM GERUTORS		23101	PROF SVCS/RISK	55.00 M2	ANUAL
30761N	410/16/08	55.00	R535	MERCED ATTORNEY SERVICES DROF SVCS/RISK		20101	1101 5705,0111		
	110/15/00	106 67	001236	RENATSSANCE ESMERALDA RESORT		23102	10/27-10/29/AVILES	426.67 M	ANUAL
307621	410/15/08	420.07	001230	10/27 - 10/29/AVILES				010 04 M	
207623	10/1E/00	212 24	001236	RENATSSANCE ESMERALDA RESORT		23103	10/27-10/29/SLATER	213.34 M	ANUAL
307630	410/15/00	213.34	001200	10/27-10/29/SLATER				1 040 10	
20764	10/24/08	3 572 46	002509	ACCOUNTEMPS		23197	TEMP/OPS W/E 10/3	1,949.10	
30764	10/24/00	5,572.10	001005	10/27-10/29/AVILES RENAISSANCE ESMERALDA RESORT 10/27-10/29/SLATER ACCOUNTEMPS		23224	TEMP/OPS W/E 10/3	1,023,30	
20765	10/24/08	346.16	020	ADT SECURITY SERVICES INC.		23141	NOV ALARMS	04.40	
30,03	10/24/00	010000	•			23145	NOV ALARMS	46 66	
						23146	NOV ALARMS	40.00	
						23147	NOV ALARMS	40.00 61 90	
						23148	NOV ALARMS	42 71	
						23149	NUV ALLARMS	140.77	
30766	10/24/08	183.09	294	ANDY'S AUTO SUPPLY	0	22985	PARTS & SUPPLIES	42.32	
						22986	PARIS & SUFFLIED	396.42	
30767	10/24/08	481.52	001	AT&T		23120	DEDEATER OPS	85.10	
						23170	NEW TANK FILL/GOLF	11,917.84	
30768	10/24/08	15,877.34	664	BAY COUNTIES PITCOCK PETROLE	J141	22122	FUEL & LUBE	3,959.50	
						23125	PHOTO PROCESS/PT	18.48	
30769	10/24/08	31.68	123	BAY PHOTO LAB		23045	PHOTO PROCESS/PT	13.20	
					0	22844	CARPET/RESEARCH PARK	435.00	
30770	10/24/08	435.00	478	BEE CLENE BEE CLENE	7	23196	CALL STOP SURVEY	5,000.00	
30771	10/24/08	5,000.00	001365	BURINICK, ROBERT 5. & ADDOC.	'	23074	REV VEH PARTS	304.12	
30772	10/24/08	304.12	002189	CA DIBLIC EMPLOYEES!		23212	NOV MEDICAL INS	436,286.53	
30773	10/24/08	436,286.53	502	CHANEY CAROLYN & ASSOC IN	Ξ.	22789	OCT LEGISLATIVE SVC	5,000.00	
30774	10/24/08	5,000.00	120	CTTY OF WATSONVILLE UTILITIE	s.	23151	9/1-10/1 RODRIGUEZ	10.63	
30775	10/24/08	10.03	130	CLASSIC GRAPHICS	-	22995	OUT RPR # 9804	4,806.28	
30776	10/24/08	4,806.20	909	COSTCO		22999	PHOTO PROCESS/OPS	3.88	
30777	10/24/08	7.80	002005	605160		23000	PHOTO PROCESS/OPS	2.24	
						23001	PHOTO PROCESS/OPS	1.68	
20770	10/04/09	7 50	418	COUNTY OF SANTA CRUZ		23127	CNG/FLT	7.50	
30778	10/24/08	7.025.23	001316	10/27-10/29/AVILES RENAISSANCE ESMERALDA RESORT 10/27-10/29/SLATER ACCOUNTEMPS ADT SECURITY SERVICES INC. ANDY'S AUTO SUPPLY AT&T BAY COUNTIES PITCOCK PETROLE BAY PHOTO LAB BEE CLENE BORTNICK, ROBERT S. & ASSOC. BUS & EQUIPMENT CA PUBLIC EMPLOYEES' CHANEY, CAROLYN & ASSOC., IN CITY OF WATSONVILLE UTILITIE CLASSIC GRAPHICS COSTCO COUNTY OF SANTA CRUZ DEVCO OIL DIXON & SON TIRE, INC.		23222	9/16-9/30 FUEL/FLT	3,521.24	
30119	10/24/00	.1020.20				23223	9/30-10/15 FUEL/FLT	3,503,99	
30780	10/24/08	4,116,54	085	DIXON & SON TIRE, INC.		22978	TIRES & TUBES	10.00	
50780	10/21/00	1,110.01				22979	TIRES & TUBES	421.71	
						22980	TIRES & TUBES	404.50	
						22981	TIRES & TUBES	413.0/ 0 110 60	
						22982	TIRES & TUBES	2,112.02	

5-1.1

_

PAGE 12

CHECK NUMBER	CHECK DATE	CHECK AMOUNT	VENDOR	VENDOR NAME	VENDOR TYPE	TRANS. NUMBER	TRANSACTION DESCRIPTION	TRANSACTION AMOUNT	COMMEN
				FAMBRINI, ERNESTINE FEDERAL EXPRESS FIRST ALARM GILBERT, MARTIN GLASS DOCTOR HINSHAW, EDWARD & BARBARA HOSE SHOP, THE					
0.0004	10/00/00					23073	TIRES & TUBES	5/3.66	
30781	10/24/08	120.00	T171	FAMBRINI, ERNESTINE		23161	40 UNUSED PT COUPONS	120.00	
30782	10/24/08	89.75	372	FEDERAL EXPRESS		23210	SHIPPING	89.75	
30783	10/24/08	60.00	002295	FIRST ALARM		23213	SEPT SERVICES	60.00	
30784	10/24/08	44.00	E508	GILBERT, MARTIN		23195	DMV FEES	44.00	
30785	10/24/08	78.56	711	GLASS DOCTOR	7	23128	REV VEH PARTS	78.56	
30786	10/24/08	29,000.00	002116	HINSHAW, EDWARD & BARBARA	7	23218	370 ENCINAL RENT	29,000.00	
30787	10/24/08	231.11	166	HOSE SHOP, THE		22964	REPAIRS/MAINTENANCE	140.62	
						22965	REPAIRS/MAINTENANCE	21.24	
						22966	REPAIRS/MAINTENANCE	54.95	
						22967	PARTS & SUPPLIES	14.30	
30788	10/24/08	80.07	001209	IKON FINANCIAL SERVICES		23226	PROPERTY TAX/01/08	80.07	
30789	10/24/08	729.29	215	IKON OFFICE SOLUTIONS		23214	6/26-10/7 MAINT/PT	729.29	
30790	10/24/08	15.308.20	002117	TULIANO	7	23219	111 DUBOIS RENT	12,036,59	
			· · · · · · · · · · · · · · · · · · ·	CONTINO	,	23220	115 DUBOTS RENT	3,271,61	
30791	10/24/08	2 820 54	110	TESTON GROCERV STORE INC		22215	CUSTODIAL SERVICES	2 820 54	
30792	10/24/08	1 558 86	270	VELLY GEDUICES INC.		23213	TEMD/ODS W/E 10/5	768 00	
50122	10/24/00	1,000.00	070	REDHI DERVICED, INC.		23193	PACKGROIND CHECK	22.86	
						43194 00005	ERCERCOUND CHECK	769 00	
20702	10/24/00	E1 40	0.2.6	KELLY MOODE DATHE OO THO		23225	DEDATEC /MATNEENANCE	700.00 51 43	
30793	10/24/08	51.43	036	KELLI-MOURE PAINT CO., INC.		22935	REPAIRS/MAINIENANCE	D1.45	
30794	10/24/08	1,/81.14	039	KINKO'S INC.	_	23155	PRINTING/MTC	1,781.14	
30795	10/24/08	1,407.05	001119	MACERICH PARTNERSHIP LP	7	23217	CAPITOLA MALL RENT	1,407.05	
30796	10/24/08	650.00	764	MERCURY METALS		23047	RAMP REPAIR # 321	650.00	
30797	10/24/08	701.13	001052	MID VALLEY SUPPLY		22890	CLEANING SUPPLIES	405.08	
						22891	CLEANING SUPPLIES	296.05	
30798	10/24/08	521.44	041	MISSION UNIFORM		22806	UNIF/LAUNDRY/FAC	67.89	
						22831	UNIF/LAUNDRY/FLT	45.97	
						22832	UNIF/LAUNDRY/FLT	43.26	
						22833	UNIF/LAUNDRY/FLT	264.87	
						22834	UNIF/LAUNDRY/FLT	99.45	
30799	10/24/08	283.65	001454	MONTEREY BAY OFFICE PRODUCTS		22973	5/15-8/14 MAINT/FLT	159.67	
						22974	8/15-11/14 MAINT/FLT	123.98	
30800	10/24/08	25.00	188	PACIFIC BUS MUSEUM		23227	SUBSCRIPTION	25.00	
30801	10/24/08	1,063.62	009	PACIFIC GAS & ELECTRIC		23179	9/10-10/9 RESEARCH	1,063.62	
30802	10/24/08	450.58	043	PALACE ART & OFFICE SUPPLY		23011	OFFICE SUPPLY/FIN	166.69	
						23107	OFFICE SUPPLY/OPS	40.55	
						23108	OFFICE SUPPLY/OPS	-20.27	
						23109	OFFICE SUPPLY/OPS	-20.80	
						23157	OFFICE SUPPLY/MTC	19.40	
						23180	OFFICE SUPPLIES/FLT	265.01	
30803	10/24/08	107.42	382	PRINT SHOP SANTA CRUZ	7	23111	PRINTING/MTC	107 42	
30804	10/24/08	165 28	1078	PROBULLD	,	22776	PARTS & SUPPLIES	69 74	
	10/21/00	100,20	10,11	TROBUTED		22020	DEDATES (MATNEENANCE	21 55	
						22039	DEDATES / MAINTENANCE	62 79	
						44990	REPAIRS/MAINIENANCE	63.79	
20005	10/04/00	240 00 4	207	DECOGNITION CEDUCCES		42991 22005	REFAIRS/MAINTENANCE	0.40	
30805 .	10/24/08	248.08 (187	RECOGNITION SERVICES	<u> </u>	23087	EMP INCENTIVE	248.08	
30806	10/24/08	26,101.24	100	S.C. FUELS	0	23049	DIESEL/FLT	26,101.24	
30807 1	10/24/08	577.37 (002713	SANTA CRUZ AUTO TECH, INC.		22904	OUT RPR # 109	577.37	
30808 1	10/24/08	189.15 1	L35	GLASS DOCTOR HINSHAW, EDWARD & BARBARA HOSE SHOP, THE IKON FINANCIAL SERVICES IKON OFFICE SOLUTIONS IULIANO JESSICA GROCERY STORE, INC. KELLY SERVICES, INC. KELLY MOORE PAINT CO., INC. KINKO'S INC. MACERICH PARTNERSHIP LP MERCURY METALS MID VALLEY SUPPLY MISSION UNIFORM MONTEREY BAY OFFICE PRODUCTS PACIFIC BUS MUSEUM PACIFIC GAS & ELECTRIC PALACE ART & OFFICE SUPPLY PRINT SHOP SANTA CRUZ PROBUILD RECOGNITION SERVICES S.C. FUELS SANTA CRUZ AUTO TECH, INC. SANTA CRUZ AUTO PARTS, INC.		22838	REV VEH PARTS	162.10	
						23034	REV VEH PARTS	27.05	

DATE: 10/01/08 THRU 10/31/08

							DATE	: 10/01/08 THRU	10/31/08
CHECK NUMBER	CHECK DATE	CHECK AMOUNT	VENDOR	VENDOR NAME SANTA CRUZ COUNTY EAC SETON IDENTIFICATION PRODUCTS SILENT PARTNER SECURITY SYS. SKILLICORN, DALE SOQUEL III ASSOCIATES SPECIALIZED AUTO AND THE MECHANICS DANK THYSSENKRUPP ELEVATOR TIFCO INDUSTRIES TOYOTA OF SANTA CRUZ UNITED PARCEL SERVICE VALLEY FOWER SYSTEMS, INC. VEHICLE MAINTENANCE PROGRAM VERIZON CALIFORNIA WATSONVILLE CADILLAC, BUICK, WEST BAY BUILDERS, INC. WILSON, GEORGE H., INC. A.L. LEASE COMPANY, INC. A.GLASS SHOP ACCOUNTEMPS AIRTEC SERVICE AITKEN, ANGELA ALLIERRA ENVIRONMENTAL INC. BAILEY, NEIL BATTERIES USA, INC. BEAUTZ, JAN BRADFORD, THOMAS BRIDINGER, CHRIS BRIDINGER, CHRIS BRIDINGER, DENISE BROGDON, ROY BUS & EQUIPMENT BUSTICHI, DENE	VENDOR TYPE	TRANS. NUMBER	TRANSACTION DESCRIPTION	TRANSACTION AMOUNT	COMMENT
30809	10/24/08	40.00	960	SANTA CRIIZ COINTY FAC		23160	MEMBERSHIP RENEWAL	40 00	
30810	10/24/08	24 99	002447	SETON IDENTIFICATION DRODUCTS		23086	OFFICE SUPPLY ADM	24 99	
30811	10/24/08	165.00	001121	SILENT PARTNER SECURITY SYS.		22845	10/1 - 12/31 VERNON	165.00	
30812	10/24/08	100.00	B016	SKILLICORN DALE	7	23228	OCT BOARD MTGS	100.00	
30813	10/24/08	12,116,23	001075	SOOUEL TIT ASSOCTATES	7	23216	RESEARCH PARK RENT	12,116,23	
30814	10/24/08	1,233,17	001232	SPECIALIZED AUTO AND	1	22906	OTT PPR # 309	127.17	
00021	20,21,00	-/00012	002202			23040	OUT RPR # 313	280,95	
						23041	OUT RPR # 207	327.87	
						23042	OUT RPR # 321	59.35	
						23043	OUT RPR # 314	437.83	
30815	10/24/08	3,313,15	002207	T.Y. CUSTOM DESIGN	0	23209	EMP INCENTIVE	3,313.15	
30816	10/24/08	135.00	002805	TELEPATH CORPORATION		22940	SVC/ INSTALL AMP	135.00	
30817	10/24/08	90,983.12	970	THE MECHANICS BANK		23230	JULY RETAINAGE/MB	90,983.12	
30818	10/24/08	516.05	083	THYSSENKRUPP ELEVATOR		22892	OCT-DEC MAINTENANCE	516.05	
30819	10/24/08	947.93	002504	TIFCO INDUSTRIES		22984	PARTS & SUPPLIES	24.64	
						23136	PARTS & SUPPLIES	923.29	
30820	10/24/08	248.03	582	TOYOTA OF SANTA CRUZ		23190	OUT RPR # 804	248.03	
30821	10/24/08	139.89	007	UNITED PARCEL SERVICE		23189	FRT OUT/FLT	139.89	
30822	10/24/08	1,029,991.13	002829	VALLEY POWER SYSTEMS, INC.		22814	OUT RPR REV VEH	8,082.09	
						22998	REV VEH PARTS	33.57	
						23162	95% BUS 2238	145,982.21	
						23163	95% BUS 2219	145,982.21	
						23164	95% BUS 2221	145,982.21	
						23165	95% BUS 2224	145,982.21	
						23166	95% BUS 2231	145,982.21	
						23167	95% BUS 2229	145,982.21	
						23168	95% BUS 2309	145,982.21	
30823	10/24/08	333.60	221	VEHICLE MAINTENANCE PROGRAM		23028	REV VEH PARTS	333.60	
30824	10/24/08	100.82	434B	VERIZON CALIFORNIA		23221	2 PC CARDS/ADMIN	100.82	
30825	10/24/08	1,464.75	001223	WATSONVILLE CADILLAC, BUICK,		22899	REV VEH PARTS	1,464.75	
30826	10/24/08	818,848.08	002887	WEST BAY BUILDERS, INC.		23229	CONST SVC MB TO 7/31	818,848.08	
30827	10/24/08	70,29	186	WILSON, GEORGE H., INC.		22840	REPAIRS/MAINTENANCE	70.29	
30828	10/31/08	75.08	932	A.L. LEASE COMPANY, INC.		23404	REPAIRS/MAINTENANCE	76.61	
20000	10/21/00	000.01	001100		-	00000	DISCOUNT TAKEN	-1.53	
30829	10/31/08	239.91	001193	AA GLASS SHOP	1	23331	REPAIR/121/ RIVER	239,91	
30830	10/31/08	2,317.56	002509	ACCOUNTEMPS		23348	TEMP/OPS W/E 10/1/	2,317.50	
30831	10/31/08	2,098.73	382	AIRTEC SERVICE		22963	SEPT MAINT/REPAIRS	2,098.73	
30832	10/31/08	98.63	E437	ALTKEN, ANGELA		23398	UFFICE SUPPLIES/FIN	98.03	
30833	10/31/08	125.00	001062	ALLTERRA ENVIRONMENTAL INC.	0	23150	INSPECTION/GOLF CLB	125.00	
30834	10/31/08	53.29	MU33	BALLEY, NELL DAMEDDING MGA ING	0	23351 22122	MED PIMI SUPP	55,29	
30835	10/31/08	0,014.10	059	BATTERIES USA, INC.	-	23133	REV VEH PARIS	0,014.10	
30836	10/31/08	100.00	BUU3	BEAUTZ, JAN BRADEORD, WUOMAG	0	23420	VCI BUARD MIGS	T00.00	
2083/	TO/21/00	49.88	M072	DRADFURD, INUMAS	0	23352	MED PIMI SUPP	47.08	
30838	10/21/00	19.19	M070	DRIDINGER, CHRIS	0	2338U	MED DYME CUDD	17.17 20 77	
30839	10/31/08	38.37	M070	BRIDINGER, DENISE	U	23333	MED PIMI SUPP	20.3/	
30840	10/31/08	38.37	MU/9	DRUGDUN, KUY		23354	MED FIMI SUPP Dev ven Dadma	30.3/	
3084L	T0/2T/00	189.57	002189	DOD & ROOTAWRWI		23239	REV VER PARTS DEV VEN DADEC	11/ 06	
						43443 . 33330	DEV VED FARIO	106 00	
30842	10/31/08	100 00	B018	BUGTICUT DENE	. 7	22220	OCT BOARD MTCS	100.00	
50042		100.00	0100	DODITORI, DUNG	· ·	2722T	ACT DOWED WIGD	T00.00	

CHECK NUMBER	CHECK DATE	CHECK VENDOR AMOUNT	VENDOR NAME	VENDOR TYPE	TRANS. NUMBER	TRANSACTION DESCRIPTION	TRANSACTION COMMEN AMOUNT
			NAME CAPELLA, KATHLEEN CARR, DALE CENTER, DOUG CERVANTES, GLORIA CITY OF WATSONVILLE CLASSIC GRAPHICS CLEAN ENERGY COMMUNITY TELEVISION OF COSTCO CRAMBLETT, LAWRENCE CRAWFORD, TERRI DAIMLER BUSES N. AMERICA INC. DAMINO JR., ROBERT DAVILA, ANA MARIA DELTA DENTAL PLAN DEPARTMENT OF JUSTICE DIXON & SON TIRE, INC. DOCTORS ON DUTY DOCTORS ON DUTY DRAKE, JUDITH FERGUSON ENTERPRISES INC. FIKE, LOUIS GABRIELE, BERNARD				
30843	10/31/08	53.28 M022	CAPELLA, KATHLEEN	0	23372	MED PYMT SUPP	53.28
30844	10/31/08	19.19 M080	CARR, DALE	0	23355	MED PYMT SUPP	19.19
30845	10/31/08	26.65 M073	CENTER, DOUG	0	23381	MED PYMT SUPP	26,65
30846	10/31/08	26.65 M036	CERVANTES, GLORIA	0	23356	MED PYMT SUPP	26.65
30847	10/31/08	100.00 B014	CITY OF WATSONVILLE		23429	OCT BOARD MTGS	100.00
30848	10/31/08	3,788.44 909	CLASSIC GRAPHICS		22976	OUT RPR # 2232	1,658.88
		·			23129	OUT RPR # 2210	2,129.56
30849	10/31/08	46,702.47 001124	CLEAN ENERGY		23245	10/1-10/10 LNG/FLT	38,534,63
					23250	10/13 LNG/FLT	8,167,84
30850	10/31/08	184.00 367	COMMUNITY TELEVISION OF		23399	TAPING 9/26 BOD MTG	184.00
30851	10/31/08	319.83 002063	COSTCO		23038	OFFICE SUPPLIES	109.99
	. ,				23088	LOCAL MTG EXP	31.42
					23104	PHOTO PROCESS/OPS	6.59
					23105	PHOTO PROCESS/OPS	5.50
					23106	PHOTO PROCESS/OPS	2.24
					23110	OFFICE SUPPLY/OPS	153.99
					23203	PHOTO PROCESS/OPS	2.24
					23204	PHOTO PROCESS/OPS	2.53
					23205	PHOTO PROCESS/OPS	5.33
30852	10/31/08	19.19 MI16	CRAMBLETT. LAWRENCE		23382	MED PYMT SUPP	19.19
30853	10/31/08	26.65 M092	CRAWFORD, TERRI	0	23383	MED PYMT SUPP	26.65
30854	10/31/08	471.19 001000	DATMLER BUSES N AMERICA INC	Ū	23234	REV VEH PARTS	471.19
30855	10/31/08	150.00 R536	DAMINO JR., ROBERT		23301	SETTLEMENT/RISK	150.00
30856	10/31/08	26.65 M039	DAVILA, ANA MARTA	0	23357	MED PYMT SUPP	26.65
30857	10/31/08	41,248.07 800	DELTA DENTAL PLAN	v	23402	NOV DENTAL	41,248.07
30858	10/31/08	32.00 002567	DEPARTMENT OF JUSTICE		23158	SEPT FINGERPRINTS	32.00
30859	10/31/08	5,429.56 085	DIXON & SON TIRE. INC.		23181	TIRES & TUBES	214.27
		-,	······································		23182	TIRES & TUBES	659.02
					23183	TIRES & TUBES	652,57
					23184	TIRES & TUBES	422.89
					23185	TIRES & TUBES	215.10
					23186	TIRES & TUBES	1,161.24
					23187	TIRES & TUBES	839.34
					23188	TIRES & TUBES	1,265,13
30860	10/31/08	450.00 916	DOCTORS ON DUTY		23288	9/16 DRUG TEST	120.00
					23289	9/16 DRUG TEST	120.00
					23290	9/16 DRUG TEST	5.00
					23291	9/18 DRUG TEST	30.00
					23292	9/18 DRUG TEST	35.00
					23293	9/18 DRUG TEST	5.00
					23294	9/20 DRUG TEST	30.00
					23295	9/20 DRUG TEST	5.00
					23296	9/24 DRUG TEST	30.00
					23297	9/24 DRUG TEST	35.00
					23298	9/24 DRUG TEST	5.00
					23299	10/09 DRUG TEST	30.00
30861	10/31/08	26.65 M096	DRAKE, JUDITH	0	23384	MED PYMT SUPP	26.65
30862	10/31/08	130.99 001172	FERGUSON ENTERPRISES INC	0	23135	REPAIRS /MAINTENANCE	130.99
30863	10/31/08	26.65 M099	FIKE, LOUIS	0	23385	MED PYMT SIIPP	26 65
30864	10/31/08	42.68 M074	GABRIELE BERNARD	õ	23386	MED PYMT SHOP	42 68
	,,	12,00 110/1		v	2000	THE COLL	72.00

CHECK NUMBER	** * **	CHECK VENDOR AMOUNT		VENDOR TYPE	TRANS.	TRANSACTION DESCRIPTION	TRANSACTION COMME AMOUNT
30865	10/31/08	26 65 M040	GARBEZ, LINDA GARCIA, SANTIAGO GILLIG LLC GOES, ALAN GOUVEIA, ROBERT GRAINGER HAGEN, DONALD N. HALL, JAMES HARRIS & ASSOCIATES HINKLE, MICHELLE HOLODNICK, JAMES HOSE SHOP, THE HOWARD, CAROL IKON OFFICE SOLUTIONS INNERWORKINGS, INC JACOBS, KENNETH JUSSEL, PETE KAMEDA, TERRY KELLY-MOORE PAINT CO., INC. KENVILLE LOCKSMITHS LEGARD, GEOFFREY MANAGED HEALTH NETWORK MERCURY METALS MID VALLEY SUPPLY MISSION UNIFORM	0	23358	MED DYMT SIIDD	26 65
30866	10/31/08	53,29 M100	GARCIA SANTIAGO	õ	23359	MED PYMT SUPP	53,29
30867	10/21/00	293 52 117	CILLIC LLC	v	23120	DEV VEH DARTS/SUPPLY	293 52
30007	10/31/08	293.52 II/ 26 65 M101	COEG MINN	0	23120	MED DVMT GUDD	255.52
30869	10/31/08	53 29 M041	CONVETA DOBEDT	0	23360	MED PYMT SUPP	53 29
30870	10/31/00	971 04 282	CDAIMGED	0	23300	PED ITHI DOIL PEDATOS (MATNUFFNANCE	871 04
20070	10/21/00	100 00 2021	UNCEN DONNED N	7	232422	OCT BOARD MTGS	100 00
30872	10/31/08	53 29 M021	HAGEN, DONADD N.	0	23361	MED DVMT SUPP	53 29
30873	10/31/08	55 246 76 001035	HADD, CAMES HARPIG & AGGOCTATES	0	23400	PROF SVC THRU 9/30	55 246 76
20873	10/21/08	50,240.70 001035	HARTE MICUELLE	7	23400	OCT BOARD MTGS	50 00
20075	10/31/00	40 00 M042	HINDE, MICHEDDE	6	23423	MED DVMT GUDD	49.88
20075	10/31/00	1 765 65 166	NOLODATCK, CAMES	0	23302	DADTE & CIIDDITTE	484 61
30070	10/31/00	1,705.05 100	HOSE SHOP, THE		23119	DADTE & SUPPLIES	88 36
					22110	DADAG & CUIDDLIEG	1 122 22
					23267	DARTS & SUDDLIES	45 40
					22269	DEN VEN DADTE	25.06
20977	10/21/09	19 19 M075	LOWARD CAPOL	0	23200	MED DVMT SUPP	19 19
20070	10/31/00	100 25 215	TYON OFFICE SOLUTIONS	0	23300	9/19-10/17 MAINT/ADM	199 35
20270	10/31/08	102 20 001162	TNNEDWORKINGS INC		23257	DPINTING/ODS	103 30
30880	10/31/08	26 65 M069	INNERWORKINGS, INC.	0	23237	MED DVMT SUDD	26 65
20880	10/31/00	26.65 M1009	TICCES, REMARIN	0	23389	MED PYMT SUPP	26 65
30883	10/31/08	20,05 MI04	KAMEDA TEDEV	0	23374	MED PYMT SUPP	273 25
30883	10/31/08	242 15 036	KELLY-MOORE PAINT CO INC	0	23015	REPAIRS / MAINTENANCE	156.51
50005	10/01/00	242:15 050	ICEEPI MOORE INTRI CO., INC.		23016	REPAIRS / MAINTENANCE	19.17
					23132	REPAIRS / MAINTENANCE	66.47
30884	10/31/08	45.00 074	KENVILLE LOCKSMITHS	7	23014	REPAIRS/MAINTENANCE	45.00
30885	10/31/08	44.00 E309	LEGARD, GEOFFREY		23300	DMV FEES	44.00
30886	10/31/08	819.00 001145	MANAGED HEALTH NETWORK		23403	NOV EAP PREMIUM	819.00
30887	10/31/08	650.00 764	MERCURY METALS		23068	RAMP RPR # 314	650.00
30888	10/31/08	338.35 001052	MID VALLEY SUPPLY		23022	CLEANING SUPPLIES	338.35
30889	10/31/08	812.96 225	MISSION PRINTERS	7	23156	PRINT BUS PASSES	812.96
30890	10/31/08	618.84 041	MISSION UNIFORM		23019	UNIF/LAUNDRY/FAC	69.60
					23029	UNIF/LAUNDRY/FLT	80.89
					23030	UNIF/LAUNDRY/FLT	127.26
					23031	UNIF/LAUNDRY/FLT	43,26
					23032	UNIF/LAUNDRY/FLT	264.41
					23071	UNIF/LAUNDRY/PT	33.42
30891	10/31/08	300.00 819	MONEY SYSTEMS TECHNOLOGY, INC.	,	23232	COIN COUNTER MAINT	300.00
30892	10/31/08	100.00 B020	NICOL, KIRBY	7	23424	OCT BOARD MTGS	100.00
30893	10/31/08	89.04 004	NORTH BAY FORD LINC-MERCURY		22988	REV VEH PARTS	89.04
30894 3	10/31/08	14,842.00 001176	NORTHSTAR, INC.		23153	SEPT MAINTENANCE	14,842.00
30895	10/31/08	26.65 M050	O'MARA, KATHLEEN	0	23363	MED PYMT SUPP	26.65
30896 :	10/31/08	276.68 043	PALACE ART & OFFICE SUPPLY		23017	OFFICE SUPPLIES/FAC	118.55
					23039	OFFICE SUPPLIES	75.18
					23082	OFFICE SUPPLY/FIN	26.63
					23159	OFFICE SUPPLY/HRD	56.32
30897 3	10/31/08	243.55 M057	PARHAM, WALLACE	0	23375	MED PYMT SUPP	243,55
30898 3	10/31/08	3,111.25 002823	PAT PIRAS CONSULTING	7	23311	SEPT PROF SVCS	3,111.25
30899 3	10/31/08	38.37 M051	KELLY-MOORE PAINT CO., INC. KENVILLE LOCKSMITHS LEGARD, GEOFFREY MANAGED HEALTH NETWORK MERCURY METALS MID VALLEY SUPPLY MISSION PRINTERS MISSION UNIFORM MONEY SYSTEMS TECHNOLOGY, INC. NICOL, KIRBY NORTH BAY FORD LINC-MERCURY NORTHSTAR, INC. O'MARA, KATHLEEN PALACE ART & OFFICE SUPPLY PARHAM, WALLACE PAT PIRAS CONSULTING PENDRAGON, LINDA PEREZ, CHERYL	0	23364	MED PYMT SUPP	38.37
	10/21/00	26 65 M109	PEREZ CHERVI.		22265	MED PYMT SUPP	26 65

5-1.16

SANTA CRUZ METROPOLITAN TRANSIT DISTRICT CHECK JOURNAL DETAIL BY CHECK NUMBER ALL CHECKS FOR ACCOUNTS PAYABLE

NUMBER	CHECK DATE	CHECK VENDOR AMOUNT	VENDOR V NAME	ENDOR TYPE	TRANS. NUMBER	TRANSACTION DESCRIPTION	TRANSACTION AMOUNT	COMMENT
			PETERS, TERRIE PICARELLA, FRANCIS PIED PIPER EXTERMINATORS, INC. POLANCO, ANDRES POTEETE, BEVERLY PREFERED PLUMBING, INC. PROBUILD QUEST SOFTWARE SYSTEMS, INC. RAMIREZ, LUIS REILLY, EMILY RNL DESIGN ROSS, EMERY ROSSI, DENISE ROTKIN, MIKE ROWE, RUBY S.C. FUELS SAFETY-KLEEN SALINAS VALLEY FORD SALES SANTA CRUZ AUTO TECH, INC. SANTA CRUZ AUTO PARTS, INC. SANTA CRUZ AUTO PARTS, INC. SANTA CRUZ TRANSPORTATION, LLC SCOTTS VALLEY SPRINKLER SECURITY SHORING & STEEL PLT SHORT, SLOAN SILVA, EDWARDO SLOAN, FRANCIS SPECIALIZED AUTO AND SPENCE, PAT STATE BOARD OF EQUALIZATION STATE ELECTRIC GENERATOR STONE, MARK THANH N. VU MD					
30901	10/31/08	206.43 M064	PETERS, TERRIE	0	23376	MED PYMT SUPP	206.43	
30902	10/31/08	26.65 M070	PICARELLA, FRANCIS	0	23377	MED PYMT SUPP	26,65	
30903	10/31/08	494.00 481	PIED PIPER EXTERMINATORS, INC.		23051	OCT PEST CONTROL	183.00	
					23052	OCT PEST CONTROL	241.00	
					23053	OCT PEST CONTROL	70.00	
30904	10/31/08	26.65 M117	POLANCO, ANDRES		23390	MED PYMT SUPP	26.65	
30905	10/31/08	243.55 M058	POTEETE, BEVERLY	0	23378	MED PYMT SUPP	243.55	
30906	10/31/08	1,525.00 001149	PREFERRED PLUMBING, INC.		23330	ON SITE SVC/MTC	1,525.00	
30907	10/31/08	57.43 107A	PROBUILD		23020	REPAIRS/MAINTENANCE	3.41	
					23021	REPAIRS/MAINTENANCE	16.60	
					23138	REPAIRS/MAINTENANCE	7.62	
					23139	REPAIRS/MAINTENANCE	29.80	
30908	10/31/08	2,930.00 001071	QQUEST SOFTWARE SYSTEMS, INC.		23315	EXT SVC AGRMT/QQUEST	2,930.00	
30909	10/31/08	40.00 001241	RAMIREZ, LUIS	7	23432	AUD/VIS SVC 8/22 MTG	40.00	
30910	10/31/08	50.00 B011	REILLY, EMILY	7	23425	OCT BOARD MTGS	50.00	
30911	10/31/08	31,932.01 904	RNL DESIGN		23394	SVCS THRU 8/31 MB	22,422.34	
					23395	SVCS THRU 8/31 MB	7,397.50	
					23396	SVCS THRU 8/31 MB	2,112.17	
30912	10/31/08	246.60 M005	ROSS, EMERY	0	23371	MED PYMT SUPP	246.60	
30913	10/31/08	53.29 M085	ROSSI, DENISE	0	23366	MED PYMT SUPP	53.29	
30914	10/31/08	100.00 B015	ROTKIN, MIKE	7	23426	OCT BOARD MTGS	100.00	
30915	10/31/08	26.65 M030	ROWE, RUBY		23367	MED PYMT SUPP	26,65	
30916	10/31/08	21,699.48 966	S.C. FUELS	0	23235	10/13 DIESEL/FLT	21,699.48	
30917	10/31/08	1,120.22 001379	SAFETY-KLEEN		23134	HAZ WASTE DISP	1,120.22	
30918 3	10/31/08	749.13 018	SALINAS VALLEY FORD SALES		23018	REV VEH PARTS	749.13	
30919	10/31/08	2,544.58 002713	SANTA CRUZ AUTO TECH, INC.		23143	OUT RPR # 202	104.50	
					23321	OUT RPR # 206	2,440.08	
30920 3	10/31/08	287.01 135	SANTA CRUZ AUTO PARTS, INC.		22968	PARTS & SUPPLIES	39.10	
					23023	REV VEH PARTS	13,02	
					23024	PARTS & SUPPLIES	38.99	
					23035	REV VEH PARTS	19.81	
			;		23050	SMALL TOOLS	8.95	
					23070	SMALL TOOLS	8,43	
					23131	PARTS & SUPPLIES	158,71	
30921 :	10/31/08	859.81 149	SANTA CRUZ SENTINEL	0	23282	8/1-8/31 CLASS ADV	859.81	
30922 1	10/31/08	12,205.62 977	SANTA CRUZ TRANSPORTATION, LLC	7	23325	SEPT PT SERVICES	12,205.62	
30923 3	10/31/08	73.56 276	SCOTTS VALLEY SPRINKLER		22992	REPAIRS/MAINTENANCE	56.80	
					23137	REPAIRS/MAINTENANCE	16.76	
30924 1	10/31/08	246.00 957	SECURITY SHORING & STEEL PLT		23026	8/28-9/27 RENTAL	246,00	
30925 1	10/31/08	208.68 M010	SHORT, SLOAN	0	23379	MED PYMT SUPP	208,68	
30926 1	10/31/08	26.65 M112	SILVA, EDWARDO	0	23391	MED PYMT SUPP	26,65	
30927 1	10/31/08	53.29 M054	SLOAN, FRANCIS	0	23368	MED PYMT SUPP	53.29	
30928 1	10/31/08	671.41 001232	SPECIALIZED AUTO AND		23075	OUT RPR # 208	318.25	
					23076	OUT RPR # 318	161.08	
					23237	OUT RPR # 306	192.08	
30929 1	L0/31/08	50.00 B012	SPENCE, PAT	7	23427	OCT BOARD MTGS	50.00	
30930 1	L0/31/08	3,467.00 080	STATE BOARD OF EQUALIZATION		23433	JUL-SEP USE TAX	3,467.00	
30931 1	LO/31/08	515.00 002871	STATE ELECTRIC GENERATOR		23248	OCT LOAD TEST	515.00	
30932 1	L0/31/08	100.00 B017	STONE, MARK	7	23428	OCT BOARD MTGS	100.00	

DATE: 10/01/08 THRU 10/31/08

CHECK NUMBER		CHECK VENDOR AMOUNT	VENDOR NAME	VENDOR TYPE	TRANS. NUMBER	TRANSACTION DESCRIPTION	TRANSACTION COMMENT AMOUNT
					23007	MEDICAL EXAM/HR MEDICAL EXAM MEDICAL EXAM MEDICAL EXAM MEDICAL EXAM MEDICAL EXAM MEDICAL EXAM MED PYMT SUPP 11/08-10/09 MAINT	92.16
					23037	MEDICAL EXAM	75.00
					23198	MEDICAL EXAM	75.00
					23199	MEDICAL EXAM	75.00
					23200	MEDICAL EXAM	75.00
					23201	MEDICAL EXAM	75.00
					23202	MEDICAL EXAM	75.00
30934	10/31/08	26.65 M086	TOLINE, DONALD	0	23369	MED PYMT SUPP	26.65
30935	10/31/08	12,792.00 475	TRAPEZE SOFTWARE GROUP, INC.		23316	11/08-10/09 MAINT	12,792.00
30936	10/31/08	26.65 M086 12,792.00 475 45.31 007 10.83 946	TRAPEZE SOFTWARE GROUP, INC. UNITED PARCEL SERVICE UNITED SITE SERVICES VERIZON CALIFORNIA VISION SERVICE PLAN		23274	FRT OUT/FLT FENCE RENT/DUBOIS MT BIEWLASKI NOV VISION INS	45.31
30937	10/31/08	10.83 946	UNITED SITE SERVICES		23349	FENCE RENT/DUBOIS	10.83
30938	10/31/08	53.63 434B	VERIZON CALIFORNIA		23406	MT BIEWLASKI	53.63
30939	10/31/08	11,275.00 001043	VISION SERVICE PLAN		23313	NOV VISION INS	11,275.00
30940	10/31/08	93.72 M076	VONWAL, YVETTE	0	23392	MED PYMT SHPP	43 72
30941	10/31/08	8,788.54 001083	WATSONVILLE TRANSPORTATION, IN	C	23312	SEPT PT SERVICES	8,788.54
30942	10/31/08	8,788.54 001083 740.12 001223	WATSONVILLE TRANSPORTATION, IN WATSONVILLE CADILLAC, BUICK,		23240	OUT RPR # 319	740.12
	10/31/08	2,890.97 001506 2,257.80 001214	WESTERN STATES OIL CO., INC.		23122	SEPT PT SERVICES OUT RPR # 319 FUEL & LUBE ROOF CONSULTING SVCS	2,890.97
30944	10/31/08	2,257.80 001214	WIECKS ASSOCIATES, INC.		23431	ROOF CONSULTING SVCS	2,257.80
30945	10/31/08	19.19 M115 26.65 M088	WILLIAMS, CHRIS	0	23393	MED PYMT SUPP	19.19
30946	10/31/08	26.65 M088	YAGI, RANDY	0	23370	MED PYMT SUPP	26.65
30947	10/31/08	150.11 147	WESTERN STATES OIL CO., INC. WIECKS ASSOCIATES, INC. WILLIAMS, CHRIS YAGI, RANDY ZEE MEDICAL SERVICE CO.		23154	MED PYMT SUPP SAFETY SUPPLIES	150.11
TOTAL		6,740,641.21	ACCOUNTS PAYABLE			TOTAL CHECKS 389	6,740,641.21
		· ·				DISCOUNT	12.01
						A/P TOTAL	6,740,653.22

DATE 11/04/08 07:07

SANTA CRUZ METROPOLITAN TRANSIT DISTRICT

DATE: November 21, 2008

TO: Board of Directors

FROM: Angela Aitken, Finance Manager

SUBJECT: MONTHLY BUDGET STATUS REPORTS FOR SEPTEMBER 2008.

I. RECOMMENDED ACTION

Staff recommends that the Board of Directors accept and file the budget status reports for September 2008.

II. SUMMARY OF ISSUES

- **Operating Revenues** for the month of September 2008 were \$95K or 2 % under the amount of revenue expected for September 2008.
- **Consolidated Operating Expenses** for the month of September 2008 were \$423K or 13 % under budget.
- **Capital Budget** spending year to date through September 2008 was \$5,738K or 17 % of the Capital budget.

III. DISCUSSION

An analysis of the District's budget status is prepared monthly in order to apprise the Board of Directors of the District's actual revenues, expenses and capital in relation to the adopted operating and capital budgets for the fiscal year. The attached monthly revenue, expense and capital reports represent the status of the District's FY09 operating and capital budgets versus actual expenditures for the month.

N

The fiscal year has elapsed **25%**.

Board of Directors Board Meeting of November 21, 2008 Page 2

A. **Operating Revenue**

For the month of September 2008 revenue was \$95K or 2 % under the amount of revenue expected for the month. Revenue variances are explained in the notes at the end of the revenue report.

B. **Operating Expense by Department**

Total Operating Expenses by Department for the month of September 2008 were \$423K or 13 % under budget; 5 % over where we were in FY08. Majority of the variance is due to lower than anticipated Personnel and Prof & Tech Fees overall, Settlement costs in Risk Management, and Fuel & Lube Rev Vehicles expenses in Fleet.

C. Consolidated Operating Expenses

Consolidated Operating Expenses for the month of September 2008 were \$423K or 13 % under budget. Personnel Expenses, Prof & Tech Fees, Fuels & Lube Rev Veh, and Contr/Paratransit all contributed to the variance. Further explanation of these accounts is contained in the notes following the report.

D. <u>Capital Budget</u>

Capital Budget spending year to date through September 2008 was \$5,738K or 17 % of the Capital budget. Of this, \$1,009K or 28 % has been spent of the MetroBase Maintenance Facility line item, \$2,914K or 82 % has been spent on the Local Bus Replacement and \$1,621K or 48 % has been spent on the CNG Bus Conversions. Major Capital purchases have been delayed due to AB3090 funds being postponed to January 2009.

IV. FINANCIAL CONSIDERATIONS

None

IV. ATTACHMENTS

Attachment A:FY08 Operating Revenue for the month ending - 09/30/08FY08 Operating Expenses by Department for the month ending - 09/30/08FY08 Consolidated Operating Expenses for the month ending - 09/30/08FY08 Capital Budget Reports for the month ending - 09/30/08

5-2.a



FY09 Operating Revenue For the month ending - September 30, 2008

Percent of Year Elapsed -	25%						· · · · · · · · · · · · · · · · · · ·						
reform of real Elapsed -	2070	Current Pe	riod				Year to D	ate		YTD Ye Actua		r Comparison	
Revenue Source	Actual	Budget	<u>\$ Var</u>	<u>% Var</u>	Notes	Actual	<u>Budget</u>	<u>\$ Var</u>	<u>% Var</u>	<u>FY09</u>	FY08	<u>\$ Var</u>	<u>% Var</u>
Passenger Fares	\$ 314,62	0 \$ 290,323	\$ 24,297	8%		\$ 934,064	\$ 901,642	\$ 32,422	4%	\$ 934,064 \$	919,150	\$ 14,914	2%
Paratransit Fares	\$ 38,72	9 \$ 17,641	\$ 21,082	120%					34%	\$ 76,672 \$		\$ 22,219	41%
Special Transit Fares	\$ 234,45		\$ 9,233	4%	ę				7%	\$ 405,878 \$		\$ 114,372	39%
Highway 17 Fares	\$ 92,77		\$ 19,722	27%						\$ 257,242 \$	A REPORT OF A REPORT	\$ 70,454	38%
Highway 17 Payments	\$ 32,17		(-)	-21%		\$ 110,225				\$ 110,225 \$		\$ (15,955)	-13%
Subtotal Passenger Revenue	\$ 712,75	4 \$ 646,752	\$ 66,002	10%		\$ 1,784,081	\$ 1,677,764	\$ 106,317	6%	\$ 1,784,081 \$	1,578,077	\$ 206,004	13%
.				0%			• · · · · · · ·		0%	0 4 077 0		0.40	0%
Commissions	\$ 1,63			257%	2	• • • • • •		\$ 306 \$ 18,985	22% 82%	\$ 1,677 \$ \$ 42,085 \$	1,461	\$ 216 \$ (23,084)	15% -35%
Advertising Income Rent Income - SC Pacific Station	\$: 16;23 \$ 7,48			111% 8%	2				8%	\$ 22.350 \$	16,032		39%
Rent Income - Watsonville TC	\$ 2.76			-28%	in addition <mark>.</mark>					\$ 11,095 \$;		\$ (1,314)	-11%
Rent Income - General	\$ 1,81		\$ 1,819	100%	(1996) (1996) (1996) (1996)			\$ 10.274	100%	\$ 10.274 \$	-	\$ 10.274	100%
Interest Income	\$ 45,06			57%	3			\$ 52,258	63%	\$ 135,438 \$	287,137	\$ (151,699)	-53%
Other Non-Transp Revenue			\$ (32,301)	-98%	4 \$	5 1,247	\$ 33,000	\$ (31,753)	-96%	\$ 1,247 \$	50,906	\$ (49,659)	-98%
Sales Tax Revenue	\$ 1,502,10	5 \$ 1,658,511	\$ (156,406)	-9%	5	4;320,505	\$ 4,476,911	\$ (156,406)	-3%	\$ 4;320,505 \$	4,447,440	\$ (126,935)	-3%
Transp Dev Act (TDA) - Op Asst	\$ 1,494,610	5 \$ 1,494,616	\$ -	0%	5	5 1,494,616	\$ 1,494,616	\$ -	0%	\$ 1,494,616 \$	1,590,509	\$ (95,893)	-6%
Subtotal Other Revenue	\$ 3,072,40	9 \$ 3,233,792	\$ (161,383)	-5%	9	6,039,287	\$ 6,144,488	\$ (105,201)	-2%	\$ 6,039,287 \$	6,471,063	\$ (431,776)	-7%
				0%					0%				0%
FTA Sec 5307 - Op Asst	\$	\$	\$ -	0%	3	₿	\$	\$ -	0%	\$		\$	0%
Repay FTA Advance	\$-	\$-	\$-	0%	9		\$ -	\$-	0%	\$-\$	-	\$ -	0%
FTA Sec 5311 - Rural Op Asst	\$ 161,61	5 \$ 161,615								\$ 161,815 \$	•	\$ 161,615	100%
Sec 5303 - AMBAG Funding	\$-	\$-	\$ -	0%	\$		\$ -	\$ -	0%	\$ - \$	- 	\$ -	0%
FTA Sec 5317 - Op Assistance	\$	\$	\$	0%		3 .	;\$:}:::,::::::::::;	\$	0%	\$		\$	0%
Subtotal Grant Revenue	\$ 161,615	5 \$ 161,615	\$ -	0%	\$	161,615	\$ <u>161</u> ,615	\$-	0%	\$ 161,615 \$	•	\$ 161,615	100%
Subtotal Operating Revenue	\$ 3,946,778	3 \$ 4,042,159	\$ (95,381)	-2%	\$	7,984,983	\$ 7,983,867	\$ 1,116	0%	\$ 7,984,983 \$	8,049,140	\$ (64,157)	-1%
Total Operating Expenses	\$ 2,869,150)				8,486,856	-			\$ 8,486,856 \$	8,048,780	-	
Variance	\$ 1,077,628	3				(501,873)	-			\$ (501,873) \$	360		
One-Time Revenue													
Transfer (to)/from Capital Reserves	s -	s -	\$-	0%	\$		s -	\$-	0%	\$-\$	-	s -	0%
	\$	\$	\$		5		\$	\$ -	0%	\$ - \$	-	\$	0%
Transfer (to)/from W/C Reserve	\$ -	\$ -	\$-	0%	\$	-	\$ -	\$-	0%	\$-\$	-	\$-	0%
Transfer (to)/from Liab Ins Res	\$	\$:\$:	0%	\$		\$	\$	0%	\$ - \$		\$	0%
Carryover from Previous Year	\$-	\$-	\$-	0%	\$	-	\$-	\$-	0%	\$-\$	-	\$-	^{0%} Õ
Subtotal One-Time Revenue	\$	\$ -	\$ -	0%	\$	-	\$ -	\$-	0%	\$ - \$		\$	0%
Total Revenue	\$ 3,946,778	\$ 4,042,159	\$ (95,381)	-2%	\$	7,984,983	\$ 7,983,867	\$ 1,116	0%	\$ 7,984,983 \$	8,049,140	\$ (64,157)	-1%
Total Operating Expenses	\$ 2,869,150	-			\$	8,486,856			-	\$ 8,486,856 \$	8,048,780	•	en
Variance	\$ 1,077,628	_			\$	(501,873)			-	\$ (501,873) \$	360		
													A



FY09 Operating Revenue For the month ending - September 30, 2008

Percent of Year Elapsed -	25%			1 01 010		ang copi							
	20,0	Current Per	riod				Year to Da	ate		YTD Act	Year Over Yea	r Comparisor	ı
Revenue Source	<u>Actual</u>	<u>Budget</u>	<u>\$ Var</u>	<u>% Var</u>	<u>Notes</u>	<u>Actual</u>	<u>Budget</u>	<u>\$ Var</u>	<u>% Var</u>	FY09	<u>FY08</u>	<u>\$ Var</u>	<u>% Var</u>

Current Period Notes:

1) Passenger Revenue is over budget due to an increase in ridership.

2) Advertising Income is over budget due to more advertising than expected.

3) Interest income is over budget due to revenue budgeted using County Treasury estimates, while a significantly higher interest was actually paid.

4) Other Non-Transp Revenue is under budget due to UTU Fixed Route Contractual Changes of the PERS reimbursement received from the County Treasury.

5) Sales Tax Revenue is under budget due to less consumer discretionary spending and current economic conditions.

FY09 Operating Expenses by Department For the month ending - September 30, 2008



MET	30	Current Period	1					Year to Date				YTD Act		r Over Year (Comp	parison	
	Actual	Budget	<u>\$ Var</u>	<u>% Var</u>	<u>Notes</u>	Actual		<u>Budget</u>	<u>\$ Var</u>	<u>% Var</u>		<u>FY09</u>		<u>FY08</u>		<u>\$ Var</u>	<u>% Var</u>
<u>Departmental Personnel Expenses</u>																	
700 - SCCIC \$	-	\$-\$		0%	\$	· · · · · ·	\$	- \$	-	0%	\$		\$	-	\$	-	0%
1100 Administration \$	and the second	\$: :90,327 \$		-4%	\$:	260,088		271,672 \$	(11,584)		\$	260,088		216,516	· · ·	43,672	20%
1200 - Finance \$		\$ 46,374 \$	1 I.I. N. C.	-1%	\$	136,596		139,390 \$	(2,794)		\$		\$	131,491		5,105	4%
1300 - Customer Service \$	36,486			-2%	.\$	107,776		111,966 \$	(4,190)		\$	107,776		100,797		6,979	7%
1400 - Human Resources \$		\$ 47,093 \$		-1%	\$	140,567		141,551 \$	(984)	-1%	\$	140,567		115,543		25,024	22%
1500 - Information Technology \$					\$:	121,364		123,944 \$	(2,580)		\$	121,364		119,975		1;389	1%
1700 - District Counsel \$	32,680	\$ 36,242 \$	· · · · · · · · · · · · · · · · · · ·	-10%	\$	101,492		108,949 \$	(7,457)	-7%	\$	101,492			\$	10,313	11%
1800 - Risk Management				0%	\$			- \$		0%	\$		\$		\$	er der ee	0%°
2200 - Facilities Maintenance \$	/ 0/ IVE	\$ 82,027 \$	(2,625)	-3%	\$	225,469	\$	246,054 \$	(20,585)	-8%	\$		\$		\$	17,959	9%
3100 - Paratransit Program \$	231,677	\$: 285,802: \$	(54,125)	-19%	\$:	745,348		:857,502: \$	(112,154)		\$	745,348		648,546		96,802	15%
3200 - Operations \$	157,257	\$ 177,859 \$		-12%	\$	497,011		533,837 \$	(36,826)		\$	497,011	\$		\$	17,043	4%
3300 - Bus Operators. \$	1,084,507		(38,428)	-3%	\$	3,180,514	\$	3,368,463 \$	(187,949)	-6%	\$	3,180,514		2,909,328		271,186	9%
4100 - Fleet Maintenance \$	318,627	\$ 339,801 \$	(21,174)	-6%	\$	941,817		1,019,659 \$	(77,842)	-8%	\$	941,817	\$	929,575	\$	12,242	1%
9001 - Cobra Benefits \$:	151	\$ - \$	151	100%	\$	987	\$	- \$	987	100%	\$.987	\$	3,010	\$	(2;023)	-67%
9005 - Retired Employee Benefits \$	138,864	\$ 143,363 \$	(4,499)	-3%	. \$	348,730	\$	430,089 \$	(81,359)	-19%	\$	348,730	\$	358,093	\$	(9,363)	-3%
9014 - Operating Grants: \$		\$		0%	\$		\$	- \$		D%	\$		\$	(영어 영어 문) 영어	\$	•	0%
110020 - Operating Grants \$	-	\$ - \$	-	0%	\$	-	\$	- \$	-	0%	\$	-	\$	-	\$	-	0%
100 - New Flyer Parts Credit: \$:		\$		0%	\$:		\$	- \$:0%:	\$				\$:0%
Subtotal Personnel Expenses \$	2,299,257	\$ 2,450,363 \$	(151,106)	-6%	\$	6,807,759	\$	7,353,076 \$	(545,317)	-7%	\$	6,807,759	\$	6,311,531	\$	496,228	8%
Departmental Non-Personnel Expens	es																
700 - SCCIC \$		\$ - \$		0%	\$	20	\$	20 \$		0%	\$	20	\$	260	¢	(240)	-92%
1100 - Administration \$:	20.080	· · · · · · · · · · · · · · · · · · ·	(13,401)	-40%	φ (\$	52.472		100.383: \$:	(47,911)		φ \$	52.472	- C - L	164,834		(112;362):	
1200 - Finance \$	シンティシン ピン・シント	\$ 126.000 \$	(1) A. 1996, A. 4, A. 4, A. 499	-21%	ι	215,534	5 P. S. S.	257,008 \$	(41,474)		\$	215,534		176,402		39,132	22%
a contract of the second se	16,069	de la la seconda de la dela del de la del	1. 2. A state of the second se Second second se	-21%	\$	210,004		21,647 \$	3,233	15%	\$	213,334		18,961		5,919	31%
1300 - Customer Service \$	しんかい しんかんかい かんかい			-47%		7,962		21,168 \$	(13,206)	-62%	\$	7,962		10,972		(3,010)	
1400 - Human Resources \$	3,774	*	(3,282)				1.4.4							and a second second			
1500 - Information Technology \$:	9,099	(きょうきょうき) あんさい ようけい	(123)	-1%	\$	26,530		.33,666. \$:	(7,136)		\$	26,530		33,129		(6,599):	
1700 - District Counsel \$		\$ 1,691 \$	(1,234)	-73%	\$	2,355		5,073 \$	(2,718)	-54%	\$		\$	an e e n e fe d'a ser	\$	(4,220)	-64%
1800 - Risk Management. \$.228	パール・チャント きしょうかん かいしょう		-99%:	\$:22;103:		62,499 \$	(40,396)		\$:22,103		11,186		10,917	98%
2200 - Facilities Maintenance \$		\$ 134,812 \$	14,764	11%	\$		\$	406,936 \$	(19,566)	-5%	\$		\$	101,584		285,786	281%
3100 - Paratransit Program: \$:	46,947			-29%	\$	145,414		197,730:\$	(52,316).		\$.	145,414		210,156		(64,742)	-31%
3200 - Operations \$		\$ 48,497 \$		20%	\$		\$	131,991 \$	22,419	17%	\$		\$	122,096		32,314	26%
3300 - Bus Operators	and a second second second second	\$	(334)	-100%	\$	iz e zi e e e e e za	\$	1,002 \$	(1,002)	*****	\$		\$.	1,353		and the second	-100%:
4100 - Fleet Maintenance \$		\$ 383,620 \$	(378,164)	-99%	\$	628,203	\$	1,150,860 \$	(522,657)	-45%	\$		\$		\$	(251,537)	-29%
9001 Cobra Benefits	しきまんごう しんきょうごしきょ	\$. • \$.0%	\$.		\$	- \$	2012년 1 7일	.0%	\$	-	\$		\$.0%
9005 - Retired Employee Benefits \$		\$-\$		0%	\$	• • • • • • • • • • • • • • • • • • • •	\$	- \$		0%	\$	-	\$	-	\$		0%
9014 - Operating Grants	.305	\$		100%	\$	11;848	\$	- \$	11,848	100%	\$	11,848	\$		\$.11;848:	100%
110020 - Operating Grants \$		\$-\$	-	0%	\$	-	\$	- \$	-	0%	\$		\$		\$		0%
100 - New Flyer Parts Credit	160,536	\$: • \$:	160,536	100%.	\$:	:0	\$	- \$:0	100%	\$:	:0	\$		\$	0	100%
Subtotal Non-Personnel Expenses 💲	569,895	\$ 841,235 \$	(271,340)	-32%	\$	1,679,101	\$	2,389,983 \$	(710,882)	-30%	\$	1,679,101	\$	1,737,248	\$	(58,147)	-3%

FY09 Operating Expenses by Department For the month ending - September 30, 2008



\bigcirc	MEIR	0	Current Pe	iod						Year to Dat	e			YTD Y Actu		Over Year	Com	parison	
		<u>Actual</u>	<u>Budget</u>	<u>\$</u>	Var	<u>% Var</u>	<u>Notes</u>	<u>Actual</u>		<u>Budget</u>		<u>\$ Var</u>	<u>% Var</u>	<u>FY09</u>		<u>FY08</u>		<u>\$ Var</u>	<u>% Var</u>
Total Departmental Exp	00000																		
	enses																	(0.1-)	
700 - SCCIC	\$	-	\$ -	\$		0%		\$ 20		20	\$	-	0%	\$ 	\$	260		(240)	
1100 - Administration	\$	106,735				-14%	89 1 0888	\$ 312,560		372,055		(59,495)		\$ 312,560		381,350			
1200 - Finance	\$	145,077			(27,297)	-16%	2	\$ 352,130		396,398		1		\$ 352,130		307,893		44,237	14%
1300 - Customer Service	\$	52,555	\$ 47,125	\$	5,430	12%	3	\$ 132,656	\$	133,613	\$	(957)	-1%	\$ 132,656		119,758		12,898	11%
1400 - Human Resources	s \$	50,301	\$ 54,149	\$	(3,848)	-7%		\$ 148,529	\$	162,719	\$	(14,190)	-9%	\$ 148,529		126,515	\$	22,014	17%
1500 - Information Techn	ology \$	49,597	\$ 50,436	\$	(839)	-2%	4	\$ 147,894	\$	157,610	\$	(9,716)	-6%	\$ 147,894	Ş	153,104	\$	(5,210)	-3%
1700 - District Counsel	\$	33,137	\$ 37,933	\$	(4,796)	-13%		\$ 103,847	\$	114,022	\$	(10,175)	-9%	\$ 103,847	\$	97,754	\$	6,093	6%
1800 - Risk Management	\$	228	\$ 20,833	\$ ((20,605)	-99%		\$ 22,103	\$	62,499	\$	(40,396)	-65%	\$ 22,103	\$	11,186	\$	10,917	98%
2200 - Facilities Maintena	ince \$	228,978	\$ 216,839	\$	12,139	6%	5	\$ 612,839	\$	652,990	\$	(40,151)	-6%	\$ 612,839	\$	309,094	\$	303,745	98%
3100 - Paratransit Progra	m: \$	278.624	\$ 351,712	\$ ((73,088)	-21%	6	\$ 890,762	\$	1,055,232	\$	(164,470)	-16%	\$ 890,762	\$	858,702	\$	32,060	4%
3200 - Operations	\$	215,474	\$ 226,356	\$ ((10,882)	-5%	7	\$ 651,421	\$	665,828	\$	(14,407)	-2%	\$ 651,421	\$	602,064	\$	49,357	8%
3300 - Bus Operators	\$	1.084,507	\$ 1,123,269	\$ ((38,762)	-3%	8	\$ 3,180,514	\$	3,369,465	\$	(188,951)	-6%	\$ 3,180,514	\$	2,910,681	\$	269,833	9%
4100 - Fleet Maintenance	\$	324,083	\$ 723,421		399,338)	-55%	9	\$ 1,570,020	\$	2,170,519	\$	(600,499)	-28%	\$ 1,570,020	\$	1,809,315	\$	(239,295)	-13%
9001 - Cobra Benefits	\$	151	\$	\$	151	100%		\$ 987	S		\$	987	100%	\$ 987	\$	3,010	\$	(2,023)	-67%
9005 - Retired Employee			\$ 143,363	\$	(4,499)	-3%		\$ 348,730		430,089	\$	(81,359)	-19%	\$ 348,730	\$	358,093	\$	(9,363)	-3%
9014 - Operating Grants	\$	305		ંક્રેલ્લ	305	100%		\$ 11,848	\$		\$	11,848	100%	\$ 11,848	\$		\$	11,848	100%
110020 - Operating Gran		-	\$ -	ŝ		0%		\$ -	\$		\$	-	0%	\$ -	\$	-	\$	-	0%
100 - New Flyer Parts Cre		160,536	\$	\$ 1	60,536	100%		\$ 0	\$		\$	0	100%	\$ 0	\$		\$	0	100%
Total Operating	Expenses \$	2,869,152	\$ 3,291,598	\$ (4	22,446)	-13%		\$ 8,486,860	\$	9,743,059	\$	(1,256,199)	-13%	\$ 8,486,860	\$	8,048,779	\$	438,081	5%
		**						**						**		**			

** does not include depreciation

Current Period Notes:

1) Administration is under budget due to less than anticipated Prof & Tech Fees (web site redesign).

2) Finance is under budget due to funds for GASB 43 & 45 Actuarial not spent in September 2008 and less than anticipated insurance - property expenses.

3) Customer service is over budget due to the printing of route stickers in September 2008.

4) Risk Management is under budget due to below budgeted settlement costs paid in September 2008.

5) Facilities Maint is over budget due to higher than anticipated Custodial services, Repair Bldg & Impr, and Repair equipment expenses for the month.

6) Paratransit Program is under budget due to not beng at full complement and less than anticipated purchased transportation expense.

7) Operations is under budget due to not being at full complement.

8) Bus Operators is under budget due to not being at full complement.

9) Fleet is under budget due to less than anticipated fuel costs.



METF	10	Current Period				Year to Date			YTD Year Actual	r Over Year Cor	mparison	
	Actual	Budget	<u>\$ Var</u>	<u>% Var Notes</u>	<u>Actual</u>	<u>Budget</u>	<u>\$_Var</u>	<u>% Var</u>	FY09	FY08	<u> \$ Var</u>	<u>% Var</u>
LABOR												
501011 Bus Operator Pay	\$ 672,625		5 NY7 2 . 5		1,936,047 \$	2,032,698 \$		-5% \$	1,936,047 \$	1,748,864 \$	187,183	11%
501013 Bus Operator Overtime		[7] S. L. S. S. S. K. M. S. Z. K. S.	6 (34,189)		a service description of the service	343,377 \$				247,718 \$		
	\$ 521,642			2% \$	1,514,568 \$	1,533,591 \$		-1% \$	1,514,568 \$	1.449,916 \$	- 1	4%
501023 Other Overtime	\$ 19,194	\$ 24,661	\$ (5,467)	-22%	65,164 \$	/3,983 \$	(8,819)	-12% \$	65,164 \$	7.187.5	(6,023)	-8%
Total Labor -	\$ 1,293,731	\$ 1,327,883 \$	6 (34,152)	-3% \$	3,704,664 \$	3,983,649 \$	(278,985)	-7% \$	3,704,664 \$	3,517,685 \$	186,979	5%

FRINGE BENEFITS

502011 Medicare/Soc. Sec. \$	17,80	0\$	17,160	\$	640	4%		\$	52,655	\$	51,480	\$	1,175	2%	\$	52,655	\$	48,587	\$	4,068	8%
:502021 Retirement: \$	187,78	6:\$	189,461	:\$	(1,675)	-1%		\$	558,192	::\$:	568,383	\$	(10,191)	-2%	\$	558,192	\$	489,912	\$	68,280	14%
502031 Medical Insurance \$	419,6	8 \$	461,116	\$	(41,458)	-9%		\$	1,202,625	\$	1,383,348	\$	(180,723)	-13%	\$	1,202,625	\$	1,123,893	\$	78,732	7%
502041 Dental Insurance \$	39:03	7 \$	41,270	\$	(2,233)	-5%		\$	118,703	\$	123,810	\$	(5,107)	-4%	\$	118,703	\$	112.604	\$	6,099	5%
502045 Vision Insurance \$	11,12	8 \$	11,591	\$	(463)	-4%		\$	33,320	\$	34,773	\$	(1,453)	-4%	\$	33,320	\$		\$	1,017	3%
502051 Life Insurance:	: 3,23	2 \$	4,163:	\$	(931)	-22%		\$	14,354	\$.12,491	\$.	1,863	15%.	\$	14,354	:\$	7,817	\$	6,537	.84%
502060 State Disability \$	11,26	7 \$	14,921	\$	(3,654)	-24%		\$	33,668		44,763		(11,095)	-25%	\$	33,668		25,835		7,833	30%
502061 Disability Insurance \$	16,72	2 \$	17,183	5	(461)			\$	52,258	\$					\$	52,258		50,548	\$	1,710	3%
502071 State Unemp. Ins \$	12	7\$	689	\$	(562)	-82%		\$	458	\$	1,363		(905)	-66%	\$	458		.,	\$	(1,025)	-69%
:502081 Worker's Comp Ins: \$	92,69	5.\$	91,592	\$	1,103	1%.		\$	256,175	\$	274,776	:\$	(18,601):	A CONTRACTOR OF A CONTRACTOR OF A CONTRACTOR AND A CONTRACT	\$	256,175.	\$	197,550	1.1	58,625	30%
502083 Worker's Comp IBNR \$	-	\$	-	\$	-	0%	و و ورو المرور	\$		\$		\$		0%	\$	-	\$	-	\$	-	0%
502101 Holiday Pay \$			32,290			-65%		\$	58,608		96,872		Contraction of the second s		\$	58,608		52,181		6,427	12%
502103 Floating Holiday \$	79	·	1,853		(1,061)	-57%		\$	2,845	,	8,250			-66%	\$	2,845		- 1 - 1	\$	(6,132)	-68%
502109 Sick Leave	11.11.11.11.11.11.11.11.11.11.11.11.11.		72,390	2 -	- 1 1 1 1 1 1 1 1 1 1			\$	148,773			\$	1 I V II I V V	(4) A. (2) A. (2)	5	148,773	2010 A.	:149,611	- C. A. A.	(838)	-1%
502111 Annual Leave \$	131,37		142,987	\$	(11,612)	-8%		\$	520,739		428,961	\$	91,778	21%	\$	520,739	1.1.1.1	439,942		80,797	18%
502121 Other Paid Absence \$	and the second second	7 \$	11,824	1.12	573	5%		\$	29,463		35,472		Act	-17%	5		\$	23,245	1.11	6,218	27%
502251 Physical Exams \$	37		1,107	\$	(732)	-66%		5	1,145	\$	3,320		(2,175)	-66%	\$	1,145	\$		\$	155	16%
502253 Driver Lic Renewal \$		2 \$	363		とう かんね ふう ぷみ	-50%.		\$.∵	310		1,089	\$				310:		356	12.11	(46)	-13%
502999 Other Fringe Benefits \$	5,32	6\$	10,519	\$	(5,193)	-49%		\$	18,803	\$	31,557	\$	(12,754)	-40%	\$	18,803	\$	28,015	\$	(9,212)	-33%
Total Fringe Benefits - 💲	1,005,52	5\$	1,122,479	\$	(116,954)	-10%		\$	3,103,094	\$	3,369,426	\$	(266,332)	-8%	\$	3,103,094	\$	2,793,849	\$	309,245	11%
				-																	

1

\$ 6,807,758 \$ 7,353,075 \$ (545,317) -7%

8%

6,807,758 \$ 6,311,534 \$ 496,224

\$



METR	ō	Current Period				Year to Date			YTD Year Over Year Comparison Actual					
	Actual	Budget	<u>\$ Var %</u>	<u>% Var</u> <u>Notes</u>	<u>Actual</u>	<u>Budget</u>	<u>\$ Var % \</u>	ar <u>FY09</u>	<u>FY08</u>	<u>\$ Var %</u>	Var			
SERVICES							н							
			(1 - 0 - 0)				(1.000)							
503011 Acctg & Audit Fees \$		ala a a a a a dia a cara di		35%	\$ 25,600 \$		(1,900) -7		a sha ca ca sa saƙa ca sa sa	and the second	9%			
503012 Admin & Bank Fees		and a second second second second	· • · · · · · · · · · · · · · · · · · ·	- 5 6 5 a a ser a ser a ser a	\$ 48,996 \$	しょうりょう かんしょう かいしょう かんしょう	(3,074) -6'	이 나는 것 같은 바람이 있는 것 같아요. 나는 바람이 있는 것	a construction of the state of	ふんかい ためたかい したたかが	4%			
503031 Prof & Tech Fees \$		\$ 42,711 \$	V 1 1 1 1 1 1 1	76% 2	\$ 33,297 \$		(45,344) -58				1%			
503032 Legislative Services	7,500		· · · · ·		\$ 22,500 \$		(2,601) -10			• • • • • • •	2%			
503033 Legal Services \$	-	\$ 4,583 \$		100%	\$ - \$		(13,749) -100	di anti ancer ancara	\$ 74 \$		00%			
503034 Pre-Employ Exams \$				ふうどうえんりょう もんたち	\$.1,848 \$		e e l'experie d'avec la second	% \$ 1,848			0%			
503041 Temp Help \$		s - s		00% 3	\$ 39,787 \$		39,787 100		\$ 37,012 \$		7%			
503161 Custodial Services	· · · · · · · · · · · · · · · · · · ·	\$ 5,642 \$			\$ 17,677 \$		751 4%	• • • • • • • • • • • • • • • • • • • •			1%			
503162 Uniform & Laundry \$	-,	\$ 3,629 \$		7%	\$ 9,680 \$		(1,207) -11				9%			
503171 Security Services \$	28,948		(1) (1) (4) (4) (4) (4) (4) (4) (4) (4) (4) (4	15%	\$ 87,812 \$		1.2 Million (1.2 Million) (1.2 Million)	% \$ 87,812	A second s		3%			
503221 Classified/Legal Ads \$	921	\$ 2,475 \$			\$ 4,565 \$		(2,860) -39		\$ 3,680 \$		4%			
503222 Legal Advertising	en part zeler	\$ \$			\$		- 0%		\$ - \$)%			
503225 Graphic Services \$	-	\$ 417 \$		100%	\$ - \$	• • • • • •	(1.251) -100	for a set of the set o	\$ - \$)%			
503351 Repair - Bldg & Impr \$	しんしょうしん しんちょう かんし	(a) A A A A A A A A A A A A A A A A A A A	(1) (1) (2) (2) (2) (2) (2) (2) (2) (2) (2) (2		\$ 20,750 \$		(1,750) -89	しょうかんち かんしょう かんしょう オート	- 1997 - 1977 - 1978 - 1977 - 1977 - 1977		0%			
503352 Repair - Equipment \$		\$ 39,037 \$		4%	\$ 74,571 \$		(42,540) -36		\$ 33,909 \$		20%			
503353 Repair - Rev Vehicle \$	34,250	\$ 30,000 \$	4,250 1	4%	\$ 137,111 \$						8%			
503354 Repair - Non Rev Vehicle \$	1,446	\$ 2,500 \$	(1,054) -4	42%	\$ 9,367 \$	7,500 \$	1,867 25	6 \$ 9,367	\$ 4,133 \$	5,234 12	27%			
503363 Haz Mat Disposal \$	3,021	\$ 2,516 \$:505:2	20%	\$ 8,952 \$	7,549 \$	1,403 19	6 \$ 8,952	\$ 9,090 \$	(138) -2	2%			
Total Services - 💲	215,694	\$ 239,490 \$	(23,796) -1	10%	\$ 542,513 \$	583,999 \$	(41,486) -79	6 \$	\$ 408,325 \$	134,188 33	3%			
									-					
MOBILE MATERIALS AND SUPPLIES														
504011 Fuels & Lube Non Rev Veh \$	19.485	\$	3.068 1	19%	\$ 43,726 \$	49,251 \$	(5,525) -11	% \$ 43,726	\$ 38,194 \$	5,532 14	4%			
504011 Fuels & Lube Noir Rev Ven 3					9 40,720 U				3 30,194 9		+/0 70/			

504011 Fuels & Lube Non Rev Veh	\$ 19,485	\$ 16,417	\$ 3,068	19%		\$ 43,726	\$ 49,251	\$ (5,525)	-11%	\$ 43,72	6 \$	38,194	\$	5,532	14%	
504012 Fuels & Lube Rev Veh	\$ 61,022	\$ 262,500	\$ (201,478)	-77%	4	\$ 450,956	\$ 787,500	\$ (336;544)	-43%	\$ 450,95	6 \$	485,973	S	(35,017)	-7%	
504021 Tires & Tubes	\$ 15,091	\$ 17,083	\$ (1,992)	-12%		\$ 55,028	\$ 51,249	\$ 3,779	7%	\$ 55,02	8 \$	51,864	\$	3,164	6%	
504161 Other Mobile Supplies	\$ 813	\$ 833	\$ (20)	-2%		\$ 2,487	\$ 2,499	\$ (12)	0%	\$ 2,48	7: \$	1,339	\$	1,148	86%	
504191 Rev Vehicle Parts	\$ 57,330	\$ 64,750	\$ (7,420)	-11%		\$ (17,853)	\$ 194,250	\$ (212,103)	-109%	\$ (17,85	3) \$	191,214	\$	(209,067)	-109%	
Total Mobile Materials & Supplies -	\$ 153,741	\$ 361,583	\$ (207,842)	-57%		\$ 534,344	\$ 1,084,749	\$ (550,405)	-51%	\$ 534,34	4 \$	768,584	\$	(234,240)	-30%	



METRO	5	Current Period					Year to Date			YTD Yea Actual	r Over Year Co	omparison	
	<u>Actual</u>	Budget	<u>\$_Var</u>	<u>% Var</u>	lotes	<u>Actual</u>	<u>Budget</u>	<u>\$ Var</u>	<u>% Var</u>	FY09	<u>FY08</u>	<u>\$ Var</u>	<u>% Var</u>
OTHER MATERIALS & SUPPLIES													
504205 Freight Out \$		\$ 292 \$	(98)		\$		\$ 876			\$ 729 \$	645		13%
504211 Postage & Mailing \$	3,615		1,895		5	3,931				\$	4,509		-13%
504214 Promotional Items \$		\$ - \$	-	0%	5	-	+	\$ -		\$-\$		5 -	0%
504215 Printing \$	14,049			49%	5 \$	24,259		\$ 3,059		\$ 24,259 \$	16,455		47%
504217 Photo Supply/Processing \$		\$ 808 \$			\$			\$ (1.518)		\$	191 \$	· · · · · · · · · · · · · · · · · · ·	374%
504311 Office Supplies	8,601			15%	\$	22,488	しゃかい ひょう かんかい いんせい かいしょう			\$ 22,488 \$	30,356		-26%
504315 Safety Supplies \$	1,446		(1,246)		\$	5,987				\$	7,955		-25%
504317 Cteaning Supplies	2,149				\$	10,397				\$	11,209 \$	a de la companya de l	-7% 61%
504409 Repair/Maint Supplies \$	2,895				\$			\$ 3,559			9,368 \$	1	
504421 Non-Inventory Parts \$	3,580			2%	\$	11,704				\$. 11,704 \$	10,751 \$		9%
504511 Small Tools \$	217		• • •	-74%	\$		\$ 2,499			\$	980 \$		92%
504515 Employee Tool Rplcmt \$	108	\$ 217 \$	(109)	-50%	\$	505	\$ 651	\$ (146)	-22%	\$	108 \$	397	368%
Total Other Materials & Supplies - 💲	37,491	\$ 35,250 \$	2,241	6%	\$	97,842	\$ 101,250	\$ (3,408)	-3%	\$ 97,842 \$	92,527 \$	5,315	6%
UTILITIES													
505011 Gas & Electric \$	15,309	5 18,417 \$	(3,108)	-17%	S	41,443	\$ 55,253	\$ (13,810)	-25%	\$ 41,443 \$	39,998 \$	5 1.445	4%
505021 Water & Garbage:	13,807			34%	\$	34,144			10%	5 34,144 \$	32.963 \$	1,181	4%
505031 Telecommunications \$	9,564			-5%	\$	24,181	\$ 30,076	\$ (5,895)	-20%	\$ 24,181 \$	21,225 \$	2,956	14%
Total Utilities - \$	38,680	38,756 \$	(76)	0%	\$	99,768	\$ 116,268	\$ (16,500)	-14%	\$ 99,768 \$	94,186 \$	5,582	6%
CASUALTY & LIABILITY													
506011 Insurance - Property \$	5,912	s 9.862 \$	(3,950)	-40%	\$	17,736	\$ 29,586	\$ (11.850)	-40%	5 17.736 \$	4,536 \$	3 13,200	291%
506015 Insurance - PL & PD \$	40,526				Š.	121,578					68,724 \$		77%
506021 Insurance - Other \$	- 9			-100%	\$				-100% 5	the standard stands	829 \$		-100%
506123 Settlement Costs \$	43	12,500: \$	· · ·		6 \$	21,748					10,997 \$.98%
506127 Repairs - Dist Prop \$	(3,620)	しんとう かいかい うな かんてかから	(3,620)		S	(3,087)	ともうし とうきょう とうひょうし うう	\$ (3,087)		シー・シート しんかん かんかん かんがんかい	(3,466) \$	しょう かんかん ひたい しょう	-11%
Total Casualty & Liability - \$	42,861 \$			-34%	\$	157,975		\$ (36,812)			81,620 \$		94%
TAXES													
	223 \$	917 \$	(694)	-76%	s	10.065	\$ 2.750	¢ 7315	266% 3	6 10.065 \$	1.671 \$	8.394	502%
			v · · · <i>v</i>		÷	279	•	+ · · · +	-92%				
507201 Licenses & permits 507999 Other Taxes \$	279 \$			-75%	\$	2,485					1,279 \$		-78%
			·	-100%	\$						1,211 \$		105%
Total Utilities - 💲	502 \$	2,530 \$	(2,028)	-80%	\$	12,829	\$ 7,589	\$ 5,240	69% \$	12,829 \$	4,161 \$	8,668	208%



MET	RC	5	Current Period						Year to Dat	e					Yea	r Over Year	Cor	nparison				
		Actual		<u>Budget</u>		<u>\$ Var</u>	<u>% Var</u>	<u>Notes</u>		Actual		<u>Budget</u>		<u>\$ Var</u>	<u>% Var</u>		FY09		<u>FY08</u>		<u>\$ Var</u>	<u>% Var</u>
PURCHASED TRANSPORTATION																						
503406 Contr/Paratrans	\$	7,367	\$	20,833	\$	(13,466)	-65%	7	\$	16,439	\$	62,499	\$	(46,060)	-74%	\$	16,439	\$	87,810	\$	(71,371)	-81%
Total Purchased Transportation -	\$	7,367	\$	20,833	\$	(13,466)	-65%		\$	16,439	\$	62,499	\$	(46,060)	-74%	\$	16,439	\$	87,810	\$	(71,371)	-81%
MISC																						
509011 Dues & Subscriptions 509085 Advertising - Rev Product	\$ \$	4,400	\$ \$	5,355	\$: \$	(955)	-18% 0%		\$ \$	15,985 -	\$	16,065	\$ \$	(80)	0% 0%	\$ \$	15,985	\$ \$	5,762 _	S S	10,223	177% 0%
509101 Emp Incentive Prog	\$	n dia sina dia dia dia dia dia dia dia dia dia di	\$	1,109	\$	(1,109)			\$	106	\$	3,327	\$	(3,221)	1.1111.111		106	\$	213		(107)	-50%
509121 Employee Training	\$	2,432	\$	2,492		(60)	-2%		\$	8,787	\$	13,476		(4,689)			8,787		4,974		3,813	77%
509123 Travel	\$	4,347	\$	6,002		(1,655)	-28%		\$	8,553	\$	18,007	\$	(9,454)			8,553	\$	9,040		(487)	-5%
509125 Local Meeting Exp	\$		\$	390		(258)	-66%		\$	554	1.121.1	1,170			-53%		554		.931		(377)	-40%
509127 Board Director Fees	\$	900	\$	1,100		(200)	-18%		\$	2,600	\$	3,300			-21%		2,600	\$	3,800		(1,200)	-32%
509150 Contributions	\$		\$	54		(54)	-100%		\$	en debere e tek	\$	162		(162)	-100%		er open seren	\$:98		(98):	-100%
509197 Sales Tax Expense	\$		\$	• • • • • • • • • • • •	\$	- 	0%		\$	- 	\$	•	\$		0%	\$	-	\$		\$	- 	0%
509198 Cash Over/Short	\$	31	\$	42	\$	(11):	-26%		\$	(227)	\$	126.	\$	(353)	-280%	. \$	(227)	\$	52	\$	(279)	-537%
Total Misc -	\$	12,242	\$	16,544	\$	(4,302)	-26%		\$	36,358	\$	55,633	\$	(19,275)	-35%	\$	36,358	\$	24,870	\$	11,488	46%
LEASES & RENTALS																						
512011 Facility Rentals	\$	59.306	\$	58,721	\$	585	1%		\$	175,598	\$	176,163	\$	(565)	0%	\$	175,598	\$	167,565	\$	8,033	5%
512061 Equipment Rentals	\$	2,010	\$	2,600	\$	(590)	-23%		\$	5,432	\$	7,050	\$	(1,618)	-23%	\$	5,432	\$	7,598	\$	(2,166)	-29%
Total Leases & Rentals -	\$	61,316	\$	61,321	\$	(5)	0%		\$	181,030	\$	183,213	\$	(2,183)	-1%	\$	181,030	\$	175,163	\$	5,867	3%
Total Non-Personnel Expenses -	<u> </u>	569,894		841,236	¢	(271,342)	-32%		<u>s</u>	1,679,098	\$	2,389,987	\$	(710,889)	-30%	\$	1,679,098	s	1,737,246	\$	(58,148)	-3%
i otai Non-Personnei Expenses -		505,054	ې	041,230	Ĵ.	(211,342)	-3270		Ŷ	1,0/ 3,030	Ψ	2,303,307	φ	(110,009)	-30 /0		1,013,030	<u> </u>	1,1 31,240	\$	(00,140)	~3 /0
TOTAL OPERATING EXPENSE -	\$	2,869,150	\$	3,291,598	\$	(422,448)	-13%		\$	8,486,856	\$	9,743,062	\$(1,256,206)	-13%	\$	8,486,856	\$	8,048,780	\$	438,076	5%
** does not include depreciation										<u> </u>												

Current Period Notes:

1) Total Personnel Expenses are below budget due to not being at full complement.

2) Prof & Tech Fees are below budget due to website redesign straight-lined and GASB 43&45 Actuarial funds not spent in September FY09.

3) Temp Help is over budget due to vacancies and work loads. (Expense is offset by savings in personnel expense.)

FY09 Consolidated Operating Expenses For the month ending - September 30, 2008														
	METRO	Current Period	ł		Year to Date	1			YTD Year Over Year Comparison Actual					
	<u>Actual</u>	Budget	<u>\$ Var</u>	<u>% Var</u> Notes	Actual	<u>Budget</u>	<u>\$ Var</u>	<u>% Var</u>	<u>FY09</u>	<u>FY08</u>	<u>\$ Var</u>	<u>% Var</u>		

4) Fuels & Lube Rev Veh is under budget due to the CNG conversion and the resulting economies in fuel consumption.

5) Printing is over budget due to the printing of route stickers in Customer Service.

6) Settlement costs are under budget due to less than anticipated settlement costs for the month.

7) Contr/Paratrans is under budget. Less than budgeted rides were needed for the month.

111
METRO

FY2009 CAPITAL BUDGET

For the month ending - September 30, 2008

—	YTD Actual	FY09 Budget	Re	emaining Budget	<u>% Spent YTD</u>		
Grant-Funded Projects							
MetroBase Maintenance Facility	\$ 1,009,300	\$ 3,605,404	\$	2,596,104	28%		
MetroBase Operations Facility	\$ -	\$ 9,404,019	\$	9,404,019	0%		
Local Bus Replacement	\$ 2,914,330	\$ 3,572,932	\$	658,601	82%		
CNG Bus Conversions	\$ 1,621,171	\$ 3,410,000	\$	1,788,829	48%		
Pacific Station Project	\$ 1,061	\$ 3,190,300	\$	3,189,239	0%		
H17 Bus Replacement	\$ -	\$ 2,359,050	\$	2,359,050	0%		
Advanced Traveller Information System	\$ -	\$ 500,000	\$	500,000	0%		
Facility Camera Security System	\$ -	\$ 220,000	\$	220,000	0%		
Bus Camera Project	\$ -	\$ 205,000	\$	205,000	0%		
Trapeze Pass Interactive Voice Response System	\$ -	\$ 91,141	\$	91,141	0%		
Replace Dispatch Console	\$ 18,048	\$ 25,000	\$	6,952	72%		
Subtotal Grant Funded Projects	\$ 5,563,911	\$ 26,582,846	\$	21,018,935	21%		
District Funded Projects							
IT Projects							
Replace Fleet & Facilities Maintenance Software	\$ -	\$ 470,000	\$	470,000	0%		
Upgrade District Phone System	\$ -	\$ 100,000	\$	100,000	0%		
GFI Data Warehouse Project: Phase I	\$ -	\$ 65,000	\$	65,000	0%		
Replace 4 Windows and 1 Sun Server	\$ 49,496	\$ 50,000	\$	504	99%		
Trapeze Pass Customer Certification Software	\$ -	\$ 46,000	\$	46,000	0%		
ATP - Hastus Run Time Analysis Program - IT/OPS	\$ 18,695	\$ 19,264	\$	569	97%		
Upgrade GFI software to System 7 Version 2	\$ 	\$ 17,000	\$	17,000	0%		
(2) Laptops (1) IT (1) Financial Analyst	\$ -	\$ 4,500	\$	4,500	0%		
FMLA Tracking Software	\$ -	\$ 4,000	\$	4,000	0%		
Portable Projector w/case	\$ -	\$ 2,000	\$	2,000	0%		
F1 Paracruz	\$ 410	\$ -	\$	(410)	100%		
Facilities Repair & Improvements							
Bus Stop Improvements	\$ <u>-</u>	\$ 179,900	\$	179,900	0%		
Passenger Waiting Shelters - LNI (10)	\$ -	\$ 70,000	\$	70,000	0%		
Replace Roof - Watsonville Transit Center Main Building	\$ -	\$ 50,000	\$	50,000	0%		
Patch, Reseal, and Restripe - Greyhound Lot	\$ -	\$ 21,390	\$	21,390	0%		
Digital ID Card Processing Equipment	\$ -	\$ 17,000	\$	17,000	0%		
Fencing - Service Bldg. 1200B River St.	\$ -	\$ 16,000	\$	16,000	0%		
Patch, Reseal, Restripe - Cavallaro Transit Center (SVT)	\$ -	\$	\$	7,550	0%		
Patch, Reseal, Restripe - Soquel Park & Ride Lot	\$ -	\$ 5,650	\$	5,650	0%		
Reseal Operations Facility Roof-FY08 - Retention Invoice	\$ 2,663	\$ -	\$	(2,663)	100%		
Add Alarm Audio/Visual - OPS Bldg	\$ 1,744	\$ -	\$	(1,744)	100%		



FY2009 CAPITAL BUDGET

For the month ending - September 30, 2008

-	YTD Actual		FY09 Budget	Re	emaining Budget	<u>% Spent YTD</u>
Revenue Vehicle Replacement						
ParaCruz Van - Replacements (27)	ş -	\$	2,840,804	\$	2,840,804	0%
ParaCruz Van - Expansion (3)	\$-	\$	300,000	\$	300,000	0%
Rebuild Bus Engines - 1998 Fleet	\$ 100,347	\$	106,302	\$	5,955	94%
Non-Revenue Vehicle Replacement						
Supervisor Vehicle - Hybrid	\$	\$	29,500	\$	29,500	0%
Maint Equipment						
Replace Repeater for Davenport	ş -	\$	15,000	\$	15,000	0%
Portable Steam Cleaner - Transit Center cleaning	β -	\$	11,207	\$	11,207	0%
Battery Powered Walk Behind Sweeper - Pacific Station	β -	\$	5,500	\$	5,500	0%
Wet/Dry Vac - Pacific Station, & other Metro facilities	6 -	\$	1,400	\$	1,400	0%
Decelerometer w/Printer	6 -	\$	1,323	\$	1,323	0%
2000 Watt Generator	5 -	\$	1,200	\$	1,200	0%
Office Equipment						
Digital Cameras - Supervisors (12)	β -	\$	3,500	\$	3,500	100%
Admin						
Purchase & Renovation of Vernon Bldg	5 786	\$	2,962,139	\$	2,961,353	0%
Subtotal District Funded Projects	5 174,141	_\$	7,424,337	\$	7,250,196	2%
TOTAL CAPITAL PROJECTS	5,738,051	\$	34,007,183	\$	28,269,131	17%



FY2009 CAPITAL BUDGET For the month ending - September 30, 2008

	YTD Actual	FY09 Budget		Re	maining Budget	% Spent YTD
CAPITAL FUNDING						
Federal Capital Grants	\$ 752,084	\$	2,668,343	\$	1,916,258	28%
State/Other Capital Grants (STIP)	\$ 4,535,501	\$	8,610,000	\$	4,074,499	53%
State/Other Capital Grants (1B PTMISEA)	\$ -	\$	4,404,019	\$	4,404,019	0%
State/Other Capital Grants (TCRP)	\$ 1,061	\$	873,216	\$	872,155	0%
State/Other Capital Grants	\$ -	\$	500,000	\$	500,000	0%
State Security Bond Funds (1B)	\$ 18,048	\$	440,505	\$	422,457	4%
STA Funding (Current Year) *	\$ -	\$	4,918,675	\$	4,918,675	0%
STA Funding (Prior Year)	\$ 174,141	\$	574,325	\$	400,184	30%
Alternative Fuel Conversion Fund	\$ -	\$	462,000	\$	462,000	0%
District Reserves (Lawsuit & Sakata Proceeds)	\$ 257,216	\$	6,440,577	\$	6,183,361	4%
Capital Reserves	\$ -	\$	4,115,523	\$	4,115,523	0%
TOTAL CAPITAL FUNDING	\$ 5,738,051	\$	34,007,183	\$	28,269,131	17%

* Based on FY09 STA Claim of \$5,340,804

GOVERNMENT TORT CLAIM

RECOMMENDED ACTION

TO: Board of Directors

FROM: District Counsel

RE: Claim of: <u>Graves, Marilyn M.</u> Date of Incident: 09/02/08 Received: <u>10/16/08</u> Claim #: <u>08-0028</u> Occurrence Report No.: <u>PC 09-08-01</u>

In regard to the above-referenced Claim, this is to recommend that the Board of Directors take the following action:

- **1**. Reject the claim entirely.
- 2. Deny the application to file a late claim.
- **3**. Grant the application to file a late claim.
- 4. Reject the claim as untimely filed.
- **5**. Reject the claim as insufficient.
- $\Box \qquad 6. \quad \text{Allow the claim in full.}$
- 7. Allow the claim in part, in the amount of \$_____ and reject the balance.

r. toal By , Margaret Gallagher DISTRICT COUNSEL

Date: <u>10 -16 -08</u>

I, Cindi Thomas, do hereby attest that the above Claim was duly presented to and the recommendations were approved by the Santa Cruz Metropolitan Transit District's Board of Directors at the meeting of November 21, 2008.

Ву___

Cindi Thomas RECORDING SECRETARY Date: _____

MG/lg Attachment(s)

Revised: 10/16/2008

CLAIM AGAINST THE SANTA CRUZ METROPOLITAN TRANSIT DISTRICT

(Pursuant to Section 910 et Seq., Government Code) Claim # 08.0028

TO:	BOARD OF DIRECTORS, Santa Cruz Metropolitan Transit District
ATTN	Secretary to the Board of Directors 370 Encinal Street, Suite 100 Santa Cruz, CA 95060
1.	Claimant's Name: Marilyn M. Graves
	Claimant's Address/Post Office Box:
2.	Claimant's Phone Number:
3.	Occurrence:
4.	Date: 9/2/D& Time: 2:30 pm Place: (larts St. Capitola) Circumstances of occurrence or transaction giving rise to claim: I was a passenger: <u>Medical bill #1237.00 mg in a Para Griss yan. M.</u> Skateboard Mew into the Atrest in front of your the driver <u>slemmed on the Brakest swerved to the sight. I was thrown</u> forward & back again (whis lash?) tin jused my MECK, back three General description of indeptedness, obligation, injury, damage, or loss incurred so far as is known: <u>Medical Will</u> #1239.00
5.	Name or names of public employees or employees causing injury, damage, or loss, if known: 2
6.	Amount claimed now $\$_{4300 \pm 300}$ Estimated amount of future loss, if known $\$_{43000}$ TOTAL $\$_{40000}$
7.	TOTAL
	ANT (\$ SIGNATURE (or Company MANT (\$ SIGNATURE (or Company Sentative or Parent of Minor Claimant)
	Claim must be presented to the Secretary to the Board of Directors, Santa Cruz Metropolitan Transit District
F:\Legal\Case	s+Forms\Graves\pot.daim03 daim tr english doc

GOVERNMENT TORT CLAIM

RECOMMENDED ACTION

TO: Board of Directors

FROM: District Counsel

Claim of: Medrano, Lorraine RE: Received: 10/28/08 Claim #: 08-0029 Date of Incident: 05/08/08 Occurrence Report No.: MISC 08-10

In regard to the above-referenced Claim, this is to recommend that the Board of Directors take the following action:

X	1.	Reject the claim entirely.
	2.	Deny the application to file a late claim.
	3.	Grant the application to file a late claim.
	4.	Reject the claim as untimely filed.
	5.	Reject the claim as insufficient.
	6.	Allow the claim in full.
	7.	Allow the claim in part, in the amount of \$ and reject the balance.
	ВУ	Margaret Gallagher) District COUNSEL
I Cin	ti The	mag do hereby attest that the above Claim was duly presented to and the

I, Cindi Thomas, do hereby attest that the above Claim was duly presented to and the recommendations were approved by the Santa Cruz Metropolitan Transit District's Board of Directors at the meeting of November 21, 2008.

By_____ Cindi Thomas **RECORDING SECRETARY**

Date: _____

5-3.3

MG/lg Attachment(s)

Revised: 11/5/2008

CLAIM AGAINST THE SANTA CRUZ METROPOLITAN TRANSIT DISTRICT

(Pursuant to Section 910 et Seq., Government Code)

Claim # M150 08-10 08-0029 BOARD OF DIRECTORS, Santa Cruz Metropolitan Transit District TO: Secretary to the Board of Directors ATTN: 370 Encinal Street, Suite 100 Santa Cruz, CA 95060 Corraine Medicaso 1. Claimant's Name: Claimant's Address/Post Office Box: Claimant's Phone Number: Address to which notices are to be sent: 2. 3. Occurrence: MAN Time: 2:00 - 2:00 m Place^{*} Date: *i* Nan Circumstances of occurrence or transaction giving rise to claim: n c ple tro Wak mot Er) NP was General description of indebtedness, obligation, injury, damage, or loss incurred so far as 4. Sadlo SPILL is known: h 20 lor nce mler m 10 Sand there were makins Name or names of public employees or employees causing injury, damage, or loss, if 5. il la ornora known:\$ 45 Amount claimed now 6. Estimated amount of future loss, if known \$ 9,000, O TOTAL Basis of above computations: 7. have MAP Calen mercence Medica PAGAMEN CLAIMANT'S SIGNATURE (or Company Representative or Parent of Minor Claimant) m Note: Claim must be presented to the Secretary to the Board of Directors, Santa Cruz ECE Metropolitan Transit District 図言 OCT 2 8 2008 12/12/08 F:\Legal\Cases+Forms\Medrano, Lorraine\pot, claim03 claim ltr english-fax.do



AGENDA

NOVEMBER 19, 2008 - 6:00 PM PACIFIC STATION CONFERENCE ROOM 920 PACIFIC AVENUE, SANTA CRUZ, CALIFORNIA

- 1. ROLL CALL
- 2. AGENDA ADDITIONS/DELETIONS
- 3. ORAL/WRITTEN COMMUNICATION
- 4. CONSIDERATION OF MINUTES OF OCTOBER 15, 2008
- 5. RIDERSHIP REPORT FOR JULY 2008 AND AUGUST 2008
- 6. PARACRUZ OPERATIONS STATUS REPORTS FOR JULY 2008
- 7. CONSIDERATION OF WHETHER METRO SHOULD ALLOW PARACRUZ ELIGIBLE RIDERS FREE FARES ON METRO'S FIXED ROUTE
- 8. REPORT BY MAC REPRESENTATIVE TO OTHER TRANSIT RELATED MEETINGS
- 9. DISCUSS POSSIBILITY OF A WATSONVILLE MEETING AND ALTERNATE MEETING LOCATIONS
- 10. HEADWAYS BUS SCHEDULE
- 11. DISTRIBUTION OF MAC VOUCHERS
- 12. COMMUNICATIONS TO METRO GENERAL MANAGER
- **13.COMMUNICATIONS TO METRO BOARD OF DIRECTORS**
- 14. ITEMS FOR NEXT MEETING AGENDA
- **15.ADJOURNMENT**

NEXT MEETING: WEDNESDAY, DECEMBER 17, 2008, AT 6:00 PM PACIFIC STATION CONFERENCE ROOM

5-4.1

REVISED

SANTA CRUZ METROPOLITAN TRANSIT DISTRICT

Minutes - METRO Advisory Committee (MAC)

The METRO Advisory Committee (MAC) met on Wednesday, September 17, 2008 in the Pacific Station Conference Room located at 920 Pacific Avenue in Santa Cruz, California.

Chair Naomi Gunther called the meeting to order at 6:05 p.m.

1. <u>ROLL CALL</u>:

MEMBERS PRESENT

Naomi Gunther, Chair Mara Murphy, Vice Chair Dennis "Pop" Papadopulo Stuart Rosenstein

MEMBERS ABSENT

Heidi Curry Dave Williams Robert Yount

VISITORS PRESENT

None

STAFF PRESENT

Mary Ferrick, Fixed Route Superintendent Margaret Gallagher, District Counsel Shona Harper, Asst. Paratransit Superint. April Warnock, Paratransit Superintendent

2. AGENDA ADDITIONS/DELETIONS

None.

3. ORAL/WRITTEN COMMUNICATION

Written:

Two written letters of communication were distributed at the meeting, which are attached to the file copy of these minutes and will be included in the October 15, 2008 MAC Agenda Packet.

<u>Oral</u>:

None.

4. CONSIDERATION OF MINUTES OF JULY 16, 2008

ACTION: MOTION: DENNIS "POP" PAPADOPULO SECOND: MARA MURPHY

ACCEPT AND FILE MINUTES OF THE JULY 16, 2008 MEETING AS PRESENTED.

Motion passed with Stuart Rosenstein abstaining and Heidi Curry, Dave Williams and Robert Yount being absent.

5-4.2

September 17, 2008

Minutes – METRO Advisory Committee September 17, 2008 Page 2 of 4

5. RIDERSHIP REPORT FOR APRIL 2008 AND MAY 2008

Chair Naomi Gunther noted that Route 27 has been added to the report. She wanted to know if it was to be continued for the next academic year or if it was an experiment? She thought it was really helpful at the beginning of the school year, due to the large population of riders who are new to the area and to riding the bus. With the upcoming school year she thought it would be helpful to have the same supplemental service.

Mary Ferrick pointed out it is a Limited Express and that they did reshape some of the service, but she thinks the 27 still exists. It is not in *Headways*, but it is on the web site.

Vice Chair Mara Murphy thinks it's great that the total ridership has increased from last year. Pop agreed and is glad more people are using the bus.

6. PARACRUZ OPERATIONS STATUS REPORT FOR APRIL 2008 AND MAY 2008

Pop asked how the state budget would impact METRO.

April Warnock replied that as it stands right now the state budget does have public transportation cuts in it and that there are other transit districts in California that are in the same situation as METRO: they are over capacity and have no money to increase service.

Chair Naomi Gunther requested comments on how the budget will impact METRO once it is finalized.

April Warnock introduced Shona Harper as the new Assistant Paratransit Superintendent.

7. DISCUSSION OF DISCOUNTED BUS PASS PROGRAM POLICY CHANGES

Margaret Gallagher distributed a draft, which is attached to the file copy of these minutes. She reviewed the answers of Questions from E & D TAC re: Discount Fare Policy. Some changes were made eliminating the requirement of Certification of Eligibility Status for Discounted Fare if a person is 62 years of age or older (attachment "A").

Mrs. Gallagher attended the August 12, 2008, E & D TAC meeting where it was suggested some of the language used in the disability 4.04 that outlines each of the categories could be improved. The policy is currently being amended and will be presented at the October MAC meeting for further discussion.

REVISED

Minutes – METRO Advisory Committee September 17, 2008 Page 3 of 4

8. <u>REPORT BY MAC REPRESENTATIVE TO OTHER TRANSIT RELATED</u> <u>MEETINGS</u>

Dennis "Pop" Papadopulo reported that new drivers are being hired soon. He'd like Frank Bauer, METRO's Safety and Training Coordinator, to contact him so he can be available for the Sensitivity Training of the new drivers.

Mary Ferrick informed the committee of the recruitment for new drivers which ends in November. There isn't a set date for hiring or number that will be hired, but she's assuming it will be 6 to 8 drivers. Ms. Ferrick said she will mention it to Mr. Bauer, but there is nothing eminent imminent at this time.

Ms. Ferrick also reminded everyone that September 18, 2008 is the new fall service bid and if they are riding the bus to make sure they pick up the new *Headways*. There are some additional Highway 17 services and some of the trip departure times have changed.

9. DISCUSSION OF ADVERTISING MAC MEETING

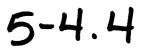
Chair Naomi Gunther advised that drafts of MAC meeting announcements would be distributed via email to group for any comments or changes and based on input for changes it may be added to the next MAC agenda.

Vice Chair Mara Murphy and Stuart Rosenstein suggested producing a video by Scotts Valley High School, Watsonville High School and Barrios Unidos video academies. Vice Chair Mara Murphy would like to see them come in and do a presentation on how they would present it to the community. Stuart Rosenstein will follow up on PSA's and Community T. V. Stuart Rosenstein agreed to email Margaret Gallagher names of Watsonville community groups.

Chair Naomi Gunther suggested posting notices of MAC meetings at Cabrillo and UCSC bulletin boards as opposed to having it advertised. Vice Chair Mara Murphy suggested posting something big in the Watsonville Transit Center and also on the Watsonville bus for the November meeting in Watsonville.

Margaret Gallagher suggested an internet blog for information and communication and said that she will check to see if METRO's Planning Intern is available to do the blog. She also mentioned that Highway 17 riders may be interested if they saw a notice posted at the Bart Cavallaro Transit Center.

Dennis Papadoupulo suggested it be in Spanish for the *Pajaronian*. Stuart Rosenstein agreed and said he doesn't know if the Spanish community has a voice at the MAC meetings and would like to outreach in Spanish with a translator present at meetings and announcement literature to be in Spanish if affordable.



REVISED

Minutes – METRO Advisory Committee September 17, 2008 Page 4 of 4

10. DISTRIBUTION OF MAC VOUCHERS

Mary Ferrick distributed METRO MAC vouchers to the MAC members at this time.

11. COMMUNICATIONS TO METRO GENERAL MANAGER

Vice Chair Mara Murphy and Chair Naomi Gunther both expressed that Ciro Aguirre did an excellent job of their tour of our facilities in August. It was very informative, enjoyable and helpful.

12. COMMUNICATIONS TO METRO BOARD OF DIRECTORS

None.

13. ITEMS FOR NEXT MEETING AGENDA

- Discuss Watsonville Meeting
- Written Communication distributed at today's meeting
- Discussion of Discount Fare Policy

ADJOURN

There being no further business, Chair Naomi Gunther thanked everyone for participating and adjourned the meeting at 7:19 p.m.

Respectfully submitted,

K. Blight

KAREN BLIGHT Administrative Assistant

SANTA CRUZ METROPOLITAN TRANSIT DISTRICT

DATE: November 21st, 2008

TO: Board of Directors

FROM: April Warnock, Paratransit Superintendent

SUBJECT: METRO PARACRUZ OPERATIONS STATUS REPORT

I. RECOMMENDED ACTION

This report is for information only - no action requested

II. SUMMARY OF ISSUES

- METRO ParaCruz is the federally mandated ADA complementary paratransit program of the Transit District, providing shared ride, door-to-door demand-response transportation to customers certified as having disabilities that prevent them from independently using the fixed route bus.
- METRO assumed direct operation of paratransit services November 1, 2004. This November, 2008, marks the fourth anniversary of ParaCruz being administered in-house.
- Operating Statistics and customer feedback information reported are for the month of August 2008.
- ParaCruz Performance Goals are reflected in the Comparative Statistics Table in order to better compare actual performance.
- A breakdown of pick-up times beyond the ready window is included.

III. DISCUSSION

METRO ParaCruz is the federally mandated ADA complementary paratransit program of the Transit District, providing shared ride, door-to-door demand-response transportation to customers certified as having disabilities that prevent them from independently using the fixed route bus.

METRO began direct operation of ADA paratransit service (METRO ParaCruz) beginning November 1, 2004. This service had been delivered under contract since 1992.

5-5.

Board of Directors Board Meeting November 21st, 2008 Page 2

There has been discussion regarding ParaCruz on-time performance. It was noted that most statistical data continues to show improvement, the reported percentage of pick ups performed within the "ready window" has remained relatively consistent, hovering at roughly 90%. Staff was requested to provide a break down reflecting pick-ups beyond the "ready window".

The table below displays the percentage of pick-ups within the "ready window" and a breakdown in 5-minute increments for pick-ups beyond the "ready window".

	August 2007	August 2008
Total pick ups	7157	7163
Percent in "ready window"	94.62%	92.91%
1 to 5 minutes late	2.26%	2.85%
6 to 10 minutes late	1.17%	2.02%
11 to 15 minutes late	.82%	1.13%
16 to 20 minutes late	.35%	.60%
21 to 25 minutes late	.18%	.21%
26 to 30 minutes late	.20%	.14%
31 to 35 minutes late	.06%	.04%
36 to 40 minutes late	.04%	.06%
41 or more minutes late		
(excessively late/missed trips)	.06%	.04%
Total beyond "ready window"	5.38%	7.09%

During the month of August 2008, ParaCruz received seventeen (17) Service Reports. One (1) was a valid service complaint related to a late pick-up. Six (6) complaints were not valid. Four (4) complaints were un-verifiable. Six (6) reports were compliments.

As a way to monitor performance for selected items, two new columns have been added to the Comparative Operating Statistics Table. They are titled, respectively, 'Performance ' and 'Performance Goals'. These new columns identify what the average is for the unpredictable factors, and performance goals that we have established for reported items where performance is a critical indicator to ParaCruz' efficiency.

	August 07	August 08	Fiscal 07-08	Fiscal 08-09	Performance Averages	Performance Goals
Requested	7459	7519	14622	15832	8017	
Performed	7157	7163	13983	15012	7395	
Cancels	14.63%	16.64%	15.11%	16.61%	17.32%	· · · · · · · · · · · · · · · · · · ·
No Shows	2.43%	3.36%	2.33%	3.41%	2.70%	Less than 3%
Total miles	47781	48692	92901	100,009	48277	
Av trip miles	5.15	5.25	5.17	5.06	5.00	
Within ready window	94.62%	92.91%	94.30%	93.79%	93.97%	92.00% or better
Excessively late/missed trips	4	3	9	7	2.5	Zero (0)
Call center volume	5945	6321	11813	12433	5716	
Call average seconds to answer	28	30	29	29	29 seconds	Less than 2 minutes
Hold times less than 2 minutes	95%	96%	95%	96%	96.34%	Greater than 90%
Distinct riders	782	769	979	799	785	
Most frequent rider	47 rides	66 rides	89 rides	77 rides	58 rides	
Shared rides	61.7%	58.9%	62.5%	61.9%	68.2%	Greater than 50%
Passengers per rev hour	2.17	2.22	2.24	2.15	2.29	Greater than 1.6 passengers/hour
Rides by supplemental providers	20.80%	4.34%	21.79%	5.10%	11.58%	No more than 25%
Vendor cost per ride	\$22.70	\$24.04	\$22.99	\$20.82	\$22.16	
ParaCruz driver cost per ride (estimated)	\$25.57	\$23.98	\$24.90	\$22.48	\$24.79	
Rides < 10 miles	78.24%		83.24%	70.68%	74.00%	
Rides > 10	21.76%	28.65%	16.76%	29.32%	26.00%	

Comparative Operating Statistics This Fiscal Year, Last Fiscal Year through August.

Board of Directors Board Meeting November 21st, 2008 Page 4

IV. FINANCIAL CONSIDERATIONS

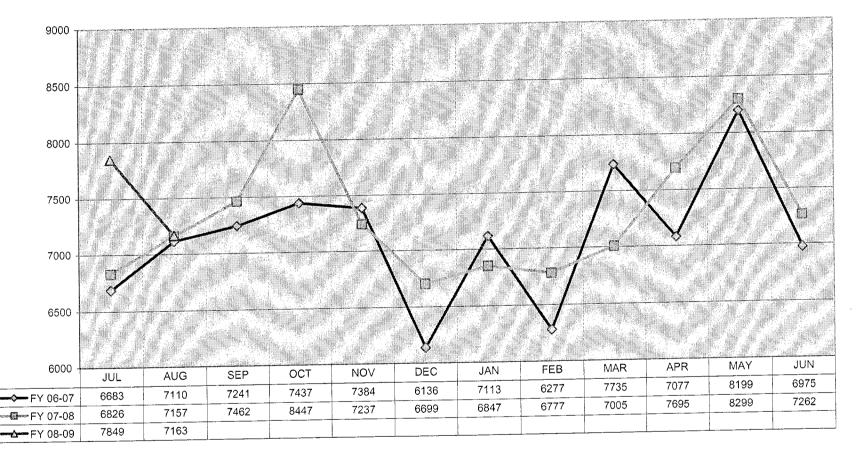
NONE

V. ATTACHMENTS

Attachment A:	Number of Rides Comparison Chart
Attachment B:	Shared vs. Total Rides Chart
Attachment C:	Mileage Comparison Chart
Attachment D:	Year To Date Mileage Chart
Attachment E:	Daily Drivers vs. Subcontractor Chart

5-5.4

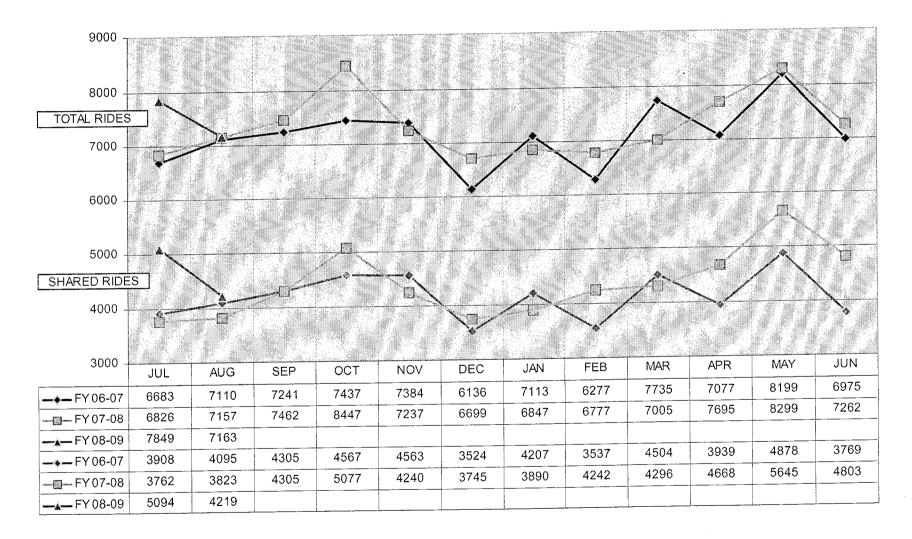
NUMBER OF RIDES COMPARISON CHART



5-5.al

Attachment A

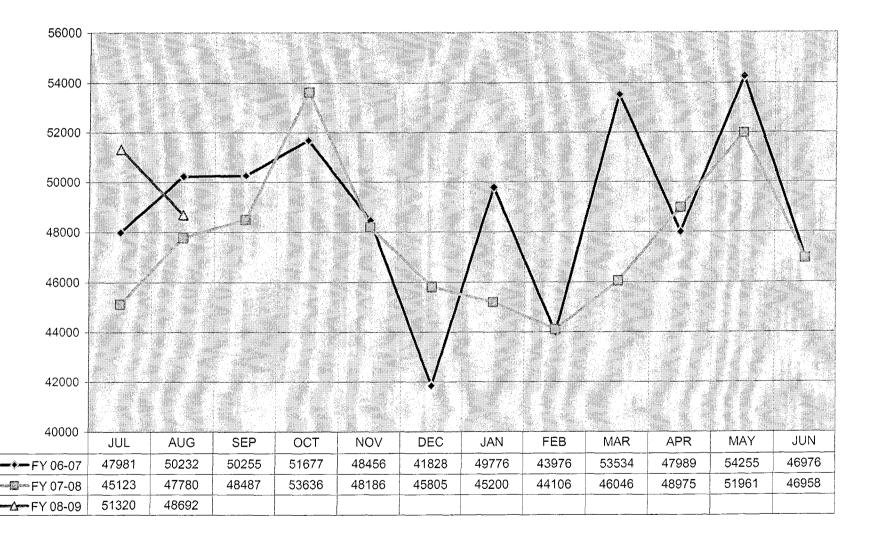
TOTAL vs. SHARED RIDES



5-5.6

Attachment B

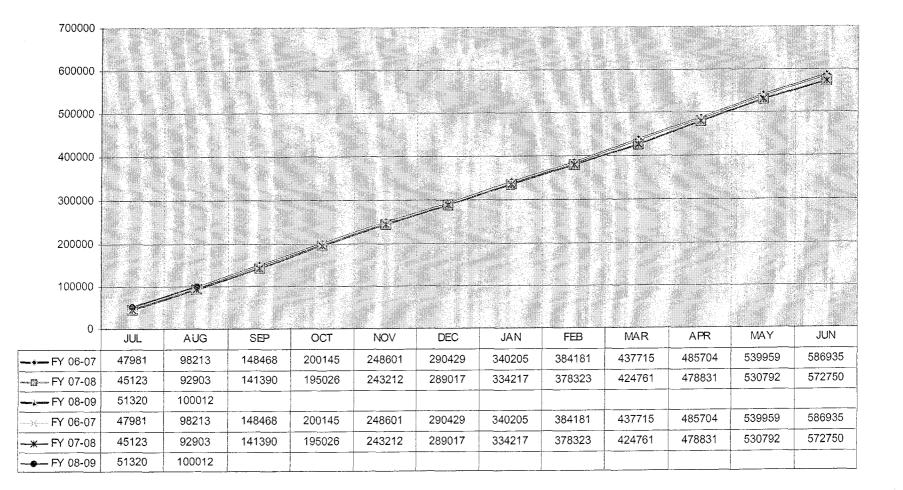
MILEAGE COMPARISON



5-5. cl

Attachment C

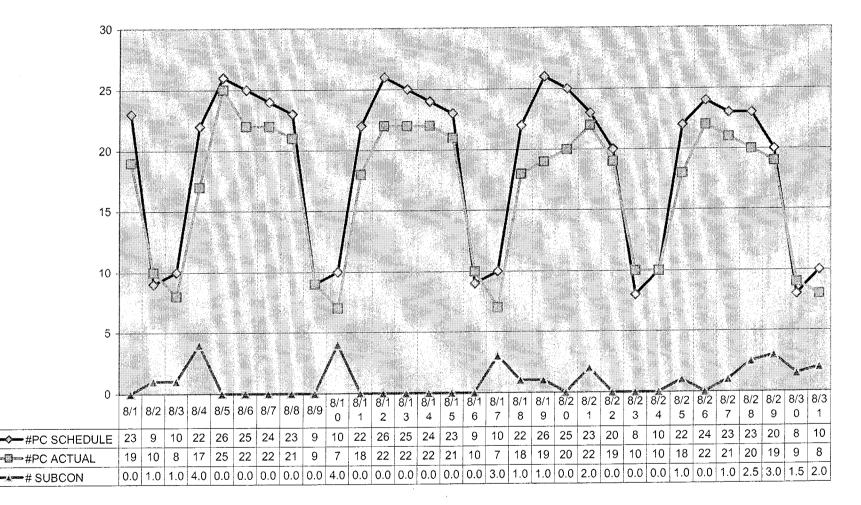
YEAR TO DATE MILEAGE COMPARISON



5-5.dl

Attachment 1

DAILY DRIVER vs. SUBCONTRACTOR RIDES



5-5.e

Attachment E

Santa Cruz METRO September Ridership Report

ROUTE	Miles	Hours	Revenue	UC Student	UC Staff Faculty	Cabrillo	Fuli Fare	Tickets	Cash S/D Riders	Day Pass	S/D Day Pass	Passes/ Free Rides	Pacific Shores	Total Ridership	Passengers Per Mile	Per Hour	W/C	ļ
10	5,124.56	429.41	\$2,413.21			228				18		1,389			4.23	50.53	20	_
13	769.44	65.80	\$218.88		245	25		7		1	0	96	0	5,114	6.65	77.72	2	T
15	2.672.46	224.50	\$880,50			191	472	30	29	3	2	450	0		7,40	88.10	6	t
16	11,463.29	927.35	\$5,939.46		4,248	804		96		37	23	3.033	16		5.37	66.43	21	1
19	4,450,18	336.10	\$1,844.72	18,191	1,460	239	990	53	74	12	10	1,336	5	22,370	5.03	66.56	7	_
3	2,386.02	172.89	\$1,400.69	363		447	649	68	134	24	49	1,632	107		1.52	21.04	19	t
4	1,485,86	153.99	\$1,338.94	170		166		299		11	38	3,943	4	5,468	3.68	35.51	35	t
7	1,094.10	98.01	\$349.61	66		89		38	69	3	21	817	0		1,16	12.95	4	t
9	455.32	24.15	\$258.31	15		9		10		6	1	201	1		0.88	16.65	2	t
12A	92.15	6.65	\$31.75		0	3		1		0	2	13	0		4,21	58.35	0	
20	5,629,53	375.30	\$2,091.31		1,159	398		66		16	11	1,533	176		2.60	39.01	15	t
27x	491.96	42.00	\$75.81	1.603	79	13	42	0		1	0	16	0	1,754	3.57	41.76	0	
31	2,238.22	115.14	\$1,345.33	50		161	761	52		22	0	1,170	2		1.03	20.04	14	t
32	750.58	44.46	\$381.07	7		22	227	7		0	0	389	0	656	0.87	14.75	1	t
33	523.53	24.15	\$262.21	2	5	0		70		1	0	286	0		1.00	21.78	0	t
34	293.16	18.54	\$167.01		2	1		6	1	0	0	170	0	281	0.96	15.16	0	t
35	37,725.08	1.889.67	\$27,480.13	691	418	2,986		795	1.062	321	199	22,851	6	44,180	1.17	23.38	88	t
40	2,386,10	96.86	\$1,636.05	31	7	44	942	15	69	15	6	800	2	1.931	0.81	19.94	Ō	T
41	3.037.23	126.16	\$1,484.82	158	157	168	877	23	32	11	5	711	35		0.72	17.26	0	t
42	3,276.51	121.51	\$749.36	127	18	103	438	12	51	1	0	379	11	1,140	0.35	9.38	1	t
53	1,169.28	82.59	\$385.44	7	17	46	166	9	76	8	4	452	0		0.67	9.50	25	t
54	1,902,36	110.49	\$501.56	13	18	218	252	17	76	5	1	447	0	1.047	0.55	9.48	7	
55	2,832.06	192.51	\$1,481.86	28	8	1,772	752	66	150	16	9	1.898	0		1.66	24.41	126	t
56	2,211,09	97.65	\$675.15	3	2	509	324	36	69	13	12	586	<u>0</u>		0.70	15.91	25	
66	6.324.84	545.92	\$9.517.72	1.083	351	951	5.051	397	611	123		8.375	3	16.997	2.69	31.13	170	
68	4,861.22	399.48	\$5,590.53	764	315	474	2,966	232	352	69	45	5,140	6	10,363	2.13	25.94	113	۰.
68N	1.790.75	128.56	\$1,433.33	274	84	161	850	24	61	1	2	975	0	2,432	1.36	18.92	16	t
69	3,481.06	314.82	\$5,367.73	1.013	367	457	2,964	215	336	32	39	4,295	7	9,725	2.79	30.89	62	t
69A	14,114,12	760.04	\$17,285.39	699	489	932	9,581	840	1,121	133	124	9,521	8	23,448	1.66	30.85	175	ſ
69N	1,742.90	139.99	\$1,339.99	247	591	400	795	35	57	0	1	878		2,473	1.42	17.67	15	Γ
69W	13,758,74	768.24	\$18,842,21	1,232	514	5,533	10,656	729	1.009	130	96	10,807	22	30,728	2.23	40.00	178	
70	3,022.01	248.49	\$3,379.53	145	90	4.605	1.856	182	251	20	8	2,680	37	9,874	3.27	39.74	63	Ē
71	47.753.40	2,733.49	\$57,542.19	1,635	1,356	16,825	32,023	2.511	3,777	359	265	28,924	114	87,789	1.84	32.12	465	Γ
72	5,523.08	267.06	\$4,506.75	22	47	333	2,286	128	452	45	85	1.880	0	5,278	0.96	19,76	24	Г
74	3,391.69	197.76	\$3,928.07	7	30	95	2,165	149	327	28	21	1.004	<u>_</u>	3,826	1.13	19.35	6	Ē
75	6,378,84	384.25	\$9,898.01	16	40	330	5,435	194	767	79	75	2.639	ŏ	9,575	1.50	24.92	69	
76	1,681.98	88.66	\$705.44	1		22	354	22	111	6	4	327	ĭ	857	0.51	9.67	3	
79	1,647.72	96.24	\$1,845,86	15	14	159	829	97	275	31	53	928	0	2,401	1.46	24.95	90	_
91x	5,832.00	251.24	\$3,173.84	118	168	1,359	1,674	238	158	56	28	1.829	16	5,644	0.97	22.46	14	-
UC Supp.	652.28	41.16	\$69.31	2,124	124	5	39	2	1	0	0	26	3	2,324	3.56	56.46	0	-
Night Owl	486.25	41.64	\$99.80	1.812	5	11	51			0	0	13	0	1.894	3.90	45.49		1
		†				'	<u>`</u>						Ť					ī
TOTAL	216,902.94	13,182.92	\$197,918.88	131,263	15,698	41,294	108,398	7,814	12,155	1,657	1,296	124,839	619	445,033	2.05	33.76	1,882	Ē
				VTA/SC		ECO	Full		S/D	17	Passes/				Passengers I		10/10	
ROUTE	45 575 70	1 469 00	REVENUE			Pass		Tickets	Riders D					RIDERSHIP	Per Mile	Per Hour 18.95	W/C	_
17	45,575.76	1,468.26	\$52,680.15	28	103	265	10,093	1.052	1,561	175	14,546	i	11	27,823	0.61	10.93	09	

September Ridership	472,856	
September Revenue	\$250,599	

BUS OPERATOR LIFT TEST *PULL-OUT*

D

В

Α

С

Available

F

Ε

VEHICLE CATEGORY			AVG # AVAIL. FOR SERVICE	AVG # IN SERVICE	AVG # SPARE BUSES		% LIFTS WORKING ON PULL-OUT BUSES
FLYER/HIGHWAY 17 - 40'	7	1	6	2	4	2	100%
FLYER/LOW FLOOR - 40'	12	2	10	8	2	8	100%
FLYER/LOW FLOOR - 35'	18	4	14	10	4	10	100%
FLYER/HIGH FLOOR - 35'	13	2	11	4	7	4	100%
GILLIG/SAM TRANS - 40'	10	1	9	4	5	4	100%
DIESEL CONVERSION - 35'	15	6	9	9	0	9	100%
DIESEL CONVERSION - 40'	14	5	9	8	1	8	100%
ORION/HIGHWAY 17 - 40'	11	3	8	7	1	7	100%
GOSHEN	1	0	1	1	0	1	0%
TROLLEY	1	0	1	0	1	0	100%
CNG NEW FLYER - 40'	10	1	9	8	1	8	100%

Dead

Lift Operating Spares

Lift Operating

SANTA CRUZ METROPOLITAN TRANSIT DISTRICT

PASSENGER LIFT PROBLEMS

MONTH OF SEPTEMBER 2008

BUS #	DATE	DAY	REASON
2306OR	2-Sep	Tuesday	Kneel stuck in down position. This is the second time bus was put
			into service immediately after last occurrence. (Something illegible)
8083F	3-Sep	Wednesday	Lift dead.
9801LF	3-Sep	Wednesday	Lift will not open out.
9823LF	7-Sep	Sunday	Kneel works slow and/or doesn't kneel at all.
2213CN	9-Sep	Monday	Kneel switch shorting out. Down Yes. Up No.
9801G	9-Sep	Monday	Ramp will not extend out. Lift will not deploy, stow option works.
9839G	10-Sep	Tuesday	Lift won't work.
2213CN	10-Sep	Tuesday	Kneel toggle switch sputters. Need to hold toggle up to raise,
22130N	10-0ep	Tuesday	sometimes have to close door to work.
9835G	15-Sep	Monday	Lift stuck out (garage responded)
2306OR	15-Sep	Monday	Works kneeling down, but it doesn't come up.
8083F	16-Sep	Tuesday	Lift stuck out
8083F	16-Sep	Tuesday	No lift
8078F	16-Sep	Tuesday	w/c straps don't hold w/c securely.
2406PG	16-Sep	Tuesday	Lift power panel switch is loose not working.
9838G	16-Sep	Tuesday	Ramp takes a long time to lift when boarding a w/c.
8100F	16-Sep	Tuesday	Doesn't stay kneeling.
9801LF	17-Sep	Wednesday	Wheelchair lift does not work.
2208CG	17-Sep	Wednesday	Kneel not working all the way.
8083F	18-Sep	Thursday	Kneel won't work unless door is pushed manually open.
2218CN	22-Sep	Monday	Street side Santa Cruz arm in w/c area the mount is broken and sharp.
2602CN	22-Sep	Monday	Kneel is sporadic. Must hit switch several times.
8100F	23-Sep	Tuesday	Lift is low on raise, shakes on lower, coming out of kneel is very slow.
8082F	23-Sep	Tuesday	Bus will not kneel.
8079F	23-Sep	Tuesday	The bus will not remain in a kneel position.
2602CN	24-Sep	Wednesday	Kneel sputters, doesn't go down all the way.
8103F	26-Sep	Friday	Kneel releases on its own
2406PG	29-Sep	Monday	Wheelchair button popping out (panel below talking bus monitor)
9801LF	29-Sep	Monday	Lift will not deploy.
9836G	30-Sep	Tuesday	Kneel doesn't kneel (something illegible)
2206CG	30-Sep	Tuesday	W/C push pad for stop req not working.

F	New Flyer
G	Gillig
С	Champion
1 -	Low Floor Eb

- LF Low Floor Flyer
- GM GMC
- CG CNG
- CN SR855 & SR854
- OR Orion/Hwy 17

Note: Lift operating problems that cause delays of less than 30 minutes.

5-6.3

Santa Cruz METRO September 2007 Ridership Report

				UC	UC Staff		S/D		S/D			Passes/
ROUTE	R	EVENUE	RIDERSHIP	Student	Faculty	Dav Pass	Riders	W/C	Day Pass	Cabrillo	Bike	Free Rides
10	\$	2,235.07	16,538	10,905	2,715	11	75	31	14	188	653	1,303
13	\$	191.42	2,914	2,493	205	2	4	-		13	92	87
15	\$	694.01	12,631	11,115	707	1	18	4	1	101	299	283
16	\$	6,727.06	50,192	37,812	4,347	43	191	22	25	610	1,648	3,184
19	\$	1,676.92	13,218	9,458	1,446	9	62	14	9	162	420	1,086
3	\$	1,647.54	3,152	289	106	38	144	12	26	137	71	1,440
4	\$	1,159.98	4,053	126	49	15	206	52	48	129	106	2,770
7	\$	423.76	1,101	51	42	4	52	8	16	105	12	602
9	\$	168.93	276	8	31	5	4		3	5	1	135
12A	\$	9.75	137	85	42	-	1	-	-	1	5	2
20	\$	2,494.45	12,665	7,627	1,421	33	114	9	7	289	417	1,607
27	\$	36.17	1,002	931	42	-	-	-	-	5	25	2
31	\$	1,215.26	2,001	46	53	20	19	12	6	139	95	1,011
32	\$	377.21	546	4	8		6	-	-	29	19	251
33	\$	254.98	437	1	-	-	4	-	-	6	-	253
34	\$	92.34	240	1		-	-	-		-	-	178
35	\$	26,700.49	41,117	503	415	336	1,202	64	129	2,126	1,991	21,209
40	\$	1,855.63	2,145	62	37	55	45	1	14	29	108	924
41	\$	1,365.80	1,673		100	4	28	1		122	175	464
42	\$	854.32	1,198	77	16		72	-	9	94	135	422
53	\$	638.12	975	9	16		70	55	13	49	29	473
54	\$	536.36	914	12	9		64	4	6	103	31	418
55	\$	1,426.66	3,696	69	27		126	97	32	1,348	97	1,334
56	\$	379.96	1,035	10	8		34	28		335	40	434
66		11,098.04	15,759	688	283		622	158	63	635	448	6,901
68	\$	5,666.08	9,567	602	288	85	317	76	47	390	240	4,701
68N	\$	1,502.78	2,540	278	49		42	23	1	147	96	1,092
69	\$	5,466.16	8,984	605	310		330	57		430	334	4,025
69A	\$		23,454	610	471		1,174	216		772	756	9,419
69N	\$	1,458.43	2,647	192	81		67	23		427	152	976
69W	\$	18,280.06	27,559	842	495		1,050	193		4,110	1,009	9,931
70	\$	2,988.88	7,367	162	111	23	187	40	28	_,	213	2,308
71	\$		75,432	1,762	1,058		3,447	424			3,302	24,796
72	\$	3,704.40	4,444	14	30		261	21	22		108	1,786
74	\$	3,163.42	3,378	16	50		221	10		123	15	1,016
75	\$	8,777.78	11,774	2,855	88		729	54		373	193	2,696
76	\$	868.76	957	5				5			11	362
79	\$		2,035	2	18	3 21	185	72	40	140	9	959
88	\$		-		-	-	· ·					-
91	\$		5,395	115	133		92	13	20		323	1,910
UC Supplemental	\$	35.95	864	757	64	-	-	-		2	20	18
ļ	1_											
Unknown	\$			21	7		12		_		17	276
TOTAL	\$	193,428.19	376,637	91,304	15,387	7 1,776	11,359	1,805	1,221	28,890	13,715	113,044

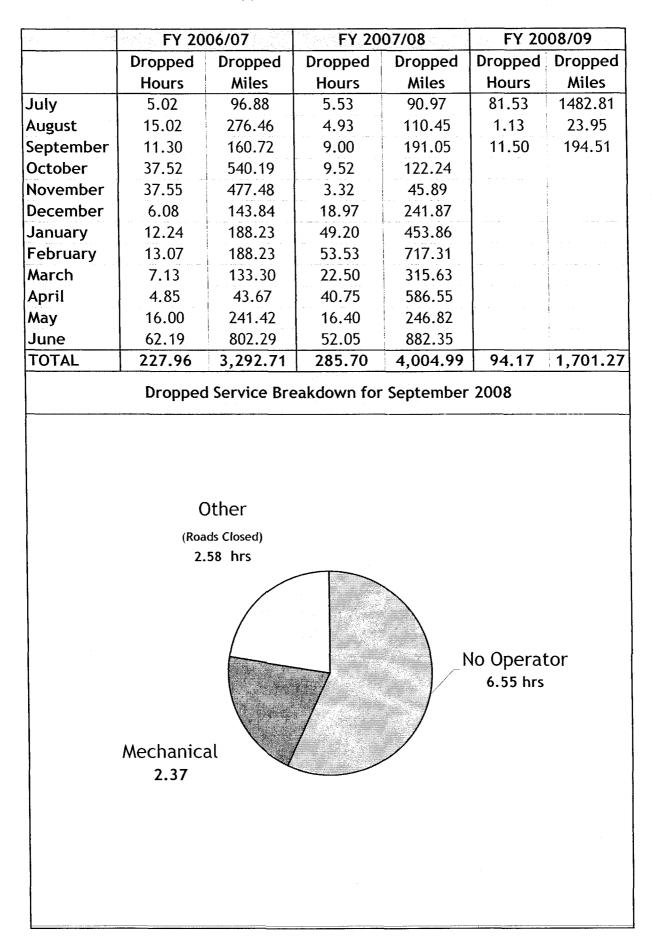
1	VTA/SC						S/D			ECO		Monthly
	ROUTE	REVENUE	RIDERSHIP	Day Pass	CalTrain	Day Pass	Riders	W/C	METRO	Pass	Bike	Pass
	17	\$ 40,685.67	20,901	48	69	108	1,550	28	5,409	133	1,358	10,142

		RIDERSHIP	
1	UCSC Fall Frolic	562	
	County Fair	560	September Ride
			September Rev
	TOTAL	1,122	

September Ridership	398,660
September Revenue	\$ 234,227.83

10/22/2007

5-6.4



SANTA CRUZ METROPOLITAN TRANSIT DISTRICT

DATE: November 21, 2008

TO: Board of Directors

FROM: Angela Aitken, Finance Manager

SUBJECT: UNIVERSITY OF CALIFORNIA – SANTA CRUZ SEPTEMBER 2008 SERVICE UPDATE

I. RECOMMENDED ACTION

This report is for information purposes only. No action is required

II. SUMMARY OF ISSUES

- UCSC Fall service began on September 22, 2008.
- There were seven (7) school-term days in September 2008 versus five (5) school-term days in September 2007; a 40% increase.
- Revenue received from UCSC for September 2008 was \$178,369 versus \$126,441 for September 2007; an increase of 41.1%.
- System wide UCSC trips for September 2008 increased by 34.5% versus September 2007.
- Total student trips for September 2008 increased by 39.9% versus September 2007.
- Total faculty/staff trips for September 2008 increased by 1.9% versus September 2007.
- Student trips per school-term day increased 16.0% versus 2007.
- Faculty-staff trips per weekday decreased by 3.1% versus 2007.

III. DISCUSSION

UCSC Fall service began on September 22, 2008 and will end on December 11, 2008. For the month of September, there were seven (7) school-term days this year as compared with 2007 when there were five (5) days.

Revenue increased a total of \$51,928 over 2007; a 41.1% increase. System wide UCSC ridership for all METRO routes was up 34.5% from September 2007. This includes a 39.9% increase in student trips and a 1.9% increase in staff/faculty trips over 2007. Although some of this increase is due to two (2) more school-term days this year than last, a look at student ridership per school-term day indicates a 16% increase over last year. Faculty-staff ridership per weekday decreased 3.1%; a trend that was prevalent in 2007.

5-7.1

Board of Directors Board Meeting of November 21, 2008 Page 2

IV. FINANCIAL CONSIDERATIONS.

NONE

V. ATTACHMENTS

Attachment A:	Total UCSC Ridership
Attachment B:	UCSC Monthly Revenue
Attachment C:	UCSC Ridership Chart
Attachment D:	UCSC Student Billable Trips
Attachment E:	UCSC Faculty/Staff Billable Trips
Attachment F:	Annual UCSC Historical Ridership

5-7.a

					FY	08 UCSC Ri	dership		· · · · · ·				
Year	July	August	September	October	November	December	January	February	March	April	Мау	June	Total
Student	32,666	37,753	93,856	326,808	244,940	110,576	237,057	254,874	193,683	274,851	254,275	117,383	2,178,722
Staff	15,702	16,980	15,412	19,072	15,761	11,376	15,846	17,292	16,410	18,506	17,981	14,902	195,240
Total	48,368	54,733	109,268	345,880	260,701	121,952	252,903	272,166	210,093	293,357	272,256	132,285	2,373,962
		· · · ·	1997 - P.	Percent	ege Differen	ee Belween	ithis Year	and Last Y	(়েল -				7
Student	3.2%	4.8%	-40.3%	11.2%	5.4%	80.8%	-5.9%	10.3%	4.1%	9.8%	3.9%	-0.3%	4.0%
Staff	-12.1%	-20.1%	-15.9%	-1.1%	-5.2%	-2.9%	-7.9%	2.0%	-1.4%	7.9%	-3.6%	-0.8%	-5.5%
Total	-2.3%	-4.4%	-37.7%	10.4%	4.7%	67.4%	-6.0%	9.8%	3.7%	9.7%	3.4%	-0.3%	3.2%
					FY	09 UCSC Rid	dership						
	July	August	September	October	November	December	January	February	March	April	Мау	June	Total
Student	37,662	40,419	131,263										209,344
Staff	13,266	15,026	15,698							<u>.</u>		· · · · · · · · · · · · · · · · · · ·	43,990
Total	50,928	55,445	146,961	0	0	0	0	0	0	0	0	0	253,334
				Percenta	ige Differen	se Blehweien	This Year	and Lasin'					
Student	15.3%	7.1%	39.9%	-100.0%	-100.0%	-100.0%	-100.0%	-100.0%	-100.0%	-100.0%	-100.0%	-100.0%	-90.4%
Staff	-15.5%	-11.5%	1.9%	-100.0%	-100.0%	-100.0%	-100.0%	-100.0%	-100.0%	-100.0%	-100.0%	-100.0%	-77.5%
Total	5.3%	1.3%	34.5%	-100.0%	-100.0%	-100.0%	-100.0%	-100.0%	-100.0%	-100.0%	-100.0%	-100.0%	-89.3%
				Overall U	C Trips	FY 2008	FY 2009						
					Ident	164,275	209,344	27.4%					
	·				taff	48,094	43,990	-8.5%					
	<u> </u>				TAL	212,369	253,334	19.3%					

UCSC Monthly Revenue

Date	Regular	Regular Staff Bill	Night Owl Bill	Supplemental Bill	27x	TOTAL	Last Year	% Change	\$ Change
Date	Student Bill	Bill	Dill	FY 08 UCSC	Revenue		10 000 11	4.8%	\$ 2,247.59
		0 45 000 00				\$ 48,944.00	\$ 46,696.41	2.3%	\$ 1,266.23
Jul-07	\$ 33,024.00	\$ 15,920.00				\$ 55,280.33	\$ 54,014.10	-26.0%	\$ (44,313.36)
Aug-07	\$ 38,130.53	\$ 17,149.80	\$ 2,433.63	\$ 4,176.42	\$ 1,501.57	\$ 126,441.28	\$ 170,754.64	-28.0 %	\$ 59,217.28
Sep-07	\$ 101,639.55	\$ 16,690.11	\$ 7,658.98	\$ 8,740.07	\$ 5,020.67	\$ 373,239.85	\$ 314,022.57	9.9%	\$ 25,128.59
Oct-07	\$ 331,758.64	\$ 20,061.49	\$ 6,321.47	\$ 3,205.48	\$ 5,018.58	\$ 278,625.33	\$ 253,496.74	9.9% 89.7%	\$ 68,321.85
Nov-07	\$ 247,552.14	\$ 16,527.66	\$ 4,731.24	\$ 4,824.85	\$ 2,820.60	\$ 144,450.71	\$ 76,128.86	5.1%	\$ 14,129.45
Dec-07	\$ 119,753.81	\$ 12,320.21	\$ 10,939.02	\$ 2,683.50	\$ 3,671.21	\$ 291,196.34	\$ 277,066.89	23.4%	\$ 60,023.66
Jan-08	\$ 256,740.31	\$ 17,162.30	\$ 13,041.41	\$ 4,439.97	\$ 4,601.84	\$ 316,841.16	\$ 256,817.50	18.0%	\$ 37,793.09
Feb-08	\$ 276,028.54	\$ 18,729.40	\$ 8,550.08	\$ 7,601.47	\$ 4,626.41	\$ 248,308.68	\$ 210,515.59	26.1%	\$ 71,297.64
Mar-08	\$ 209,758.69	\$ 17,772.03	\$ 13,705.06	\$ 7,208.57	\$ 5,651.21	\$ 344,270.47	\$ 272,972.83	9.8%	\$ 28,894.72
Apr-08	\$ 297,663.63	\$ 20,042.00	\$ 12,965.34	\$ 9,079.77	\$ 6,163.16	\$ 323,061.52	\$ 294,166.80	4.3%	\$ 6,343.28
May-08	\$ 275,379.83		\$ 4,122.59	\$ 4,842.39	\$ 3,027.40	\$ 155,257.04	\$ 148,913.76	13.9%	\$ 330,350.02
Jun-08	\$ 127,125.79		\$ 84,468.82	the second se	\$ 42,102.65	\$ 2,705,916.71	\$ 2,375,566.69	15.570	\$000,0,0,0,0,0,0,0,0,1
FY 08 Totals	\$ 2,314,555.46	\$ 207,987.30	\$ 04,400102	FY 09 UCS	C Revenue		10 10 011 00	32.5%	\$ 15,930.83
		A 44 207 09		\$ 9,719.80	-	\$ 64,874.83		28.5%	\$ 15,740.42
Jul-08	\$ 40,787.95		_	\$ 10,973.81	-	\$ 71,020.75	\$ 55,280.33	41.1%	\$ 51,927.84
Aug-08	\$ 43,773.78		\$ 3,763.96		\$ 2,007.46	\$ 178,369.12	\$ 126,441.28	41.170	\$ -
Sep-08	\$ 151,871.29	\$ 18,162.59	\$ 0,700.00			\$ -			\$ -
Oct-08						\$ -			\$ -
Nov-08		-				\$ -			\$ -
Dec-08						\$ -			\$ -
Jan-09						\$ -			\$ -
Feb-09						\$-		-	\$ -
Mar-09						\$ -			\$ -
Apr-09						\$ -			\$ -
May-09						\$ -	0 020 GGE GA	36.2%	\$ 83,599.0
Jun-09		2 \$ 48,802.83	\$ 3,763.96	§ 23,257.43	\$ 2,007.46	3 \$ 314,264.70	\$ 230,665.61	50.270	
FY 09 Totals	\$ 236,433.0	2 \$ 48,802.83	ψ 0,100.00	+					

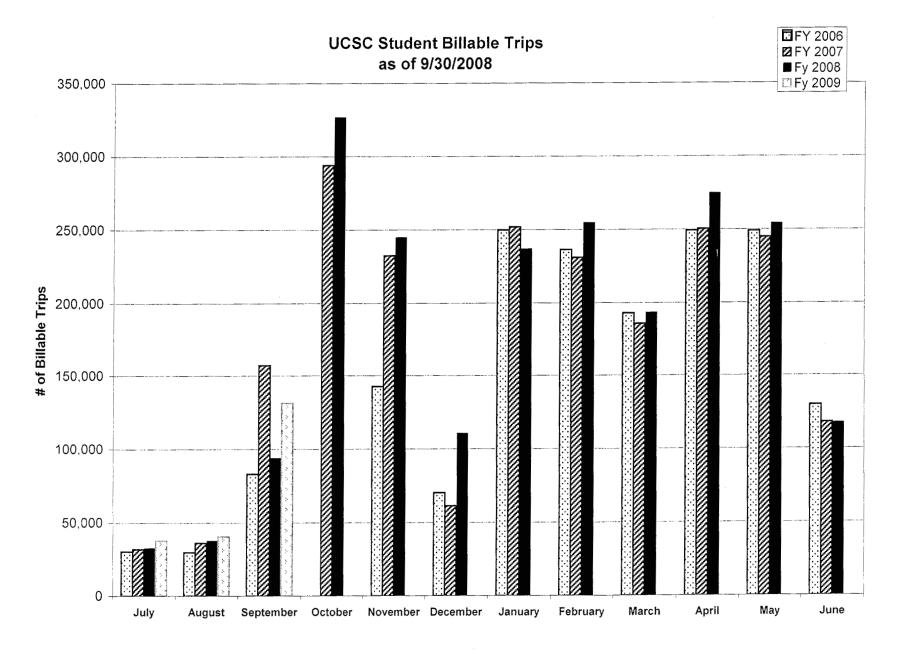
5-7.bl

Attachment **B**

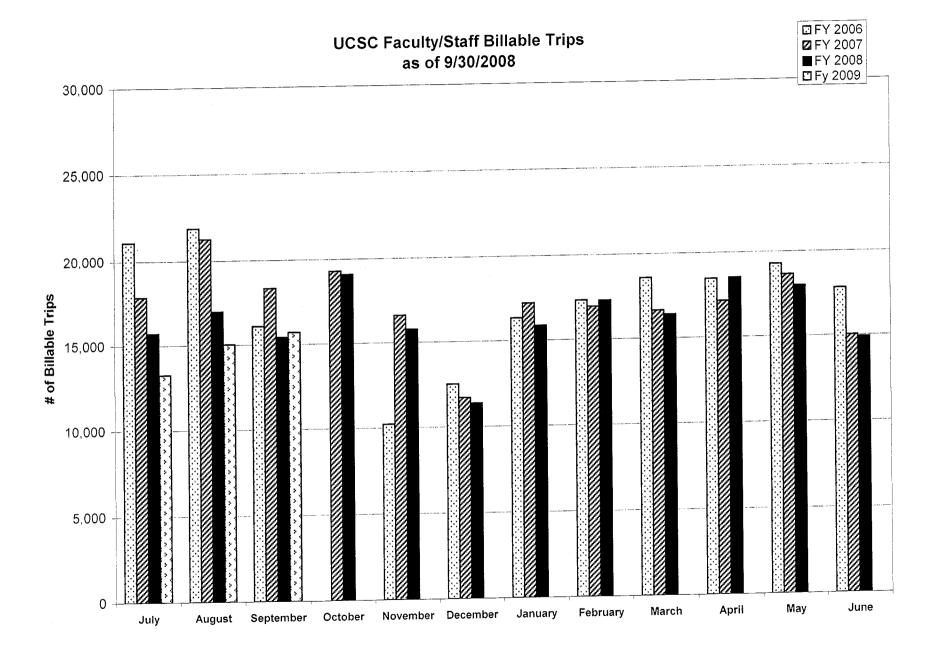
UCSC Ridership Chart

September 2008	Student Ridership			Faculty/ Staff Ridership			Average Student Ridership Per School Term Day			Average Faculty/Staff Ridership <i>Per Weekday</i>		
	FY 2008	FY 2007	%	FY 2008	FY 2007	%	FY 2008	FY 2007	%	FY 2008	FY 2007	%
Regular Service	125,724	90,083	39.6%	15,490	15,283	1.4%	13,405.4	11,529.4	16.3%	684.9	712.6	-3.9%
Supple- mental	2,124	757	180.6%	124	64	93.8%	303.4	151.4	100.4%	17.7	12.8	38.4%
Night Owl	1,812	1,987	-8.8%	5	18	-72.2%	81.3	201.0	-59.6%	0.4	2.4	-82.1%
27x	1,603	1,029	55.8%	79	47	68.1%	229.0	205.8	11.3%	11.3	9.4	20.1%
TOTAL	131,263	93,856	39.9%	15,698	15,412	1.9%	14,019.1	12,087.6	16.0%	714.3	737.2	-3.1%

Attachment C

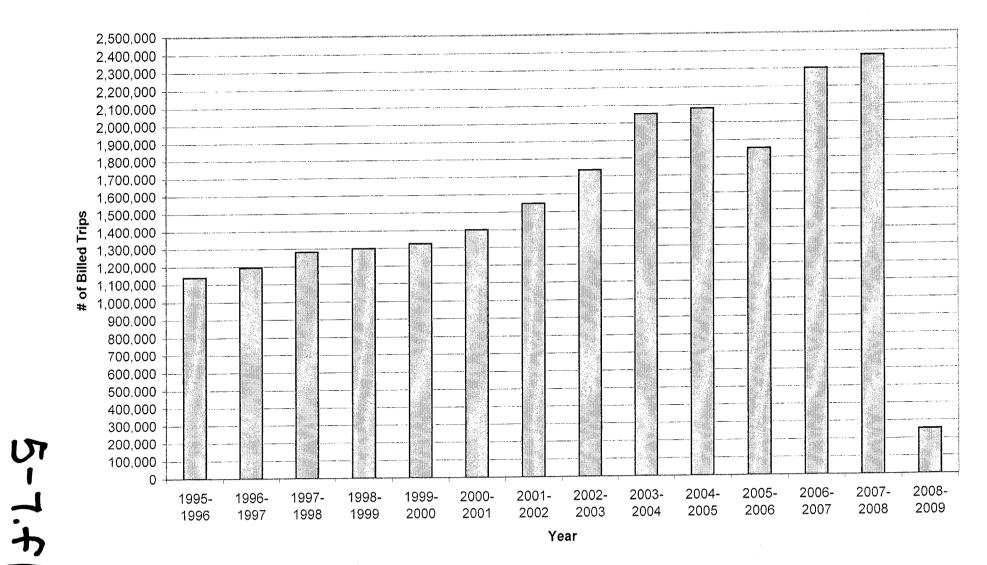


5-7.dl



5-7. el

Annual UCSC Historical Ridership as of 9/30/2008



Attachment T

SANTA CRUZ METROPOLITAN TRANSIT DISTRICT

- **DATE:** November 21, 2008
- **TO:** Board of Directors
- **FROM:** Angela Aitken, Finance Manager

SUBJECT: AUTHORIZATION FOR DISPOSAL OF THIRTEEN (13) 1988 NEW FLYER BUSES AND ONE (1) LOT OF SUPPORT PARTS FOR THE ABOVE LISTED VEHICLES.

I. RECOMMENDED ACTION

Staff recommends that the Board of Directors declare as excess thirteen (13) 1988 New Flyer buses and one (1) lot of support parts for the above listed vehicles.

II. SUMMARY OF ISSUES

- In accordance with the District's policy on disposal of fixed assets and inventoriable items, at least once per year the Finance Manager shall recommend to the Board of Directors a list of items to be declared excess with appropriate action for disposal.
- The thirteen (13) 1988 buses have almost 1 million miles on them and are in poor condition.

III. DISCUSSION

The current market values of the buses are \$750 each. The parts for these buses have a market value of \$100. Upon the Board's declaration of the buses as excess, the District's Purchasing Office will proceed with disposal.

IV. FINANCIAL CONSIDERATIONS

None of the buses have any remaining book value. Any revenue generated from the sale of these items will be recorded as income in the current operating budget.

V. ATTACHMENTS

Attachment A: List of Assets Designated for Disposal as of November 21, 2008

5-8.1



	SANTA CRUZ		100 C 100 C	ICLE LISTIN				i.
							Residual	
Vehicle #	Manufacturer	LTD Miles	Year	VIN	License #	Model	Value	Condition
8077	NEW FLYER	825098	1988	3JU013219	E-431948	D35	\$750	POOR
8078	NEW FLYER	852978	1988	XJU013220	E-484800	D35	\$750	POOR
8079	NEW FLYER	814430	1988	1JU013221	E-484799	D35	\$750	POOR
8080	NEW FLYER	770576	1988	3JU013222	E-484798	D35	\$750	POOR
8081	NEW FLYER	653042	1988	5JU013223	E-484797	D35	\$750	POOR
8082	NEW FLYER	726902	1988	7JU013224	E-484796	D35	\$750	POOR
8083	NEW FLYER	739878	1988	9JU013225	E-484795	D35	\$750	POOR
8084	NEW FLYER	761546	1988	0JU013226	E-484794	D35	\$750	POOR
8085	NEW FLYER	746181	1988	2JU013227	E-484793	D35	\$750	POOR
8090	NEW FLYER	876485	1988	6JU013232	E-484789	D35	\$750	POOR
8091	NEW FLYER	867126	1988	8JU013233	E-484788	D35	\$750	POOR
8092	NEW FLYER	817858	1988	XJU013234	E-484787	D35	\$750	POOR
8095	NEW FLYER	896558	1988	5JU013237	E-484784	D35	\$750	POOR
M	liscellaneous Pa	rts				-	\$100	
								-

5-8.al

SANTA CRUZ METROPOLITAN TRANSIT DISTRICT

DATE: November 21, 2008

TO: Board of Directors

FROM: Angela Aitken, Finance Manager Ciro Aguirre, Manager of Operations

SUBJECT: CONSIDERATION OF CONTRACT EXTENSION WITH PAT PIRAS CONSULTING FOR REVIEW OF THE ADA PARATRANSIT ELIGIBILITY PROCESS

I. RECOMMENDED ACTION

It is recommended that the Board of Directors authorize the General Manager to execute an amendment to the contract with Pat Piras Consulting to extend the contract for review of the ADA Paratransit eligibility process through February 28, 2009.

II. SUMMARY OF ISSUES

- METRO entered into a contract with Pat Piras Consulting for review of the ADA paratransit eligibility process on May 5, 2008.
- This contract will expire on November 30, 2008.
- METRO is planning to purchase the Trapeze CERT module and contractor has offered to provide new template forms necessary for the eligibility process.
- Staff recommends that the Board of Directors authorize the General Manager to execute an amendment to the contract with Pat Piras Consulting for review of ADA paratransit eligibility process to extend the term of the contract to March 31, 2009. This will be a time extension only and there will be no additional contract compensation.

III. DISCUSSION

METRO entered into a contract with Pat Piras Consulting for review of the ADA paratransit eligibility process on May 5, 2008. Contract was to expire on November 30, 2008. METRO is planning to purchase the Trapeze CERT module which is used in the eligibility certification process. The contractor has recommended extending the contract term in order to provide new template forms necessary for the eligibility process and to provide assistance in the implementation process.

Staff recommends that the Board of Directors authorize the General Manager to execute an amendment to the contract with Pat Piras Consulting for review of the ADA paratransit

5-9.1

Board of Directors Board Meeting of November 21, 2008 Page 2

eligibility process to extend the term of the contract to March 31, 2009. This will be a time extension only and there will be no additional contract compensation.

IV. FINANCIAL CONSIDERATIONS

No financial implications from this action.

V. ATTACHMENTS

Attachment A: Contract Amendment

5-9.a

Attachment A

1

5-9.al

SANTA CRUZ METROPOLITAN TRANSIT DISTRICT SECOND AMENDMENT TO CONTRACT NO. 08-22 FOR REVIEW OF ADA PARATRANSIT ELIGIBILITY PROCESS

This Second Amendment to Contract No. 08-22 for review of ADA paratransit eligibility process is made effective December 1, 2008 between the Santa Cruz Metropolitan Transit District, a political subdivision of the State of California ("METRO") and Pat Piras Consulting ("Contractor").

- I. RECITALS
- 1.1 METRO and Contractor entered into a Contract for Review of ADA paratransit eligibility process ("Contract") on May 5, 2008.
- 1.2 On July 25, 2008, METRO extended the contract term to November 30, 2008.
- 1.3 The Contract allows for the extension upon mutual written consent.

Therefore, METRO and Contractor amend the Contract as follows:

- II. TERM
- 2.1 Article 4.01 is amended to include the following language:

This Contract shall continue through March 31, 2009. This Contract may be mutually extended by agreement of both parties.

- III. REMAINING TERMS AND CONDITIONS
- 3.1 All other provisions of the Contract that are not affected by this amendment shall remain unchanged and in full force and effect.
- IV. AUTHORITY
- 4.1 Each party has full power to enter into and perform this Second Amendment to the Contract and the person signing this Second Amendment on behalf of each has been properly authorized and empowered to enter into it. Each party further acknowledges that it has read this Second Amendment to the Contract, understands it, and agrees to be bound by it.

SIGNATURES ON NEXT PAGE

Signed on _____

METRO SANTA CRUZ METROPOLITAN TRANSIT DISTRICT

Leslie R. White General Manager

CONTRACTOR PAT PIRAS CONSULTING

By _____ Patrisha Piras Principal/Director

Approved as to Form:

Margaret R. Gallagher District Counsel



SANTA CRUZ METROPOLITAN TRANSIT DISTRICT

DATE: November 21, 2008

TO: Board of Directors

FROM: Robyn Slater, Human Resources Manager

SUBJECT: PRESENTATION OF EMPLOYEE LONGEVITY AWARDS

I. RECOMMENDED ACTION

Staff recommends that the Board of Directors recognize the anniversaries of those District employees named on the attached list and that the Board Chair present them with awards.

II. SUMMARY OF ISSUES

• None.

III. DISCUSSION

Many employees have provided dedicated and valuable years to the Santa Cruz Metropolitan Transit District. In order to recognize these employees, anniversary awards are presented at fiveyear increments beginning with the tenth year. In an effort to accommodate those employees that are to be recognized, they will be invited to attend the Board meetings to receive their awards.

IV. FINANCIAL CONSIDERATIONS

None.

V. ATTACHMENTS

Attachment A: Employee Recognition List

Attachment: A

SANTA CRUZ METROPOLITAN TRANSIT DISTRICT

EMPLOYEE RECOGNITION

TEN YEARS

None

FIFTEEN YEARS

None

TWENTY YEARS

Roberto Ojeda, Fleet Maintenance Mechanic II

TWENTY-FIVE YEARS

None

THIRTY YEARS

None

6.al

SANTA CRUZ METROPOLITAN TRANSIT DISTRICT

STAFF REPORT

DATE: November 21, 2008

TO: Board of Directors

FROM: Margaret Gallagher, District Counsel

SUBJECT: PUBLIC HEARING TO DISCUSS PROPOSED CHANGES TO SANTA CRUZ METRO'S CONFLICT OF INTEREST CODE AND ANY PUBLIC COMMENTS SUBMITTED TO DATE

I. RECOMMENDED ACTION

Discuss proposed amendments to METRO's Conflict of Interest Code, and any public comments submitted to date. The 45-day comment period began October 28, 2008 and will conclude December 11, 2008.

II. SUMMARY OF ISSUES

- Every agency, including all local government agencies and special districts are required by Government Code §87300 to adopt and promulgate a Conflict of Interest Code
- The Conflict of Interest Code must be reviewed every two years and amended when circumstances change, such as when new positions are created or duties of existing positions change.
- In December, 2006 the Board decided that METRO's Conflict of Interest Code be consolidated into one document and that it be updated and amended to include all appropriate designated positions.
- At this time, an Amendment is required as there are new positions, or titles to positions have changed. Additionally, consultants reed to be designated, in order to ensure compliance.
- On September 26, 2008, the Board issued a Notice of Intention to Amend Santa Cruz METRO's Conflict of Interest Code, approved the 2008 Local Agency Biennial Notice and issued a 45-day comment period to begin October 28, 2008 and conclude on December 11, 2008.

III. DISCUSSION

The Political Reform Act (the PRA) controls conflicts of interests of public officials through disclosure of financial interests and prohibitions on participation in the making of decisions in which the official knows or has reasons to know he or she has a financial interest. The PRA's standards are found in California Government Code Sections 81000 et seq. The Fair Political Practices Commission (FPPC) has also adopted regulations implementing the PRA, see Title 2 of the California Code of Regulations Section 18109 et. seq., and issues formal opinions and advice

Board of Directors Board Meeting of November 21, 2008 Page 2

letters on the application of the PRA to particular situations. The FPPC maintains a website at www.fppc.ca.gov which contains the PRA regulations, opinions and advice letter summaries.

In accordance with the PRA, all government agencies must adopt and promulgate a Conflict of Interest Code. This code must be reviewed every two years and amended when circumstances change, such as when new positions are created or duties of existing positions change. The code must be consistent with the minimum requirements of the PRA. Such Conflict of Interest Code has the force of law and any violation of the Conflict of Interest Code by a designated employee is deemed a violation of Government Code §87300, et seq.

Designated officials, employees, members and consultants are required to file Statements of Economic Interests (Form 700) with the METRO. A Statement of Economic Interest must be filed upon assuming office, or a designated position, annually while holding office or a designated position, and upon leaving office or a designated position. The statement, must disclose the interests of the filer and of his or her immediate family, which includes the filer's spouse and dependent children. The Statements, depending on the designated disclosure category, must disclose specified types of investments, interests in real property and businesses, income, gifts and loans. Moreover, these statements must include the acquisition and disposition dates of investments in real property covered by the period of the statement.

The California Attorney General, the FPPC and local district attorneys are empowered to enforce the Political Reform Act through criminal sanctions, civil liability and civil penalties. Although the penalties for violations of various provisions of the PRA vary, civil penalties are generally based upon the amount of money or value of a gift or contribution not reported. Penalties can be as high as \$10,000 or three times the amount not reported, whichever is greater. Because good faith is relevant in determining criminal and civil liability, it is particularly important that affected individuals seek advice from the District's Counsel and/or the FPPC whenever a potential issue arises. However, only a formal written advice letter from the FPPC will confer immunity from liability under the PRA.

In December of 2006, METRO's Conflict of Interest Code was consolidated its policy from various formats and codes into one Conflict of Interest Code, ensuring that all California state law requirements are met with regard to designated positions and disclosure categories.

The Political Reform Act requires every local government agency to review its conflict ofinterest code biennially. Not later than October 1 of each even-numbered year, each agency must submit to the County Board of Supervisors a notice indicating whether or not an amendment is necessary.

At this time, an Amendment is necessary to METRO's Conflict of Interest Code, as there are new positions, including consultants that must be designated, as well as revisions of certain titles of existing positions. The required amendments are self-explanatory and are shown in Attachment A via bolding and cross-outs.

7.2

Board of Directors Board Meeting of November 21, 2008 Page 3

The 45-day comment period ends on December 11, 2008. The purpose of this public hearing is to discuss the proposed amendments to the Code and consider any public comments submitted to date.

IV. FINANCIAL CONSIDERATIONS

None

V. ATTACHMENTS

- Attachment A: Current Regulation—METRO's Conflict of Interest Code (showing language to be added and deleted)
- Attachment B: 2008 Local Agency Biennial Notice
- Attachment C: Notice of Intention to Modify Santa Cruz METRO's Conflict of Interest Code

SANTA CRUZ METROPOLITAN TRANSIT DISTRICT

Attachment A

Regulation Number:	AR-1025	11 11 19 19 19 19 19 19 19 19 19 19 19 1
Computer Title:	conflict.int	
Effective Date:	December 15, 2006	
Pages:	4	
TITLE:	CONFLICT OF INTEREST CODE FOR DESIG OFFICIALS, EMPLOYEES, MEMBERS AND	
Procedure History		
NEW POLICY	SUMMARY OF POLICY	APPROVED
12-15-06	Consolidation of Policies and requirements into regulation format and specific use of required language, including designated positions including Senior Account Technician, and disclosure categories.	M.R.
11-21-08	Amending list of designated positions in	

Appendix A

I. POLICY

- 1.01 The Political Reform Act, Government Code Section 81000, <u>et seq</u>., requires state and local government agencies to adopt and promulgate Conflict of Interest Codes. The Fair Political Practices Commission (FPPC) has adopted a regulation, Article 2 of the California Code of Regulations Section 18730, which contains the terms of a standard conflict of interest code. The terms of Article 2 of the California Code of Regulations Section 18730 and any amendments to it duly adopted by the Fair Political Practices Commission (FPPC) are hereby incorporated by reference and, all officials, employees, members and consultants designated herein and disclosure categories set forth herein, constitute the Conflict of Interest Code of the Santa Cruz Metropolitan Transit District (METRO).
- 1.02 Designated Officials, Employees, Members and Consultants shall file Statements of Economic Interests (Form 700) with the METRO at its Administrative Offices located at 370 Encinal Street, Suite 100, Santa Cruz, California 95060 on forms prescribed by the FPPC and supplied by the METRO at the times specified in Title 20f the California Code of Regulations, Section 18730. Such forms can be obtained from METRO's Administrative Services Coordinator.
- 1.03 METRO will retain the completed Form 700s prepared by all designated officials, employees, members and consultants. METRO will make the For 700s available for public inspection and reproduction upon request.

f:\legal\board\regulations\conflict of interest code\regulation.11-21-08 attch.docf.\legal\board\regulations\conflict of interest code\regulation.docReviscd:

Policy and Regulation Page 2 of 5

1.04 Designated Officials, Employees, Members and Consultants violating any provision of this regulation are subject to the administrative, criminal and civil sanctions provided in the Political Reform Act, Government Code Sections 81000-91014. Additionally, any violation may subject a METRO employee to disciplinary action up to and including employment termination.

II. DESIGNATED POSITIONS

- 2.01 The persons holding positions listed in Appendix A are designated Officials, Employees, Members or Consultants for purposes of METRO's Conflict of Interest Code. It has been determined that these persons through their METRO employment position or their status as a METRO Official, Member or Consultant make or participate in the making of governmental decisions which may foreseeably have a material effect on economic or financial interests of their own or others.
- 2.02 METRO Officials, Employees and Members listed in Appendix A shall complete their Form 700s pursuant to the Disclosure Category set forth in Appendix A.
- 2.03 Consultants listed in Appendix A shall disclose pursuant to the broadest disclosure category (Category 1) unless METRO's General Manager determines in writing that a particular Consultant, although holding a "designated position," is hired to perform a range of duties that is limited in scope and thus is not required to comply fully with the disclosure requirements described in this section. Such determination shall include a description of the consultant's duties and, based upon that description, a statement of the extent of disclosure requirements. The General Manager's determination is a public record and shall be retained for public inspection in the same manner and location as this Conflict of Interest Code.
- 2.04 An individual holding one of the positions listed in Appendix A may contact the Fair Political Practices Commission for assistance or written advice regarding their filing obligations if he/she believes that their position has been categorized incorrectly. The Fair Political Practices Commission makes the final determination whether a position is covered by Government Code Section 87200 and as a result the individual holding such position is required to complete a Statement of Economic Interest (Form 700).

III. DISCLOSURE CATEGORIES (Form 700):

3.01 **Disclosure Categories are the following:**

Full Disclosure-Category 1:

All interests in real property located within the jurisdiction, as well as investments, business positions and sources of income, including gifts, loans and travel payments.

Full Disclosure (excluding interest in real property)-Category 2:

All investments, business positions in business entities, and sources of income, including gifts, loans and travel payments.

f:/legal/board/vegulations/conflict of interest code/vegulation.11-21-08 attch.docf/Vegal/board/vegulations/conflict of interest code/vegulation.doc

I

Interests in Real Property-Category 3

All interests in real property located in the jurisdiction.

General Contracting Categories-Category 4

- a) All investments, business positions and income, including gifts, loans and travel payments, from sources that provide leased facilities, goods, equipment, vehicles, machinery or services, including training or consulting services, of the type utilized by the METRO.
- b) All investments, business positions and income, including gifts, loans and travel payments, from sources that provide leased facilities, goods, equipment, vehicles, machinery or services, including training or consulting services, of the type utilized by the employee's department or area of authority.

Grant/Service Providers/Agencies that Oversee Programs-Category 5

- a) A designated employee in this category must report all investments, business positions and income, including gifts, loans and travel payments, or income from a nonprofit organization, if the source is of the type to receive grants or other monies from or through the METRO.
- b) All investments, business positions and income, including gifts, loans and travel payments, or income from a nonprofit organization, if the source is of the type to offer or provide consulting, rehabilitative or educational services concerning the prevention, treatment or rehabilitation of persons suffering from (alcohol related problems/drug abuse).

IV. DISQUALIFICATION

- 4.01 No designated individual shall make, participate in making, or in any way attempt to use his or her official position to influence the making of any governmental decision which he or she knows or has reason to know will have a reasonably foreseeable material financial effect, distinguishable form its effect on the public generally, on the official or a member of his or her immediate family in violation of 2 Cal. Code of Regs. Section 18730.
- 4.02 No designated employee shall be prevented from making or participating in making of any decision to the extent his or her participation is legally required for the decision to be made. The fact that the vote of a designated employee who is on a voting body is needed to break a tie does not make his or her participation legally required for purposes of this section.

7.a3

Appendix A

Position	Assigned Disclosure Category		
METRO Directors	Category 1		
General Manager	Category 1		
District Counsel	Category 1		
Assistant General Manager	Category 1		
Maintenance Manager	Category 1		
Finance Manager	Category 1		
Assistant Finance Manager	Category 1		
Project Manager	Category 1		
Purchasing Agent	Category 4a		
Senior Account Technician	Category 4a		
(Purchasing Department Only)			
Harris & Associates, Inc., Consultants	Category 1		
Tom Dean, ConsultantDesignated Consultants	Category 1		
Who meet the Requirements Herein			
Human Resources Manager	Category 4b		
Assistant Human Resources Manager	Category 4b		
Information Technology Manager	Category 4b		
Senior Database Administrator	Category 4b		
Paratransit AdministratorSuperintendent	Category 4b		
Assistant Paratransit Superintendent	Category 4b		

f:\legal\board\vegulations\conflict of interest code\regulation.11-21-08 attch.doef:\legal\board\vegulations\conflict-of interest-code\regulation.doe

I

7.a4

Policy and Regulation Page 5 of 5

Operations Manager	Category 4b
Base-Fixed Route Superintendent	Category 4b
Facilities Maintenance Supervisor	Category 4b

I



2008 Local Agency Biennial Notice

Name of Agency: _	Santa Cruz Metropolitan Transit District				
Mailing Address:	370 Encinal Street, Suite 100, Santa Cruz, CA 95060				
Contact Person:	Margaret Gallagher Office Phone No. (831) 426-6080				
E-mail:mgalla	agher@scmtd.com Fax No: (831) 469-3658				

This agency has reviewed its conflict-of-interest code and has determined that:

An amendment is required. The following amendments are necessary: (Check all that apply.)

- Include new positions (including consultants) that must be designated.
- O Delete positions that manage public investments from the list of designated positions.
- :O. Revise disclosure categories.
- X Revise the titles of existing positions.
- O Delete titles of positions that have been abolished.

 \square Code is currently under review by the code reviewing body.

No amendment is required.

The agency's code accurately designates all positions that make or participate in the making of governmental decisions; the disclosure categories assigned to those positions accurately require the disclosure of all investments, business positions, interests in real property, and sources of income that may foreseeably be affected materially by the decisions made by those holding the designated positions; and the code includes all other provisions required by Government Code Section 87302.

Signature of Chief Executive Officer

9-29-08

Da

Complete this notice regardless of how recently your code was approved or amended. Please return this notice no later than October 1, 2008 to:

> Crystal Bertheau Santa Cruz County Clerk/Elections Department 701 Ocean St., Room 210 Santa Cruz, CA 95066

PLEASE DO NOT RETURN THIS FORM TO THE FPPC

Fair Political Practices Commission 428 J Street, Suite 620, Sacramento, CA 95833 For Technical Assistance: (866) ASK-FPPC

Attachment C

Santa Cruz Metropolitan Transit District NOTICE OF INTENTION TO ADOPT OR AMEND A CONFLICT-OF-INTEREST CODE

NOTICE IS HEREBY GIVEN that the Santa Cruz Metropolitan Transit District (METRO) intends to adopt or amend a conflict-of-interest code pursuant to Government Code Section 87300 and 87306. Pursuant to Government Code Section 87302, the code will designate employees who must disclose certain investments, income, interests in real property and business positions, and who must disqualify themselves from making or participating in the making of governmental decisions affecting those interests.

A written comment period has been established commencing on October 28, 2008 and terminating on December 11, 2008. Any interested person may present written comments concerning the proposed code no later than December 11, 2008 to METRO, 370 Encinal Street, Suite 100, Santa Cruz, CA 95060. A public hearing on this matter will be held on November 21, 2008. METRO's Board of Directors will review all public comments and consider whether to implement the amendments on December 12, 2008. METRO has prepared a written explanation of the reasons for the designations and the disclosure responsibilities and has available all of the information upon which its proposal is based.

METRO is amending its Conflict of Interest Code as there are new positions, including consultants that must be designated, as well as revisions to certain job titles of existing positions as follows:

- The title of the existing Senior Accounting Technician is not being changed, however, because there are currently two Senior Accounting Technician positions, one in the Finance Department and one in the Purchasing Department, only the Senior Accounting Technician position in the Purchasing Department is designated as this position involves purchases of items by METRO.
- 2. Harris and Associates, Inc., Consultants are being deleted from the list of positions.

- Tom Dean, Consultant, is being deleted from the list but "Designated Consultants who meet the requirements herein" is being added to the list to ensure that all designated consultants are included.
- 4. The title of "Paratransit Administrator" was re-titled "Paratransit Superintendent," so the list was modified to reflect the new title.
- 5. The title of "Paratransit Superintendent" was re-titled "Assistant Paratransit Superintendent," so the list was modified to reflect the new title.
- 6. The title of "Base Superintendent" was re-titled "Fixed Route Superintendent," so the list was modified to reflect the new title.
- 7. The Facilities Maintenance Supervisor is being added to the list of positions that are designated in category 4b.

Copies of the proposed code and all of the information upon which it is based may be obtained from METRO, 370 Encinal Street, Suite 100, Santa Cruz, CA 95060. Any inquiries concerning the proposed code should be directed to Margaret Gallagher, at 831-426-6080, ext. 121.

SANTA CRUZ METROPOLITAN TRANSIT DISTRICT

DATE: October 24th, 2008

TO: Board of Directors

FROM: April Warnock, Paratransit Superintendent

SUBJECT: METRO PARACRUZ OPERATIONS STATUS REPORT

I. RECOMMENDED ACTION

This report is for information only - no action requested

II. SUMMARY OF ISSUES

- METRO ParaCruz is the federally mandated ADA complementary paratransit program of the Transit District, providing shared ride, door-to-door demand-response transportation to customers certified as having disabilities that prevent them from independently using the fixed route bus.
- METRO assumed direct operation of paratransit services November 1, 2004.
- At the September 26, 2008 METRO Board of Directors meeting, Staff was requested to provide additional information on the ParaCruz five-minute wait procedure.
- Operating Statistics and customer feedback information reported are for the month of July 2008.
- ParaCruz Performance Goals are reflected in the Comparative Statistics Table in order to better compare actual performance.
- A breakdown of pick-up times beyond the ready window is included.

III. DISCUSSION

METRO ParaCruz is the federally mandated ADA complementary paratransit program of the Transit District, providing shared ride, door-to-door demand-response transportation to customers certified as having disabilities that prevent them from independently using the fixed route bus.

METRO began direct operation of ADA paratransit service (METRO ParaCruz) beginning November 1, 2004. This service had been delivered under contract since 1992.

In the ParaCruz Customer Guide, the five-minute wait is defined as:

Board of Directors Board Meeting October 24th, 2008 Page 2

"A period of five minutes, beginning when the driver arrives at the specified pick up location, during which the driver will wait for the customer before departing. The vehicle may arrive at any time during the Ready Window for a particular trip; the driver will wait for the customer for up to five minutes after that time before leaving to pick up the next customer. The customer will be charged with a "no show" if the customer is not at the vehicle and ready to board by the end of the driver wait time."

The five-minute wait was incorporated into the ParaCruz Operating procedures in order to maximize service delivery, maintain on-time performance, and reduce cost. Operationally, the five-minute wait is started once contact with the customer or a representative, if possible, is established.

Currently, with the customer's first ride of the day from origin, if contact is made and the customer is not ready to board, the operator initiates the five-minute wait. If at the end of the five minutes the customer has not presented his or herself, the driver will notify dispatch of customer's status then will leave and proceed to next ride on their manifest, after the dispatcher has acknowledged the driver's call.

When contact is established for a pick-up from a customer's destination (not the first ride of the day) and the customer is not ready to go, the driver notifies dispatch. Dispatch attempts to call the customer to determine how much more time the customer will need at that location. Dependent on how busy the daily operation is and the location of the ride, the dispatcher may reschedule the customer's ride to a time when the customer believes he or she will be ready, or may have the driver stand by near the location for the customer to finish.

When the driver arrives and cannot establish contact with the customer or a representative, the driver radios dispatch, and dispatch will attempt to make contact with the customer or a representative by telephone. If dispatch is successful in making contact, they in turn contact the driver and instruct them to start the five-minute wait at that time.

When the driver arrives and notifies the customer or a representative of their arrival, the driver radios dispatch, and the five-minute wait is started. The driver calls in at the end of the five-minute wait if the customer is not ready to go, and dispatch will instruct the driver to leave and continue with the next ride on their manifest.

When the driver arrives and cannot establish contact with the customer or a representative, the driver radios dispatch, and dispatch will attempt to make contact with the customer or a representative by telephone. If dispatch is successful in making contact, they in turn contact the driver and instruct them to start the five-minute wait at that time.

In the referenced instances above, the "five-minute" wait exceeds an actual period of five-minute time by several minutes.

Board of Directors Board Meeting October 24th, 2008 Page 3

ParaCruz will reschedule a return pick-up twice, but no more than that, since rescheduled rides are predicated on the customer contacting the office with the needed pick-up time. At the time a customer contacts ParaCruz after missing the first rescheduled ride, they are informed that the second rescheduled ride will be the last ride sent to them by ParaCruz. If they are not ready to go, the customer is advised that they will need to find their own way home. Taxi referrals are provided

There has been discussion regarding ParaCruz on-time performance. It was noted that most statistical data continues to show improvement, the reported percentage of pick ups performed within the "ready window" has remained relatively consistent, hovering at roughly 90%. Staff was requested to provide a break down reflecting pick-ups beyond the "ready window".

The table below displays the percentage of pick-ups within the "ready window" and a breakdown in 5-minute increments for pick-ups beyond the "ready window".

	July 2007	July 2008
Total pick ups	6826	7849
Percent in "ready window"	93.96%	93.22%
1 to 5 minutes late	2.46%	.94%
6 to 10 minutes late	1.35%	.51%
11 to 15 minutes late	1.03%	.33%
16 to 20 minutes late	.51%	.13%
21 to 25 minutes late	.35%	.17%
26 to 30 minutes late	.13%	.06%
31 to 35 minutes late	.09%	.03%
36 to 40 minutes late	.10%	.03%
41 or more minutes late		
(excessively late/missed trips)	.07%	.05%
Total beyond "ready window"	6.04%	6.78%

During the month of July 2008, ParaCruz received eight (8) Service complaints. Two (2) valid service complaints were related to late pick-ups. Three (3) complaints were not valid. Three (3) complaints were un-verifiable.

As a way to monitor performance for selected items, two new columns have been added to the Comparative Operating Statistics Table. They are titled, respectively, 'Performance ' and 'Performance Goals'. These new columns identify what the average is for the unpredictable factors, and performance goals that we have established for reported items where performance is a critical indicator to ParaCruz' efficiency.

	Lub. 07	T. I. (0.9	Fiscal 07-08	Fiscal 08-09	Performance	Performance Goals
Deguasted	July 07	July 08		/	Averages 7814	Goals
Requested	7163	8312	7163	8312	7814	
Performed	6826	7849	6826	7849		
Cancels	15.61%	16.55%	15.61%	16.55%	17.31%	
No Shows	2.22%	3.46%	2.22%	3.46%	2.50%	Less than 3%
Total miles	45120	51320	45120	51320	47,164	
Av trip miles	5.20	4.89	5.20	4.89	5.03	
Within ready window	93.96%	93.22%	93.96%	93.22%	94.20%	92.00% or better
Excessively late/missed	-	,	_			
trips	5	4	5	4	3	Zero (0)
Call center volume	5868	Not Avail	5868	Not Avail	6112	
Call average seconds to answer	30	28	30	29	29 seconds	Less than 2 minutes
Hold times less than 2 minutes	95%	Not Avail	95%	Not Avail	96.1%	Greater than 90%
Distinct riders	746	829	746	829	773	
Most frequent rider	46 rides	87 rides	46 rides	87 rides	52 rides	
Shared rides	63.4%	64.9%	63.4%	64.9%	60%	Greater than 50%
Passengers per rev hour	2.32	2.09	2.32	2.09	2.31	Greater than 1.6 passengers/hour
Rides by supplemental providers	22.78%	4.17%	22.78%	4.17%	12.53%	No more than 25%
Vendor cost per ride	\$23.22	\$19.84	\$23.22	\$19.84	\$21.99	
ParaCruz driver cost per ride						
(estimated)	\$24.17	\$20.97	\$24.17	\$20.97	\$24.54	
Rides < 10 miles	83.16%	70.06%	83.16%	70.06%	75.42%	
Rides > 10	16.84%	29.94%	16.84%	29.94%	24.58%	

Comparative Operating Statistics This Fiscal Year, Last Fiscal Year through July.

Board of Directors Board Meeting October 24th, 2008 Page 5

IV. FINANCIAL CONSIDERATIONS

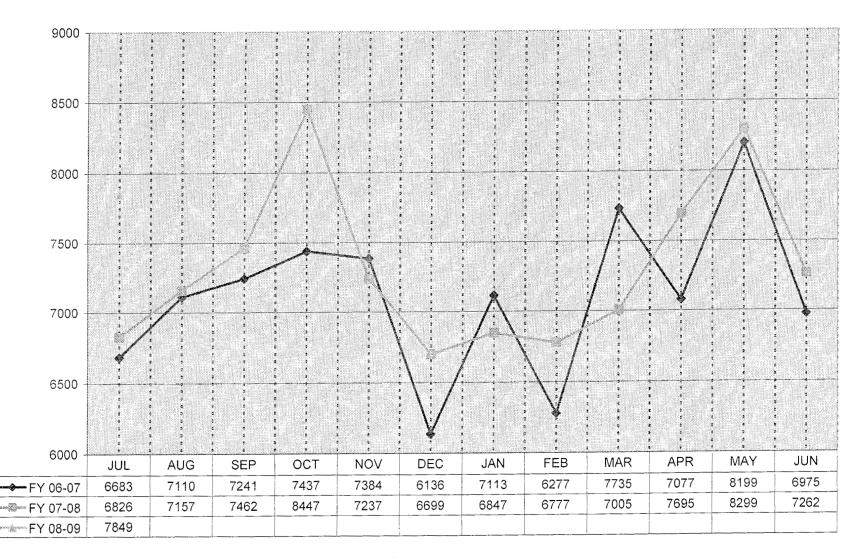
NONE

V. ATTACHMENTS

Attachment A:	Number of Rides Comparison Chart
Attachment B:	Shared vs. Total Rides Chart
Attachment C:	Mileage Comparison Chart
Attachment D:	Year To Date Mileage Chart
Attachment E:	Daily Drivers vs. Subcontractor Chart

'

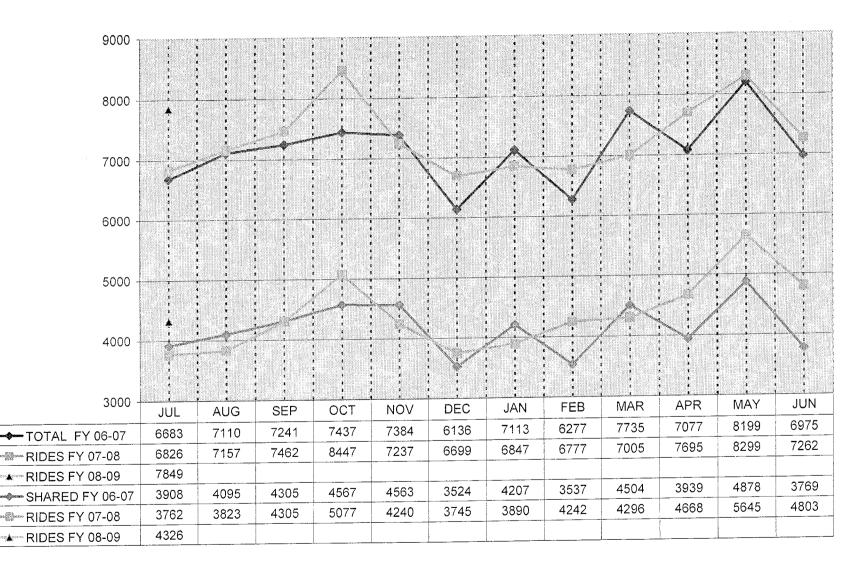
NUMBER OF RIDES COMPARISON



8.al

Attachment A

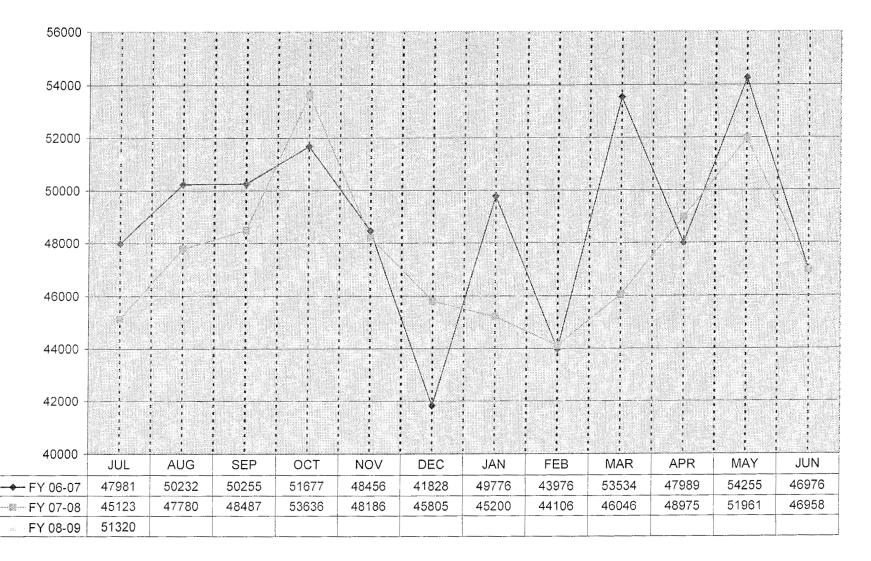
SHARED vs. TOTAL RIDES



8.61

Attachment B

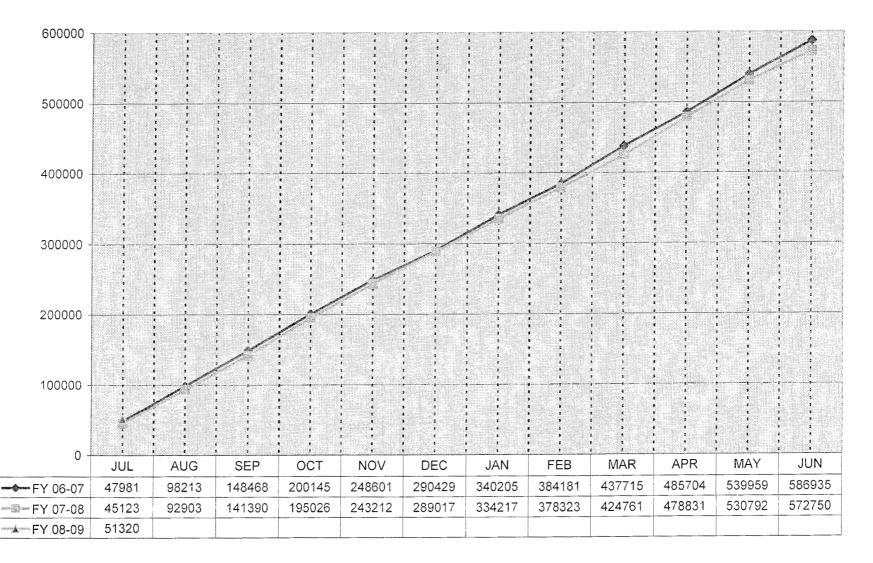
MILEAGE COMPARISON



ي د د

Attachment C

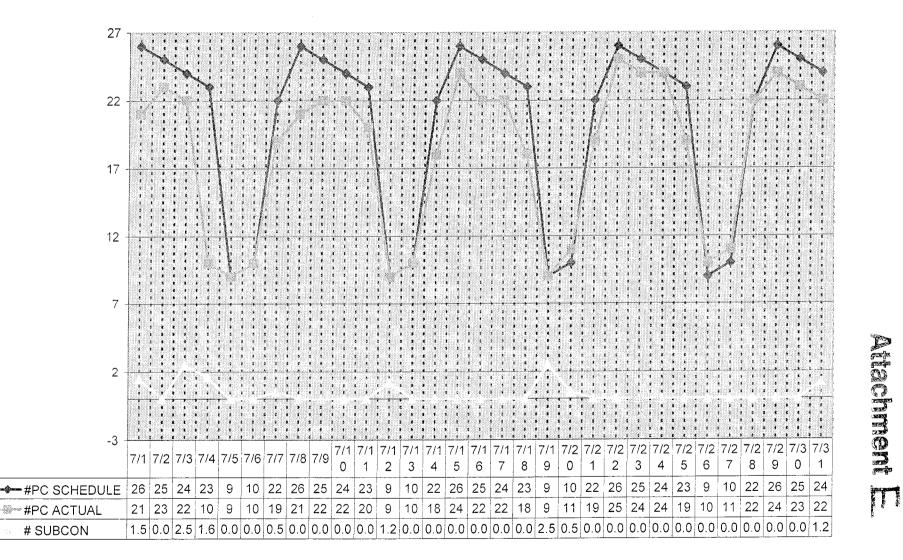
YEAR TO DATE MILEAGE



8.d1

Attachment D

DAILY DRIVERS vs. SUBCONS



0. el

SANTA CRUZ METROPOLITAN TRANSIT DISTRICT

DATE: November 21, 2008

TO: Board of Directors

- FROM: Leslie R. White, General Manager
- SUBJECT: CONSIDERATION OF MODIFICATIONS IN METRO ORGANIZATIONAL STRUCTURE AND STAFF REPORTING TO ASSIGN THE REVENUE COLLECTIONS SUPERVISOR TO THE DEPARTMENT THAT IS RESPONSIBLE FOR THE CASH COLLECTIONS FUNCTION

I. RECOMMENDED ACTION

That the Board of Directors approve modifications to the organizational structure to transfer the supervision of the Revenue Collections Supervisor from the Operations Department to the Finance Department.

II. SUMMARY OF ISSUES

- Prior to the initiation of the MetroBase Construction Project the physical location of the fare box collections function was located at the Operations building on River Street. That function recently moved to the new Fueling Facility, also located on River Street.
- The collection of fare box revenue and the position(s) associated with the cash collection has been assigned to the Operations Manager and included in the Operations department in the past. The decision to place this function in the Operations department was based on the physical location of the fare box revenue activity.
- The Finance Department is responsible for all funding sources for METRO, including the fare box revenue. Since the Revenue Collections Supervisor must adhere to procedures as directed by the Finance Manager to insure compliance with recognized accounting practices, it is recommended that the reporting structure be reassigned to reflect the function of the area rather than the location.
- I am recommending that the Revenue Collections Supervisor be assigned to report to the Finance Manager and included in the Finance Department effective with the pay period beginning November 27, 2008.

III. DISCUSSION

Prior to the initiation of the MetroBase Construction Project the physical location of the fare box collections function was located at the Operations building on River Street. That function

Board of Directors Board Meeting of November 21, 2008 Page 2

recently moved to the new Fueling Facility; also located on River Street. As part of the transition from its original location in the Operations department building to the new facility on River Street, the functions performed by the Revenue Collections Supervisor and the contracted employees were reviewed by the Finance Manager. As part of the transition the procedures used in handling cash were reviewed and the Finance Manager was instrumental in making changes to the procedures that improved the timeliness of reports and financial accountability.

All financial activities are the responsibility of the Finance Manager. In reviewing the reporting assignment of the Revenue Collections Supervisor, I determined that continuing to include the cash handling function in the Operations Department would be inconsistent with sound accounting practices. Therefore, I am recommending that the staffing and cash collections function be reassigned to the Finance Department in order to manage and supervise this function on sound financial management principles rather than physical proximity.

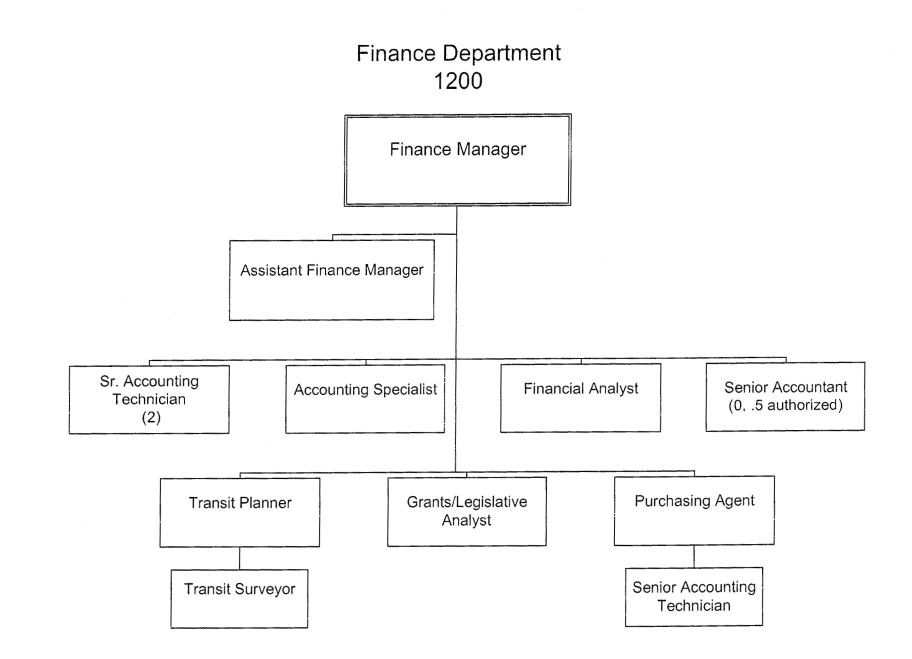
I am recommending that the Revenue Collections Supervisor be assigned to report to the Finance Manager and included in the Finance Department effective with the pay period beginning November 27, 2008.

IV. FINANCIAL CONSIDERATIONS

There is no financial impact.

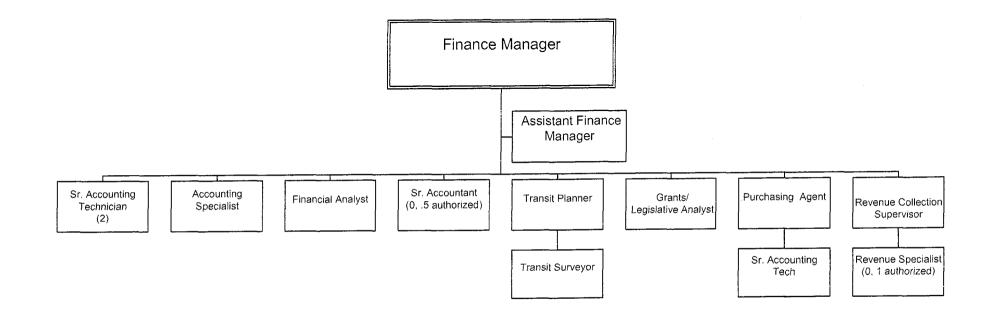
V. ATTACHMENTS

Attachment A:	Existing Finance Department Chart
Attachment B:	Proposed Finance Department Chart



9.a

Finance Department 1200



Ч.Ы

See budget for details

SANTA CRUZ METROPOLITAN TRANSIT DISTRICT

- DATE: November 21, 2008
- **TO:** Board of Directors
- **FROM:** Pat Aviles, Assistant Human Resources Manager

SUBJECT: CONSIDERATION OF APPROVAL OF CLASS SPECIFICATION AND WAGE RANGE CHANGES FOR THE SAFETY AND TRAINING COORDINATOR POSITION

I. RECOMMENDED ACTION

Staff recommends the Board of Directors approve the revised class specification (job description) and wage range for the Safety and Training Coordinator position.

II. SUMMARY OF ISSUES

- The class specification has not been updated since September 1991.
- Over the past seventeen years the responsibilities of the position have changed significantly.
- The class specification also needed to be updated to reflect modern training methods and to incorporate changes to the position as a result of the addition of the Paracruz department and recently introduced technology.
- A change in the wage range is being recommended based on a wage survey of local governmental bodies and other Transit organization. The suggested change will also reestablish the wage differential between the Safety and Training Coordinator class specification and the Transit Supervisor class specification.

III. DISCUSSION

Since the class specification was last revised changes have occurred within METRO and at the State and Federal level which have changed many of the duties of the Safety and Training Coordinator.

As a result of the addition of the Paracruz Division, Mr. Bauer is now responsible for the random review of Drivers' Licenses for both the Fixed Route and Paracruz Divisions.

The Safety and Training Coordinator has also become more involved in disciplinary hearings, and legal proceedings.

New responsibilities were added to the Safety and Training Coordinator position due to the introduction of call stop technology. The Safety and Training Coordinator is now required to train the auditors, monitor and document call stop compliance.

Board of Directors Board Meeting of November 21, 2008 Page 2

A wage survey was conducted. Eight of the thirteen organizations contacted had positions that were similar to the revised class specification. The suggested wage range change took into account the wage range of the eight organizations.

In 2007, as a result of a union initiated wage survey, the wage range of the Transit Supervisors class specification was adjusted. The Transit Supervisor and the Safety and Training Coordinator are part of the same

The revised class specifications and wage scale modifications were reviewed and approved by SEIU Local 521.

IV. FINANCIAL CONSIDERATIONS

Staff recommends a 7% increase to the current wage range. The reclassification was originally submitted in June 2007. Section 8.7.1 of the SEIU Local 521 Memorandum of Understanding requires that any wage changes would be effective "…not later than the first day of the first pay period of the following July 1 (December request) or January 1 (June request) of each year." Therefore any change to the wage scale would be effective on the pay period starting January 10, 2008.

The cost of this change for the 2008 fiscal year is expected to be approximately \$5,000 for regular wages.

V. ATTACHMENTS

Attachment A: Safety and Training Coordinator class specification

Attachment B: Revised wage scale

Attachment A

SANTA CRUZ METROPOLITAN TRANSIT DISTRICT

(METRO)

SAFETY & TRAINING COORDINATOR

DEFINITION

Under direction, plans, develops, updates, coordinates, and conducts bus operator training and retraining programs; may assist in other Operations department trainings; maintains, updates, and complies with state and federal mandated bus operator programs, and METRO policies and procedures; participates in the development and update of District accident investigation procedures and processes, and departmental safety procedures; performs other related duties as assigned.

EXAMPLES OF DUTIES

Develops and updates curriculum, lesson plans, training and reference materials for Bus Operators, Transit Supervisors and other METRO employees, as needed, in conformance with State and Federal guidelines and regulations, and with METRO policies and procedures; maintains all training records and documentation.

Coordinates, plans and conducts training, and retraining of Bus Operators; Trains and coordinates with Transit Supervisors who assist in training and retraining of Bus Operators.

Develops manual of training procedures, documentation, materials, and processes, and revises/updates as needed.

Observes driving skills and evaluates Trainee Operators; recommends corrective action; may perform retraining with fully qualified Bus Operators as directed or needed.

Assists Base Superintendent with administration of the DMV Employer Testing Program, maintenance of examiner credentials, and performs related duties as assigned; monitors DMV "pull program" and licensing requirements for Operations department, and other employees, who are required to maintain a Class B license; coordinates with Transit Supervisors who are certified to perform DMV exams; maintains related records; participates in CHP/DMV and other audits.

Participates in selection of new Bus Operators, evaluates new Operators during training, and provides recommendations regarding new Bus Operator retention based on training information.

Enforces METRO rules, policies, and procedures; applies provisions of Labor agreements within the scope of duties.

May represent METRO at disciplinary hearings, legal proceedings, and other meetings, as required.

10.al

Responsible for the development and implementation of ongoing line-instruction program, including training line instructors on monitoring, grading, reporting, and program compliance criteria.

Conducts VTT classes as required; and provides customized training as requested by Fixed Route Superintendent, and Operations Manager; Participates in development, revision and update of incident and accident investigation procedures, and safety procedures; reviews completed accident reports and identifies patterns; documents and reports on recommendations for improvements; maintains records of District accidents; prepares summary reports of accidents; and coordinates the accident review process.

May conduct surveys of other organizations to compile, and analyze data, prepare reports and perform calculations, as needed.

May evaluate efficiency and cost effectiveness of training and retraining program content, and methods of instruction; prepares documents and reports, and develops recommendations for improvements.

Provides information for the Operator Training Budget, as requested.

Communicates with Operations, and other departments and agencies.

Develops, maintains, and updates training material for Bus Operators to comply with "Talking Bus" requirements (Call stops and announcements); develops training and audit criteria; trains Call Stop auditors and serves as liaison with auditors; monitors and tracks Operator compliance; provides retraining and recommends corrective action including discipline.

Assists Base Superintendent with data collection and archiving of phone and radio recording system information, and other equipment, as needed.

Incorporates information into training curriculum on new equipment, and changes in existing equipment;

May serve as liaison with local emergency responders, such as police and fire, by providing information and orientation regarding METRO vehicle fleet, fuels utilized, emergency access, and other public safety related information.

May participate on committees and project teams, may make recommendations related to safety, training, licensing requirements, accident investigations, and other position related topics as assigned; serves as hazardous materials trainer for the Operations department.

May assist with development of departmental policies, procedures, programs, and budget on safety related issues.

EMPLOYMENT STANDARDS

Knowledge of:

Federal, state, and local laws and regulations regarding transit buses, Department of Motor Vehicle and Federal Highway Administration laws, Operator training and retraining.

Principles of supervision, training, and employee development.

Effective curriculum development, current teaching theory, methods, and practices.

Principles of organization and administration, fiscal and program management.

Office computers and software programs such as Word, Excel, PowerPoint, etc; knowledgeable about audio / visual equipment.

Manual and automated record-keeping systems.

METRO policies and procedures, labor contract language for METRO and other transit agencies, and defensive driving techniques.

Safety and health related regulations.

Ability to:

- Develop, organize, and coordinate an effective bus operator training program
- Formulate specific objectives against which to compare and evaluate training results
- Research, analyze, and evaluate new training methods and techniques
- Review and apply laws, regulations, and labor contract provisions
- Define problem areas and evaluate, recommend, and implement alternative solutions to complex issues and problems
- Instruct others in the safe operation of METRO vehicles, and adapt training procedures to the needs of the individual.
- Establish and maintain cooperative working relationships with the public, METRO employees, and others.
- Act as liaison with community groups, transit districts, and regulatory agencies.
- Communicate effectively in oral and written form.
- Develop and write plans, procedures, reports, forms, and tests.
- Conduct field investigations to identify patterns and problem areas, and make recommendations.



3

- Motivate, train, and evaluate staff, as directed
- Exercise tact and discretion in dealing with the public, and in handling confidential or sensitive information.
- Perform mathematical calculations including ratios and percentages.
- Maintains individual certification credential as DOT Instructor

Training and Experience

Any combination of training and experience equivalent to:

Bachelor's degree from an accredited college.

AND

Two years experience in development and presentation of driver safety and training programs, preferably with a public bus transportation system.

OR

Five years experience as a transit supervisor for a medium to large agency that provides public bus transportation, including responsibility for driver training and VTT training.

Additional experience may be substituted for the required education on a year-for-year basis.

Special Requirements

Possession of a valid class 'B' commercial driver's license with Passenger endorsement, and verification of Transit Training (VTT) at time of appointment; and an acceptable, safe driving record/history.

AND

Possession of a California State Bus Driver Training Instructor Certificate from the Department of Education.

OR

Possession of DOT Instructor Credential to conduct VTT classes.

10.a4 4

Attachment B

Suggested Wage Range for Safety and Training Coordinator

Step 1	Step 2	Step 3	Step 4	Step 5	Step 6
26.88	28.22	29.63	31.11	32.67	34.3

November 21, 2008

SANTA CRUZ METROPOLITAN TRANSIT DISTRICT

STAFF REPORT

- DATE: November 14, 2008
- **TO:** Board of Directors
- FROM: Margaret Gallagher, District Counsel
- SUBJECT: CONSIDERATION OF AUTHORIZING THE GENERAL MANAGER TO EXECUTE A TWO-YEAR IRREVOCABLE LICENSE AGREEMENT IN FAVOR OF SANTA CRUZ METRO WITH ROBERT MARIN AND CELESTE DE SCHULTHESS, TRUSTEES, FOR BUS STOP ACCESS ON THE FELTON FAIRE SHOPPING CENTER PROPERTY

ACTION REQUESTED ON NOVEMBER 14, 2008

I. RECOMMENDED ACTION

Review the Two-Year Irrevocable License Agreement in Favor of Santa Cruz METRO with Robert Marin and Celeste De Schulthess, Trustees, for Placement of a Bus Stop Shelter and Usage by METRO Passengers on the Felton Faire Shopping Center Property

II. SUMMARY OF ISSUES

- There is a need for Santa Cruz METRO to maintain bus stop passenger access to the Felton Faire Shopping Center and for the erection and maintenance of a bus shelter for the bus stop located on the property.
- In 2004, the bus shelter located at the bus stop in the shopping center was demolished when a transit bus operator accidentally hit the shelter while maneuvering the bus into the stop.
- METRO has attempted to work with Robert Marin, the owner of Felton Faire to erect another bus shelter at the stop for the use by METRO's passengers.
- METRO has drafted a License Agreement for Mr. Marin's review, in which his attorney made redlined suggested changes. The redlined version is attached for the Board's review.

III. DISCUSSION

METRO has an existing bus stop located at the Felton Faire Shopping Center on Graham Hill Road in Felton. In 2004, the bus shelter was demolished by a transit bus operator who accidentally hit the shelter while trying to maneuver into the bus stop. Since that time, no bus shelter exists at the stop. Based on current discussions and negotiations with Mr. Marin, a Board of Directors Board Meeting of November 14, 2008 Page 2

License Agreement has been drafted to provide the owner protections from any damages, for METRO's construction and maintenance of the bus shelter.

The payments and terms of payment will be reviewed in closed session by the Board of Directors and thereafter the matter will be discussed in open session.

IV. FINANCIAL CONSIDERATIONS

To be reviewed in Closed Session

V. ATTACHMENTS

Attachment A: None